Analytical methods for the detection of NGT products

All views and opinions expressed in this presentation are those of the authors, and do not necessarily reflect the official policy or position of BASF, or its affiliated companies.

Dr. Ray Shillito

- Senior Expert, BASF Corporation
- Chair ISO/TC34/SC16 Molecular Biomarkers
- Cereals and Grains Assoc. Board Member
- Co-Editor "Application of Sampling and Detection Methods in Agricultural Plant Biotechnology" (Elsevier, 2022)
- Participation in CCMAS
- Served on CLI Detection Methods Expert Committee
- Delegate to Biosafety Protocol meetings
- Certain photos by Unknown Authors are licensed under Creative Commons terms: <u>https://creativecommons.org/licenses/by/2.0/</u> and do not suggest that the author endorses this use or are the property of BASF or are public domain

BASF



Ray Shillito, Sherry Whitt, Frank Meulewaeter, Annelies Van Hoecke, David De Vleesschauwer, Katelijn D'Halluin

International Conference on GMO Analysis and New Genomic Techniques, Berlin March 2023


For Educational Use Only

Analytical methods for the detection of NGT products

Acknowledgements: Margit Ross (Corteva), Sonia Herrera (Syngenta), Ana Atannasova (BASF), Farhad Ghovani (Eurofins)

> **BASF** We create chemistry

2023 Berlin




https://doi.org/10.1007/s11627-021-10214-z

Detection of genome edits in plants—from editing to seed



Application of Sampling and Detection Methods in Agricultural Plant Biotechnology

Edited by Raymond Shillito and Guomin Shan





QR code for book

Published July 29, 2022

Includes a chapter on detection of genome edits.

https://www.elsevier.com/books/application-of-sampling-and-detection-methods-in-agricultural-plant-biotechnology/shillito/978-0-323-99293-0

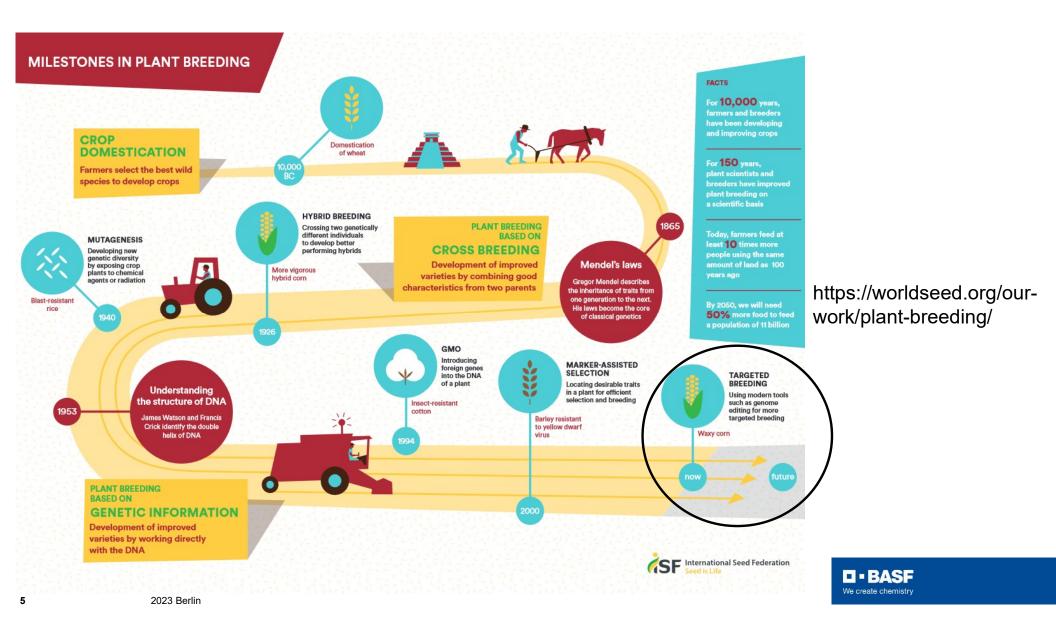


2023 Berlin

- Impact of genome editing
- Proposed detection methods
- Common questions



2023 Berlin



I asked ChatGPT: Can you provide me with a poem on New genomic techniques in crops?

In fields of green, a quiet revolution grows New genomic techniques in crops, nature's foes Fighting pests and drought, they strive To feed a world where hunger's alive

CRISPR snips and edits with ease Traits selected with genetic expertise Crops engineered to yield more And thrive where they hadn't before

Disease-resistant, climate-smart Genomic techniques do their part To help farmers feed the world with pride And put food on tables worldwide

A new era of farming has begun Thanks to genomics, we're getting things done In fields of green, a brighter future lies With new genomic techniques, the world thrives.

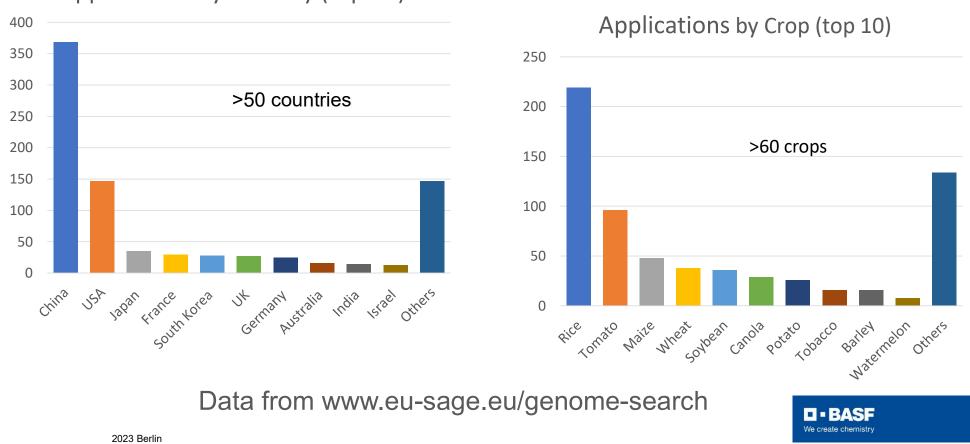
CHAT-GPT

https://www.linkedin.com/posts/**petrajorasch**-57120a56_i-asked-chatgptcan-you-provide-me-with-activity-7031945507958595584-VI0k



2023 Berlin

There are hundreds of applications of genome editing to plants



Applications by Country (top 10)

	2 ZIRO HUNGER	3 GOOD HEALTH AND WELL-BEING	13 CLIMATE ACTION	15 UFE ON LAND
Species	***			• ~~
Alfalfa				X
Apples	X	x	X	X
Avocado	x	x		
Bananas	X	x		
Berries	X	x		
Canola	X		X	X
Cassava	X	x		
Citrus	X	x		
Cotton	X		X	X
Dandelion			X	
Grapes	X	x		
Hemp		x	X	X
Leafy Greens	X	x		
Maize	X		X	X
Peanuts	X	x		
Peas	X	X	X	
Pennycress			X	X
Poplar			X	X
Potato	x	x	X	X
Rice	X	x	X	X
Soybean	×	x	X	X
Tomato	X	x	X	X
Wheat	X	x		

8


 Table 1.
 Summary of potential genome-edited crop products. An "x" indicates relevance to a United Nations Sustainable Development Goal (2 Zero Hunger, 3 Good Health and Well-Being, 13 Climate Action, 15 Life on Land) for those products

Genome editing has the potential to contribute to several UN Sustainable Development Goals

Jenkins et al., In Vitro Cellular & Developmental Biology - Plant (2021) 57:609–626 https://doi.org/10.1007/s11627-021-10201-4 (with permission)



Detection methods are needed at many stages







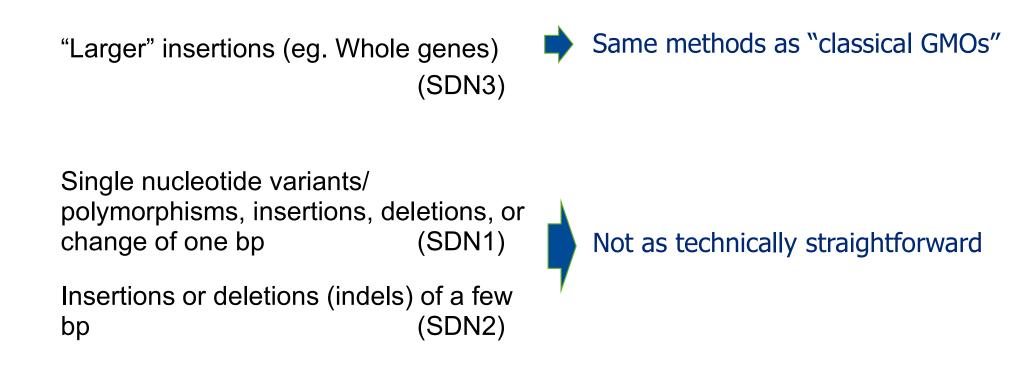






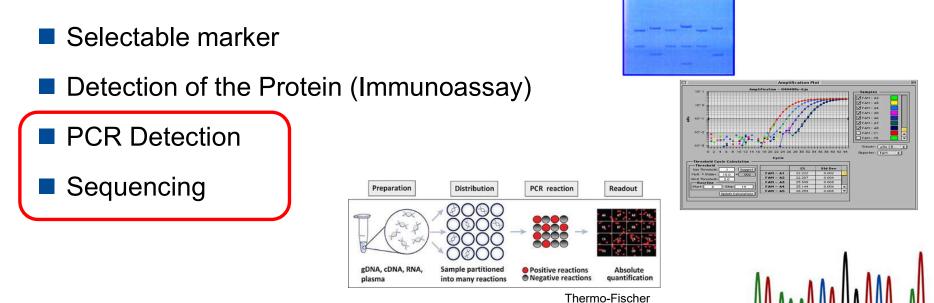


The approach to detection depends on the edit

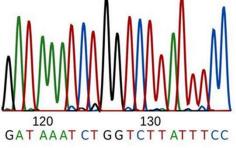


BASF
We create chemistry

Multiple methods are available to detect DNA sequence changes

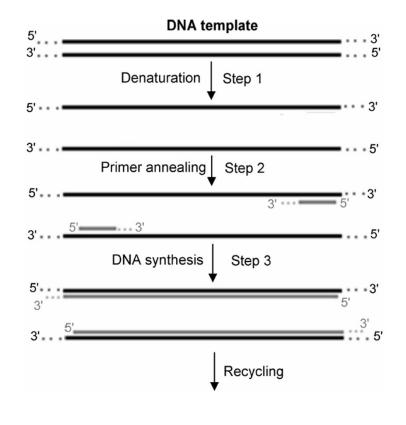


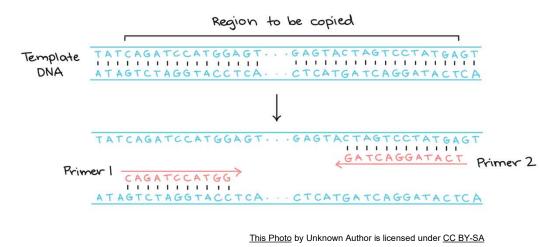
For bulk samples and food, methods will be pushed to the limits, which can lead to ambiguous results.





PCR depends on DNA recognition





PCR-based DNA detection and quantification methods rely on primers and probes to recognize the sequence.



What does a single base pair edit look like to a PCR primer?

5'-ATGATAACTAGCTACGACTCACTAATTCG----AACTATGACTAGCGTACGACTGACTAATATCGA

GATAACTAGCTACGACTCACTAATTCG----- - detection primer

- detection primer MITSYDSLI Arg->Leu change

3'-TACTATTGATCGATGCTGAG IGATTAAGC----TTGATACAGATCGCATGCTGACTGATTATAGCT

5'-ATGATAACTAGCTACGACTCACGAATTCG----AACTATGACTAGCGTACGACTGACTAATATCGA

GATAACTAGCTACGACTCACTAATTCG-----

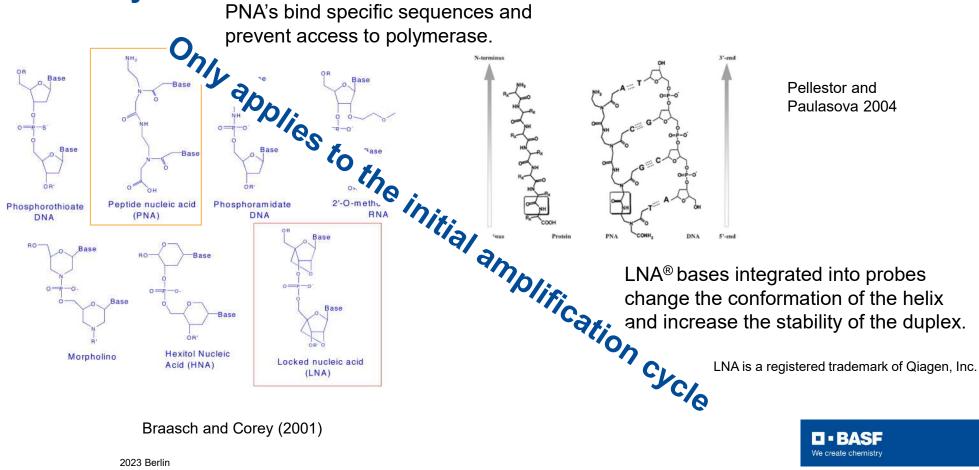
MITSYDSRI original sequence

3'-TACTATTGATCGATGCTGAGTGCTIAAGC----TTGATACAGATCGCATGCTGACTGATTATAGCT

13



Modified nucleic acids can be used to increase base differentiation in PCR assays.



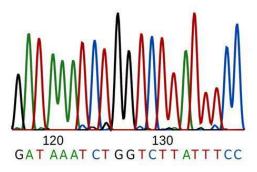
PCR summary

- PCR is low cost and easy to use
 - End point or real-Time (qPCR) is widely available
 - Digital PCR reduces signal to noise ratio and its use is increasing
- Detecting large edits/inserts is similar to GM inserts
- PCR methods might be used to detect small edits
 - Routinely used in analysis of SNPs in single plants
 - Small/single base changes can be difficult to detect in bulk samples.
 - Modified probes like PNA and LNA can increase differentiation
 - Each case is different due to local sequence



Sequencing for genome edit detection

- Targeted sequencing is useful to characterize tissue cultures or single plants
- Targeted sequencing amplicon-based can be used when sequence is known
- Targeted deep sequencing may detect low frequency variants at high cost
- Whole genome sequencing is not useful for searching for 'unknown' edits due to plant genome variability
- Sequencing alone is not useful for testing bulk samples






Thermo-Fischer



Signal to noise ratio is a critical issue in sequencing



Salk et al, 2018 (Nature Reviews Genetics)

- Technical artifacts can be an issue for sequencing when close to the Limit Of Detection (LOD<1%)</p>
- Recent developments are improving the LOD, but limited by errors inherent in the process (including the PCR amplification of the targeted area)
- Although Nanopore sequencing is increasing in accuracy, it requires very high purity DNA.

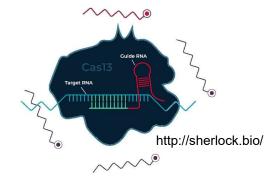
BASE
We create chemistr

Developing technologies

- Isothermal amplification and nanopore methods will compete with PCR
- CRISPR to detect CRISPR? unLOCKing detection method named SHERLOCK
- Targeting by several different Cas enzymes can be used to drive different isothermal systems
- May have low sensitivity (target concentration dependent) so may need pre-amplification of the target sequences



Oxford Nanopore





18

Common Questions



- What about off-target mutations?
- Can I distinguish an edit from 'natural' mutations?
- Can I detect a gene edited grain in a shipment, or food?
- How feasible is it to deploy detection methods?
- Are screening approaches feasible



Off-target editing is of low concern in plants

- Plant reference genomes allow precise design
- Few off-target mutations are observed in plants
- Plants are very resilient to somatic cell mutations
- Plant genomes are very plastic
- Potential off-target mutations are removed through backcrossing
- Commercial varieties are backcrossed, and off-types removed





DNA sequence changes occur often in nature

Single base and other small (and large) deletions/rearrangements and additions are constantly occurring in plant populations



- The rate of natural mutation from one generation of a plant to the next, ranges from 10⁻⁵ – 10⁻⁶ in corn to 10⁻⁹ in Arabidopsis.
- Transposons (DNA segments that jump around) are extremely active in some species like maize
- DNA sequence will be the same whether the changes are directed or undirected, so the safety profile of such products will be the same.



Detection methods cannot discriminate intentional from background mutations

- A DNA sequence may not uniquely identify a specific technology, product, or developer.
- Differentiation of spontaneous and directed mutations is not possible, and thus may cause regulatory / legal challenges
- Although it is technically possible to detect specific DNA alterations, without prior knowledge, none of the techniques described are able to distinguish whether the Single Nucleotide Variation or Insertion/Deletion is caused by genome editing, by classical breeding technologies or by natural mutation" *

*Detection of food and feed plant products obtained by new mutagenesis techniques European Network of GMO Laboratories (ENGL) Report endorsed by the ENGL Steering Committee, 26 March 2019



2023 Berlin

Detection in grain in a shipment is a challenge, and in food even more so.

Technical limitations

- Limited Sensitivity (LOD), specificity and accuracy
- Methods may not meet the performance criteria of current GMO methods (Wiedner et al: 2022)
- No common DNA elements like 35S each edit is unique

Detection ≠ identification

- Not possible to determine how the sequence change arose
- The same edit could be made by multiple developers, or due to 'natural' or induced mutations
- Enforcement issue for regulators



23

Challenges exist in implementation:

- Capacity and infrastructure limitations already impacting detection laboratories for "classic" GMO testing, especially where targets contain multiple events
- Costs are increasing for the laboratories due to complexity
- No Screening methods case by case testing
- Source of information for methods?
- Expertise may be in short supply



24

Conclusions

- Many different types of detection tools
- Most applications employ PCR steps
- Cannot differentiate from mutations



- Unknown ability to detect in bulk seed, grain or food products
- Capacity challenges to implementation, especially in less wealthy countries
- Detection tools will continue to evolve



BASE We create chemistry