



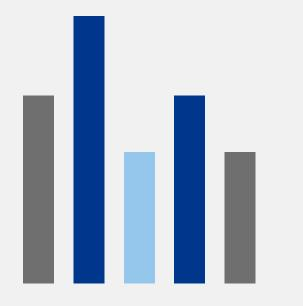
Bundesinstitut für Risikobewertung

BfR Corona **MONITOR**

7–8 December 2021



Current week

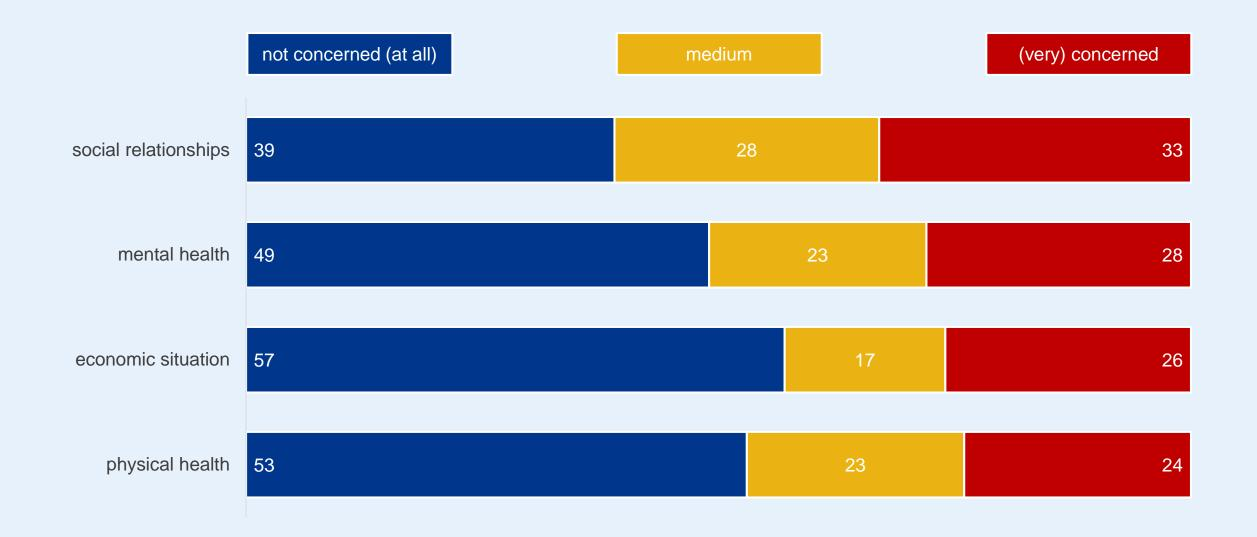


BfR-Corona-Monitor | 7–8 December 2021



Concern about the impact of the novel coronavirus

To what extent are you personally concerned or not concerned about the impact of the novel coronavirus in the following areas of life? (Response scale: 1 'not concerned at all' to 5 'very concerned')



BfR-Corona-Monitor | 7–8 December 2021

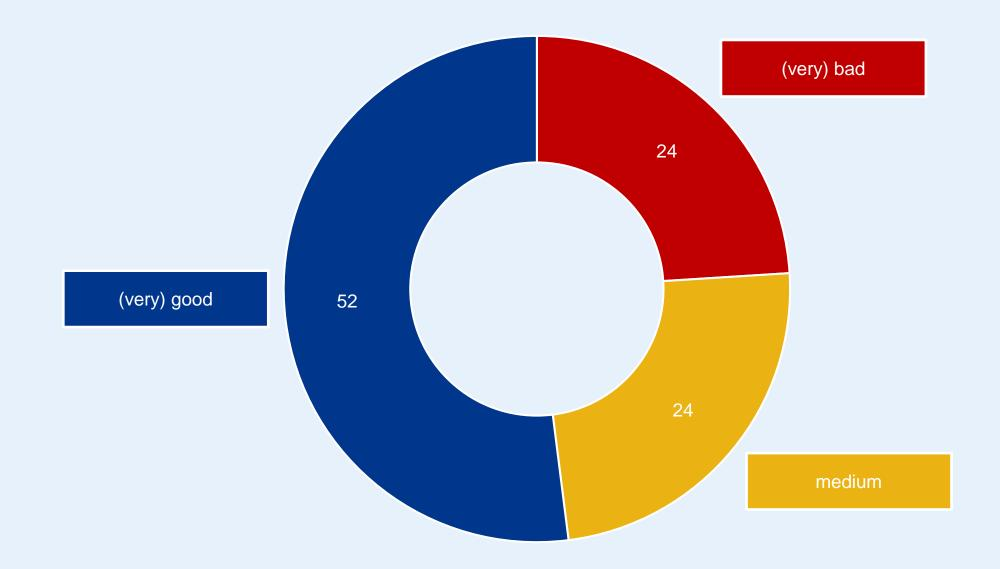
3

Figures given in percentages Basis: 985–990 participants



Perceived informedness about what is happening

How well or badly do you feel informed about what is happening with the novel coronavirus? (Response scale: 1 'very bad' to 5 'very good')



BfR-Corona-Monitor | 7–8 December 2021

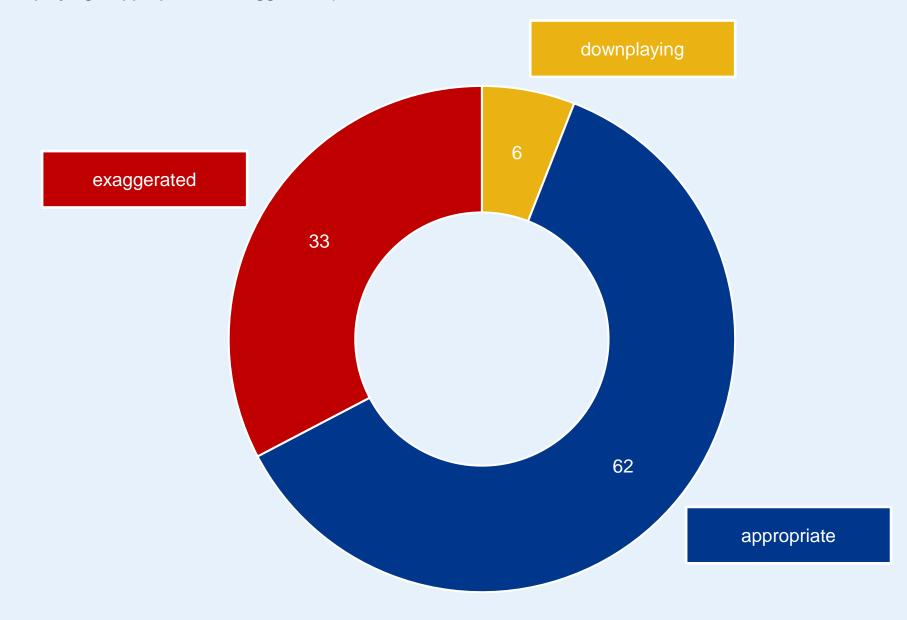
4

Figures given in percentages Basis: 979 participants



Evaluation of media coverage

How do you evaluate the overall media coverage of the novel coronavirus? (Response options: 'downplaying', 'appropriate', 'exaggerated')



BfR-Corona-Monitor | 7–8 December 2021

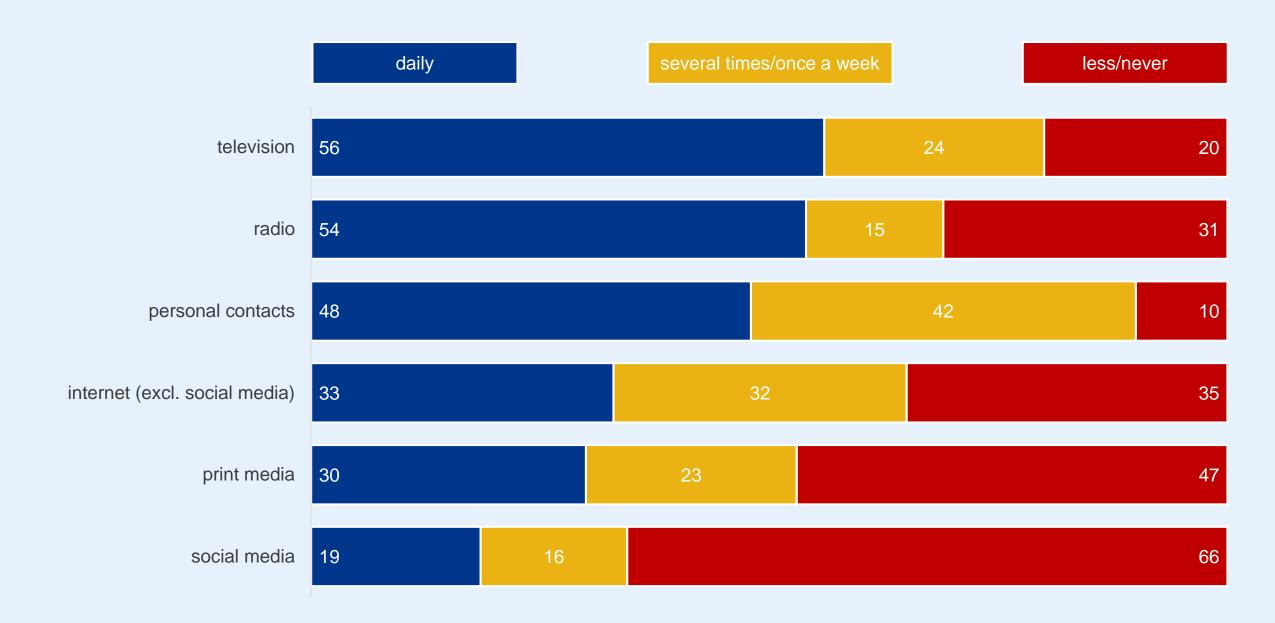
5

Figures given in percentages Basis: 971 participants



Used channels of information

How often do you use the following information channels to inform yourself about what is happening with the novel coronavirus? (Response options: 'daily', 'several times a week', 'once a week', 'less than once a week', 'never')



BfR-Corona-Monitor | 7–8 December 2021

6

Figures given in percentages Basis: 992–995 participants



Appropriateness of the measures for containment

How do you evaluate the following measures to contain the spread of the novel coronavirus? (Response options: 'not appropriate', 'appropriate')

	appropriate		not appr
mandatory use of masks	94		
mandatory tests for returnees	94		
regulation on working from home	94		
mandatory distance	91		
quarantine measures	89		
3G rule	87		
limiting the number of customers	82		
cancellation of events	82		
contact restriction	74		
2G rule	71		
restriction in the cultural sector	70		
2G plus rule	60		

BfR-Corona-Monitor | 7–8 December 2021

7

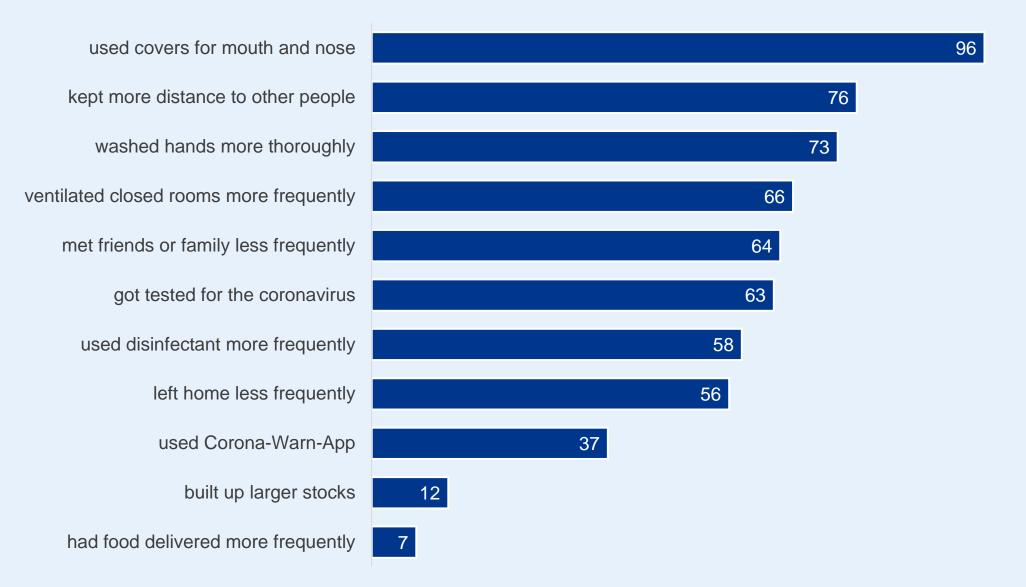


Figures given in percentages Basis: 964–989 participants



Current protective measures of the participants

Which of the following measures have you taken within the past 2 weeks to protect yourself or others from the novel coronavirus? (multiple selection)



BfR-Corona-Monitor | 7–8 December 2021

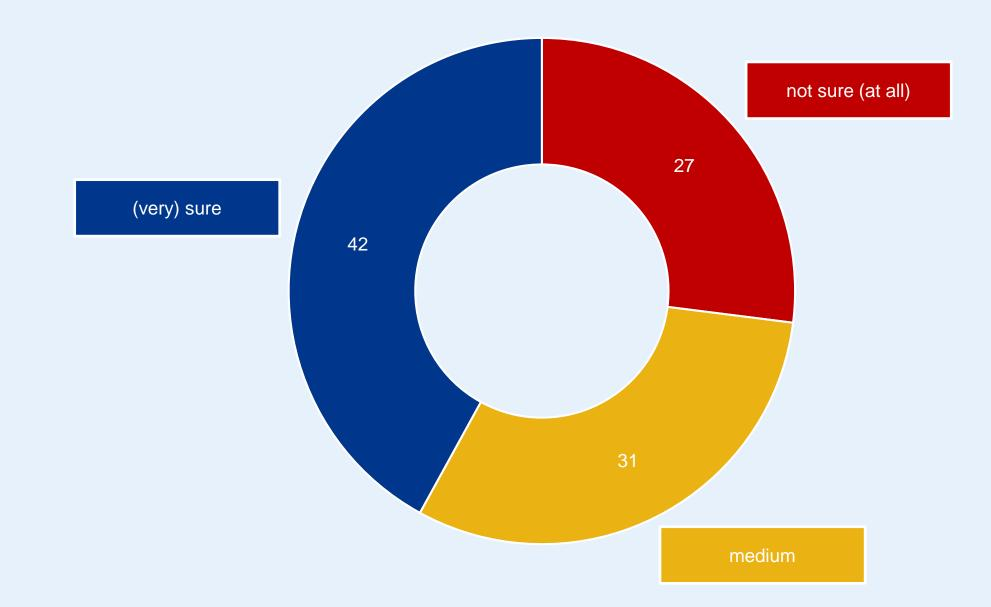
8

Figures given in percentages Basis: 993 participants



Perceived controllability of the risk of infection

How sure are you that you can protect yourself from an infection with the novel coronavirus? (Response scale: 1 'not sure at all' to 5 'very sure')



BfR-Corona-Monitor | 7–8 December 2021

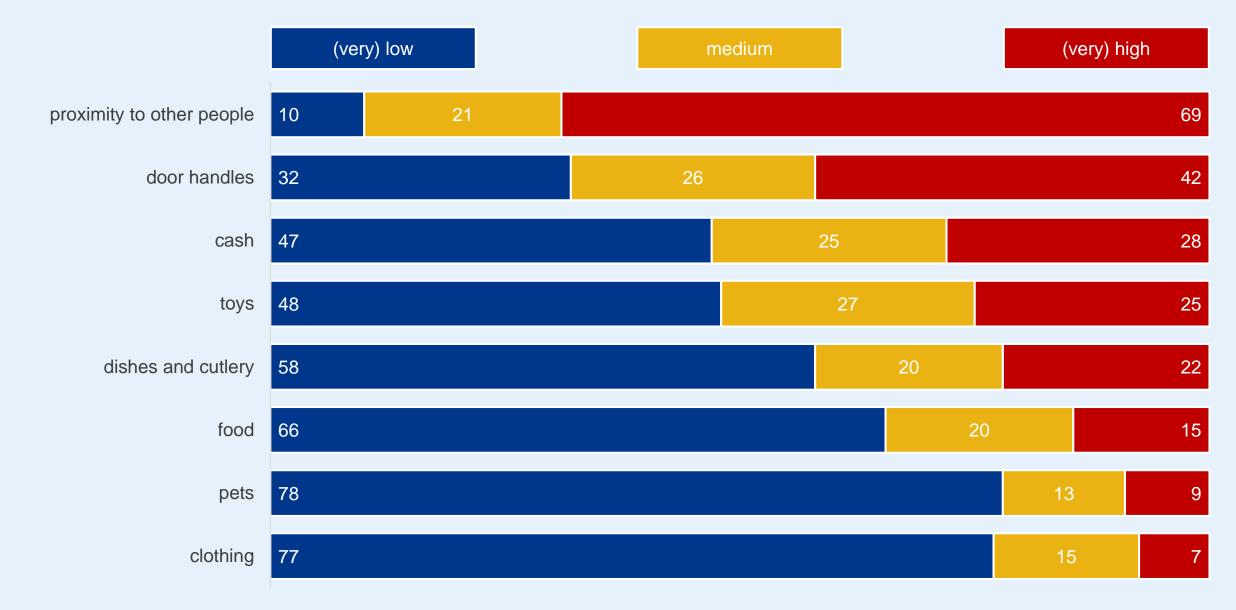
9

Figures given in percentages Basis: 971 participants



Perceived probability of an infection

How high or low do you estimate the probability of being infected with the novel coronavirus via the following paths? (Response scale: 1 'very low' to 5 'very high')



BfR-Corona-Monitor | 7–8 December 2021

10

Figures given in percentages Basis: 921–985 participants



Over time



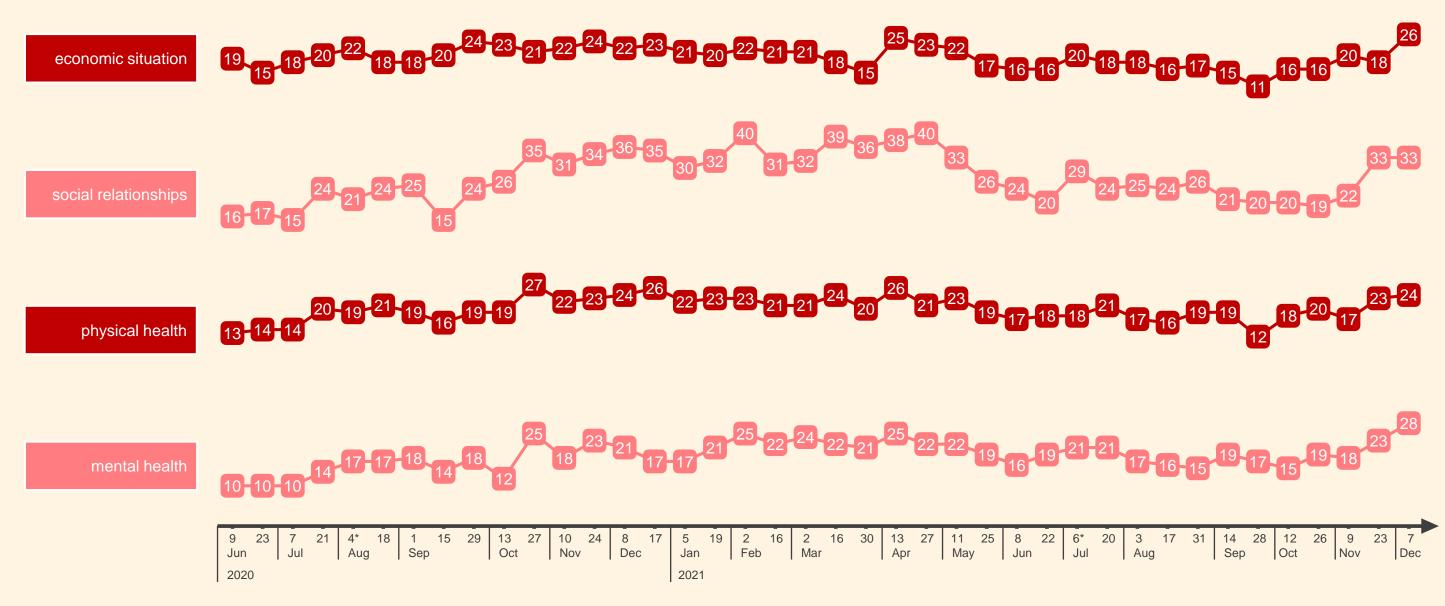
BfR-Corona-Monitor | 7–8 December 2021

11



Concern about the impact of the novel coronavirus

To what extent are you personally concerned or not concerned about the impact of the novel coronavirus in the following areas of life? (Response scale: 1 'not concerned at all' to 5 'very concerned') – Shown: response category '(very) concerned' (values 4 + 5)



Part of the questionnaire since 9 June 2020; survey on two (* three) consecutive days; the first day of each survey is indicated

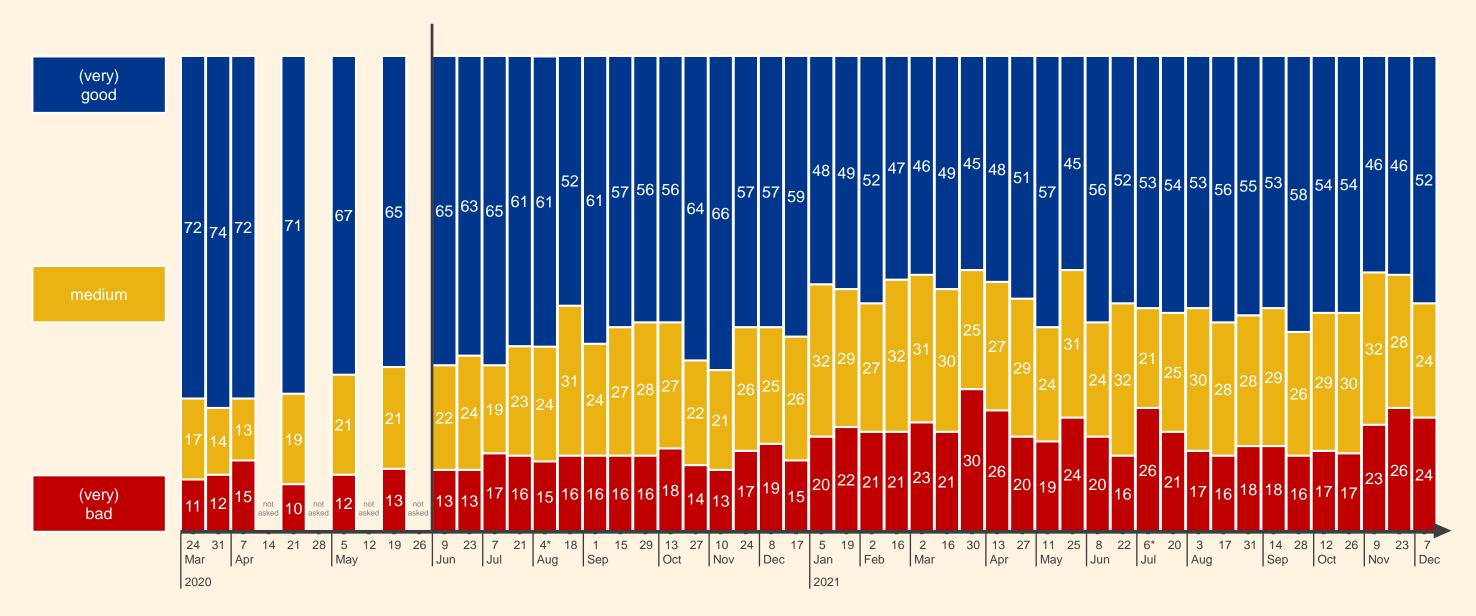
BfR-Corona-Monitor | 7–8 December 2021

Figures given in percentages Basis: 977–1.035 participants



Perceived informedness about what is happening

How well or badly do you feel informed about what is happening with the novel coronavirus? (Response scale: 1 'very bad' to 5 'very good')



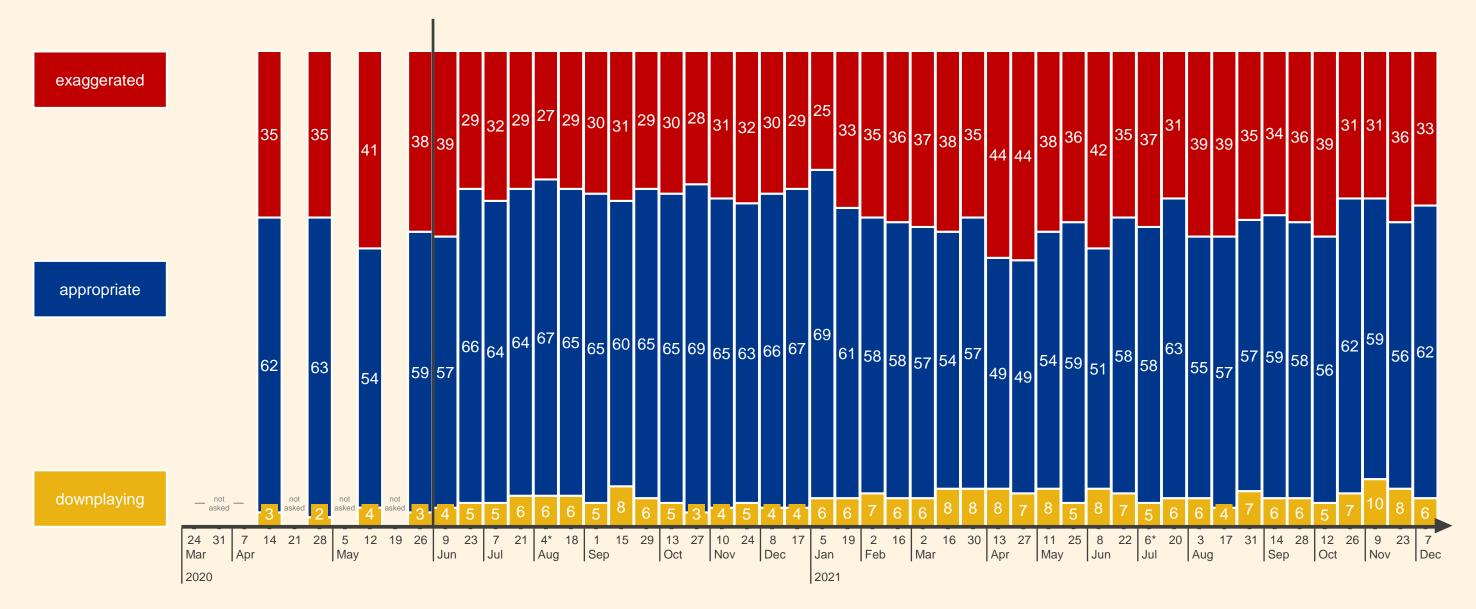
BfR-Corona-Monitor | 7–8 December 2021

Figures given in percentages Basis Mar-May 2020: 499-510 participants Basis from Jun 2020: 979-1.032 participants



Evaluation of media coverage

How do you evaluate the overall media coverage of the novel coronavirus? (Response options: 'downplaying', 'appropriate', 'exaggerated')



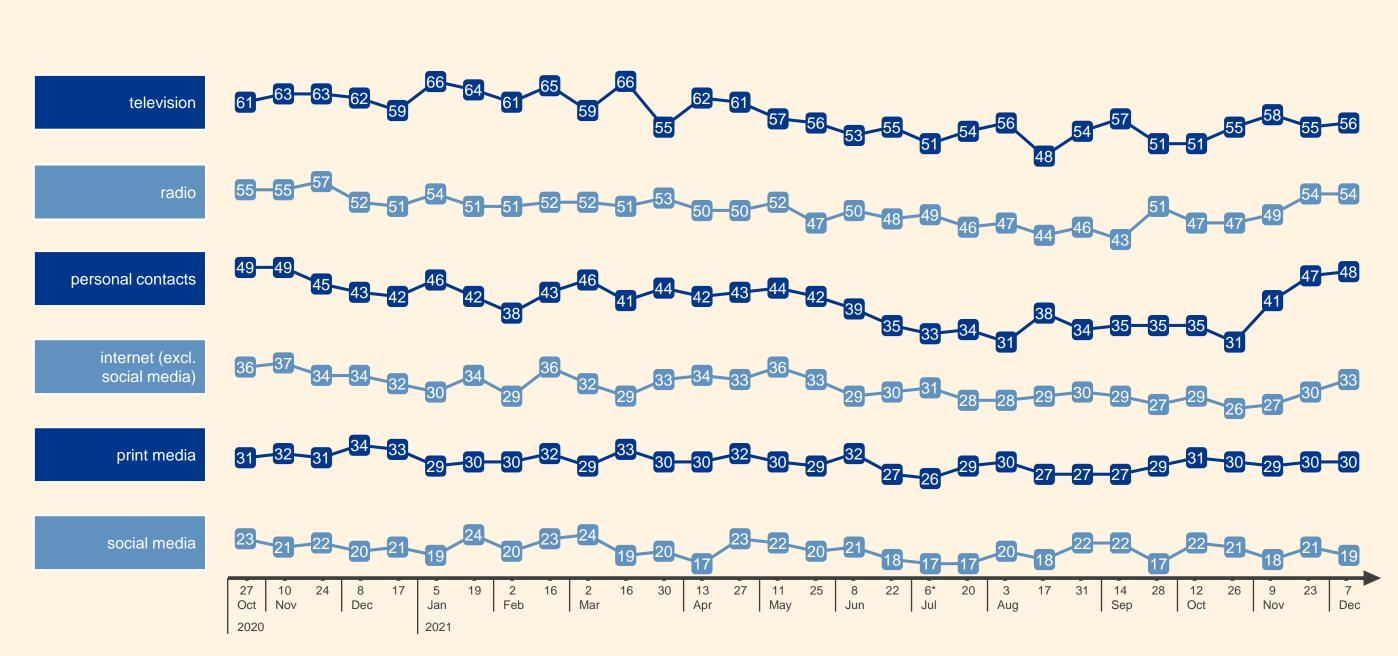
BfR-Corona-Monitor | 7-8 December 2021

Figures given in percentages Basis Mar-May 2020: 480-502 participants Basis from Jun 2020: 954-1.019 participants



Used channels of information

How often do you use the following information channels to inform yourself about what is happening with the novel coronavirus? (Response options: 'daily', 'several times a week', 'once a week', 'less than once a week', 'never') – Shown: response category 'daily'



BfR-Corona-Monitor | 7–8 December 2021

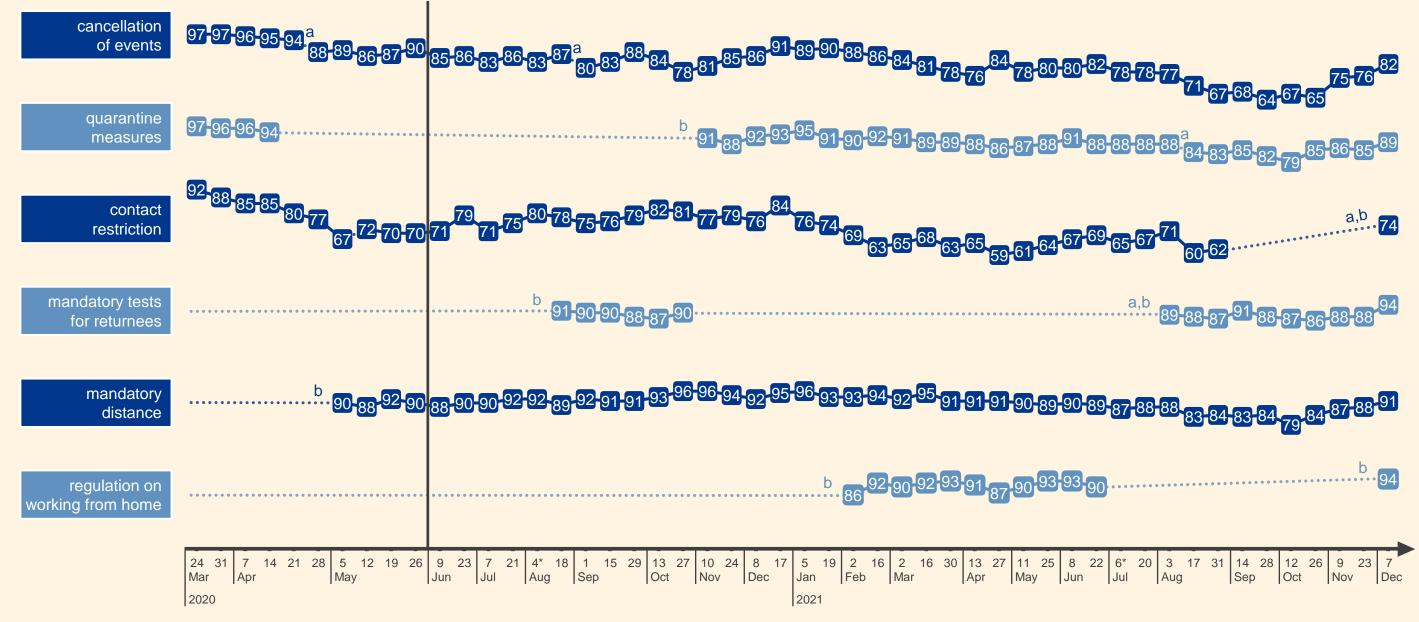
15

Figures given in percentages Basis: 983–1.024 participants



Appropriateness of the measures for containment I

How do you evaluate the following measures to contain the spread of the novel coronavirus? (Response options: 'not appropriate', 'appropriate') – Shown: response category 'appropriate'



Since June 2020 survey every two weeks on two (* three) consecutive days; the first day of each survey is indicated

^a Wording was adapted to the current situation at the time

^b Measure was added to the questionnaire (again) at the time indicated

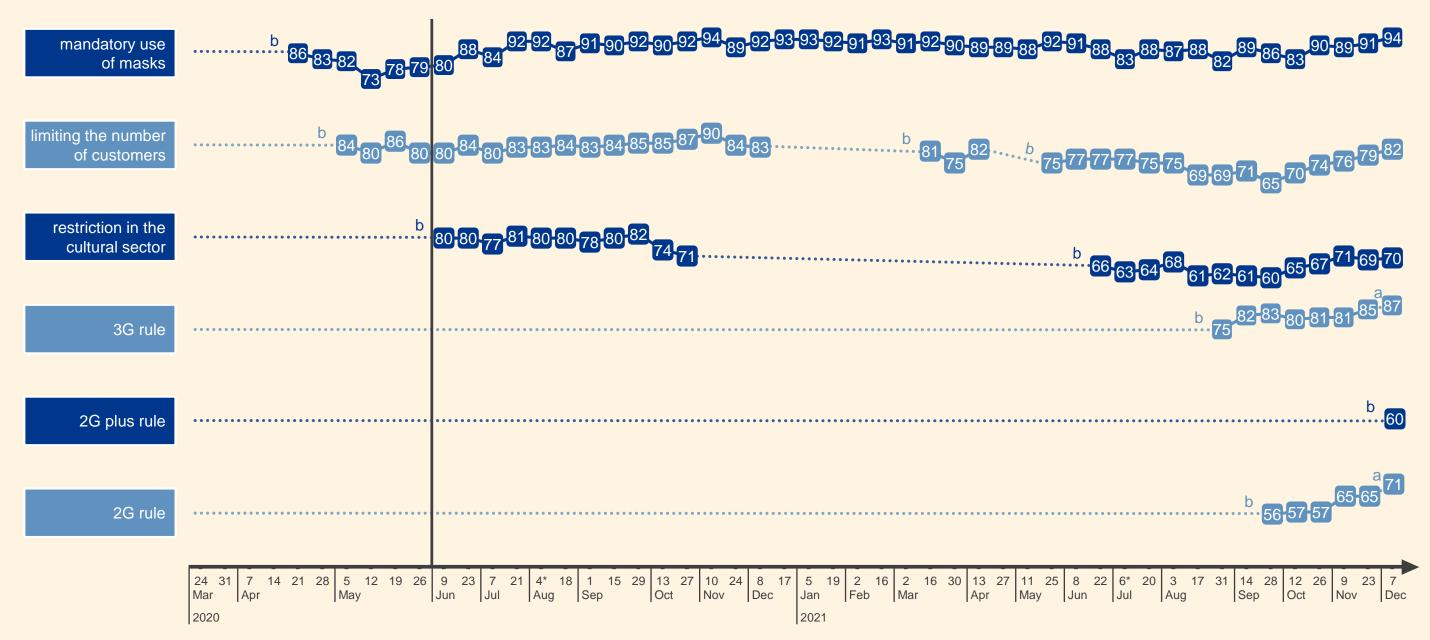
BfR-Corona-Monitor | 7–8 December 2021

Figures given in percentages Basis Mar-May 2020: 474-512 participants Basis from Jun 2020: 916–1.031 participants



Appropriateness of the measures for containment II

How do you evaluate the following measures to contain the spread of the novel coronavirus? (Response options: 'not appropriate', 'appropriate') – Shown: response category 'appropriate'



Since June 2020 survey every two weeks on two (* three) consecutive days; the first day of each survey is indicated

^a Wording was adapted to the current situation at the time

^b Measure was added to the questionnaire (again) at the time indicated

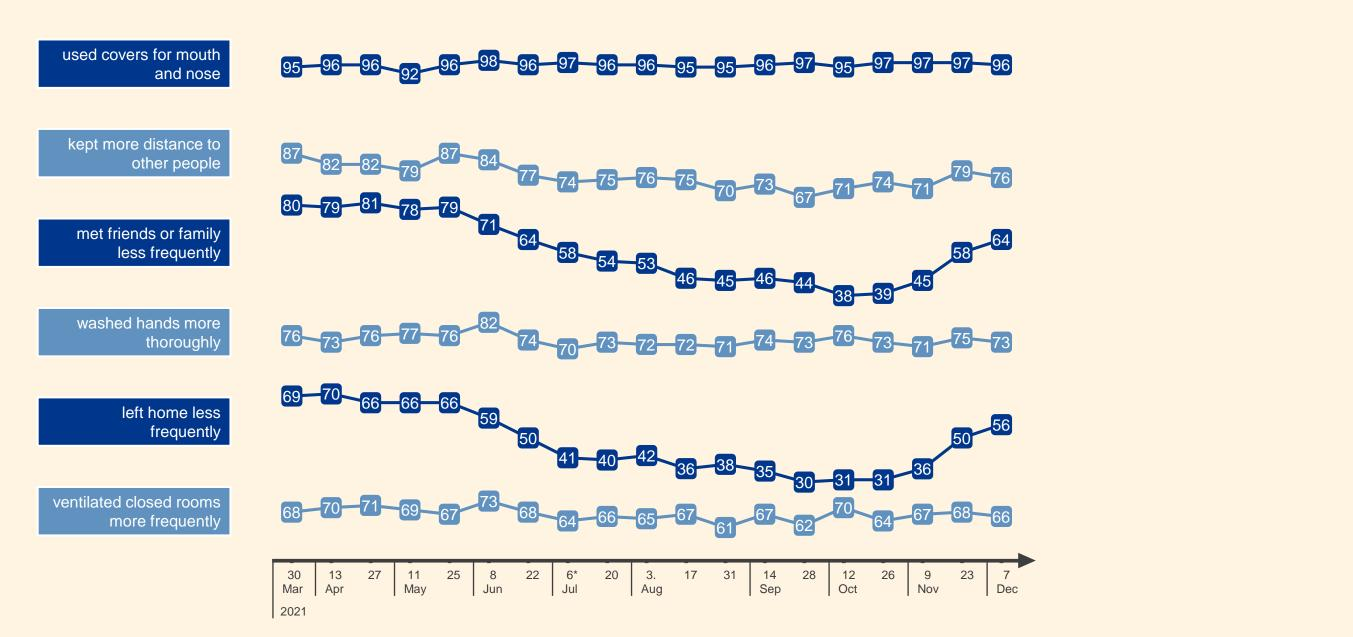
BfR-Corona-Monitor | 7–8 December 2021

Figures given in percentages Basis Mar-May 2020: 474-512 participants Basis from Jun 2020: 916–1.031 participants



Current protective measures of the participants I

Which of the following measures have you taken within the past 2 weeks to protect yourself or others from the novel coronavirus? (multiple selection)



BfR-Corona-Monitor | 7–8 December 2021

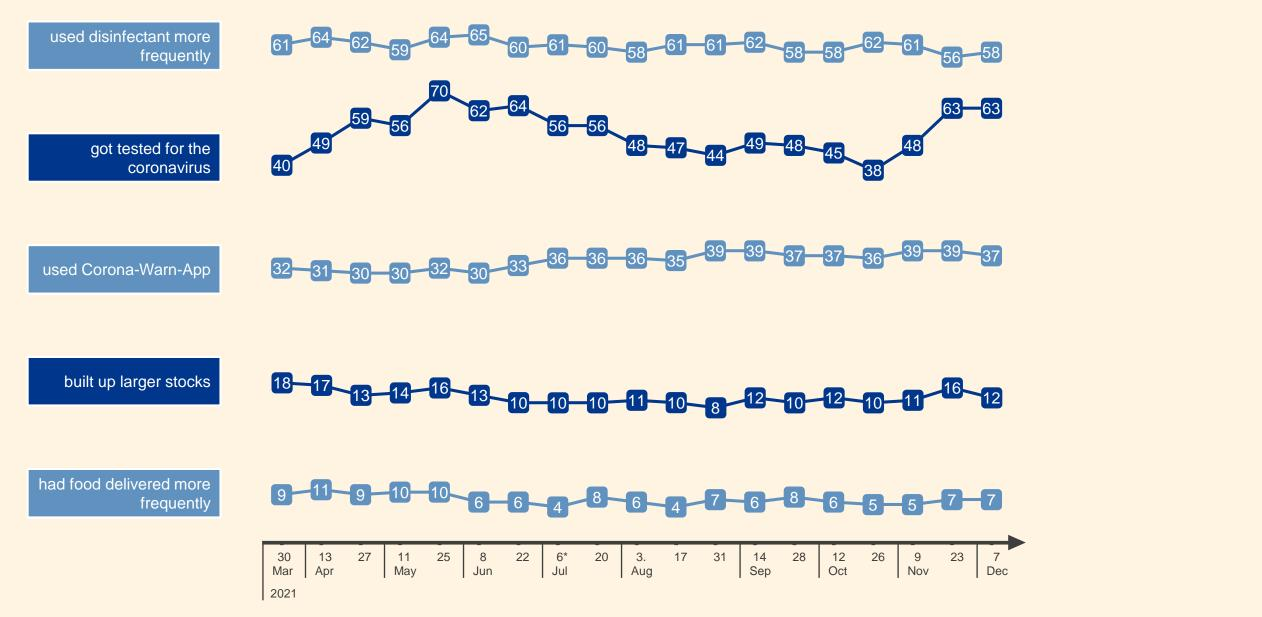
18

Figures given in percentages Basis: 960–1.016 participants



Current protective measures of the participants II

Which of the following measures have you taken within the past 2 weeks to protect yourself or others from the novel coronavirus? (multiple selection)



BfR-Corona-Monitor | 7–8 December 2021

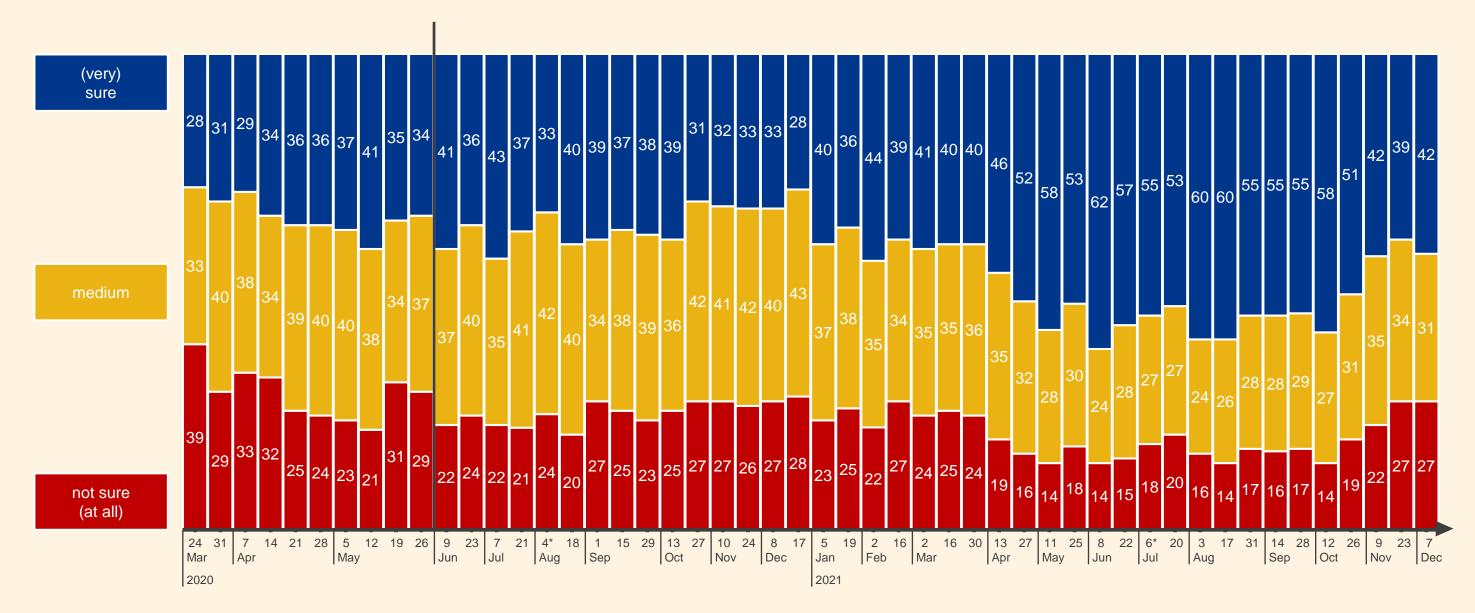
19

Figures given in percentages Basis: 960–1.016 participants



Perceived controllability of the risk of infection

How sure are you that you can protect yourself from an infection with the novel coronavirus? (Response scale: 1 'not sure at all' to 5 'very sure')



BfR-Corona-Monitor | 7–8 December 2021

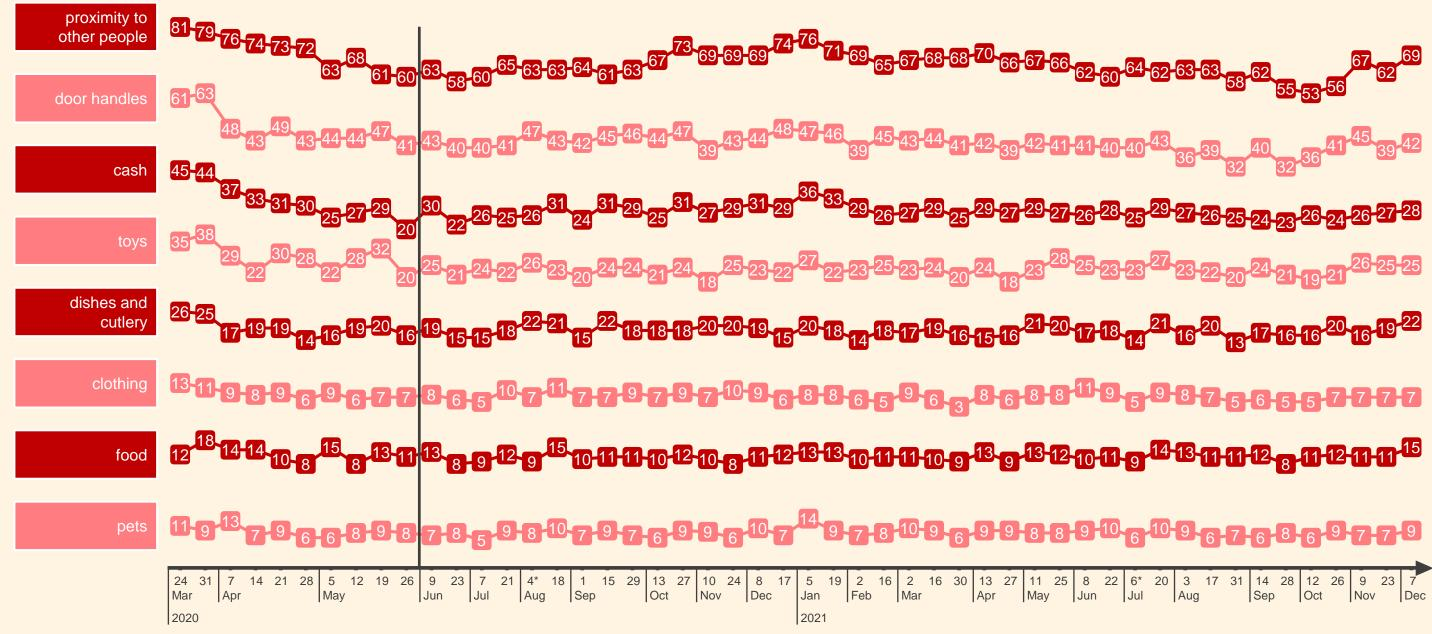
20

Figures given in percentages Basis Mar-May 2020: 492-514 participants Basis from Jun 2020: 971-1.017 participants



Perceived probability of an infection

How high or low do you estimate the probability of being infected with the novel coronavirus via the following paths? (Response scale: 1 'very low' to 5 'very high') – Shown: response category '(very) high' (values 4 + 5)



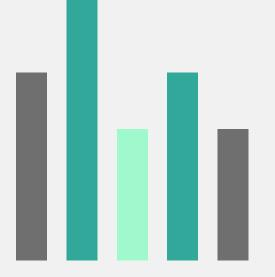
BfR-Corona-Monitor | 7–8 December 2021

21

Figures given in percentages Basis Mar-May 2020: 470-511 participants Basis from Jun 2020: 895–1.030 participants



Age groups

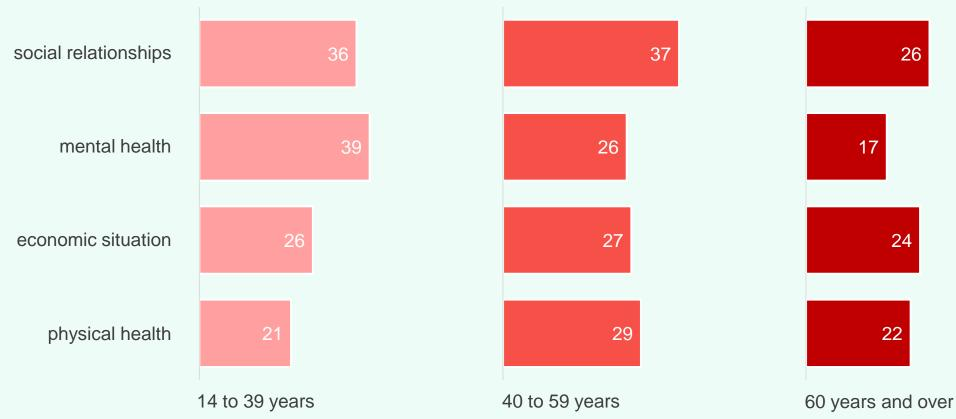


BfR-Corona-Monitor | 7–8 December 2021



Concern about the impact of the novel coronavirus

To what extent are you personally concerned or not concerned about the impact of the novel coronavirus in the following areas of life? (Response scale: 1 'not concerned at all' to 5 'very concerned') – Shown: response category '(very) concerned' (values 4 + 5)



BfR-Corona-Monitor | 7–8 December 2021

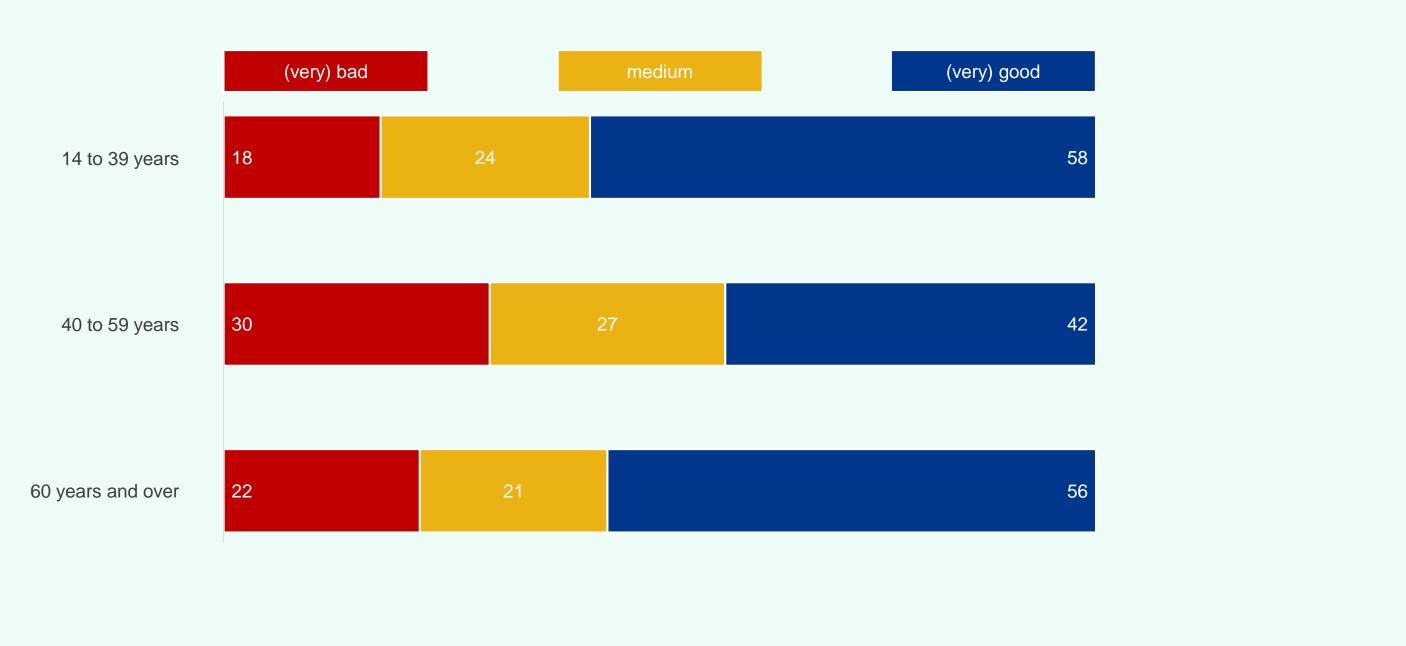
23

Figures given in percentages Basis: 316–344 participants in corresponding age group



Perceived informedness about what is happening

How well or badly do you feel informed about what is happening with the novel coronavirus? (Response scale: 1 'very bad' to 5 'very good')



BfR-Corona-Monitor | 7–8 December 2021

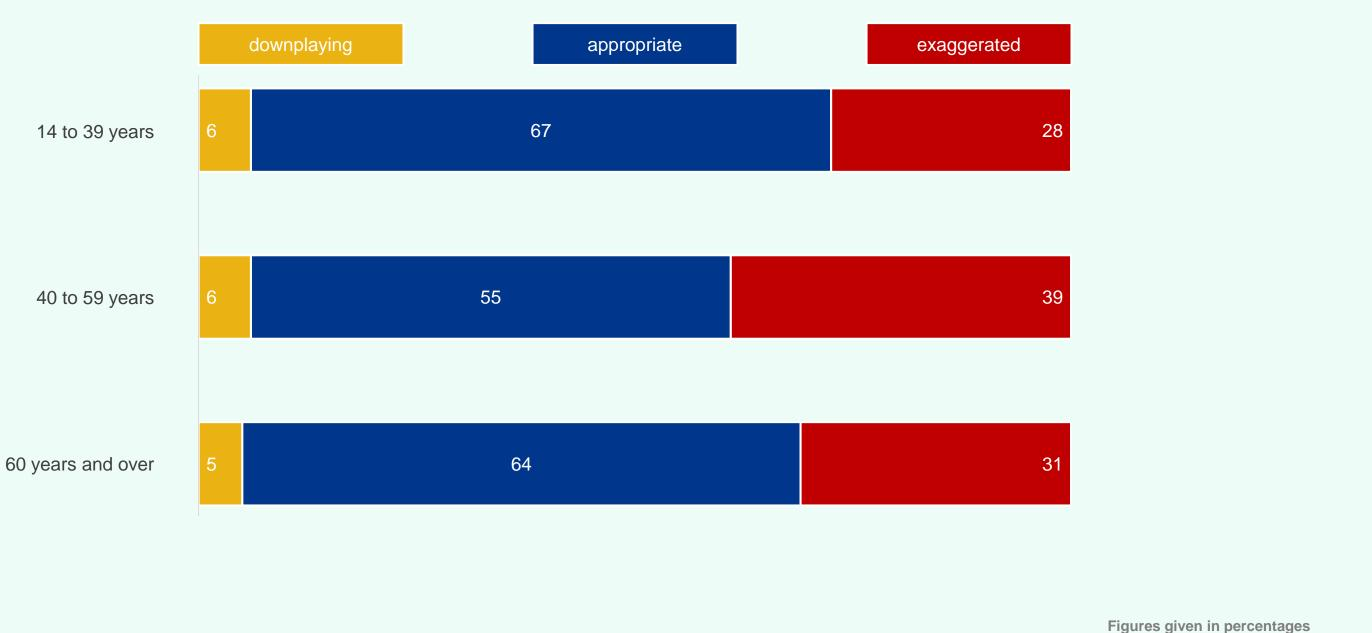
24

Figures given in percentages Basis: 314–340 participants in corresponding age group



Evaluation of media coverage

How do you evaluate the overall media coverage of the novel coronavirus? (Response options: 'downplaying', 'appropriate', 'exaggerated')



BfR-Corona-Monitor | 7–8 December 2021

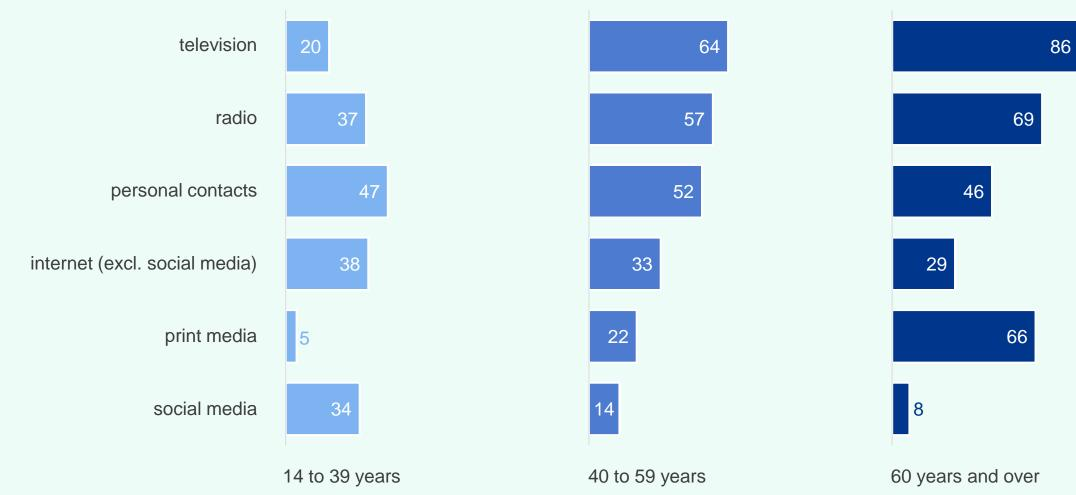
25

Basis: 317–334 participants in corresponding age group



Used channels of information

How often do you use the following information channels to inform yourself about what is happening with the novel coronavirus? (Response options: 'daily', 'several times a week', 'once a week', 'less than once a week', 'never') – Shown: response category 'daily'



BfR-Corona-Monitor | 7–8 December 2021

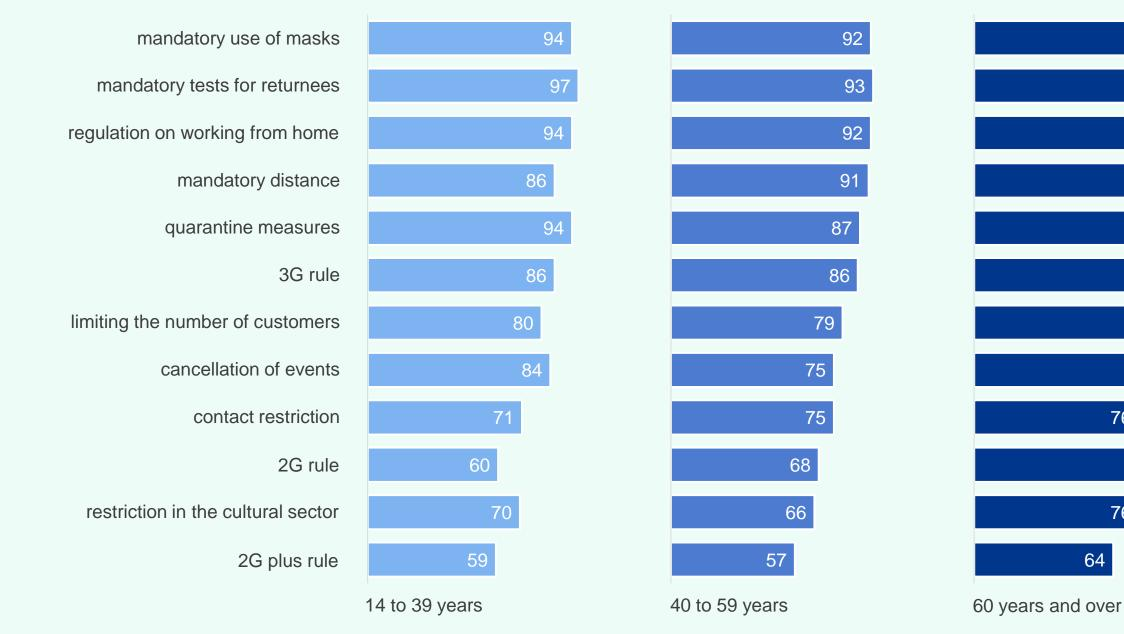
26

Figures given in percentages Basis: 318–344 participants in corresponding age group



Appropriateness of the measures for containment


How do you evaluate the following measures to contain the spread of the novel coronavirus? (Response options: 'not appropriate', 'appropriate') – Shown: response category 'appropriate'



Figures given in percentages Basis: 307–343 participants in corresponding age group

BfR-Corona-Monitor | 7–8 December 2021

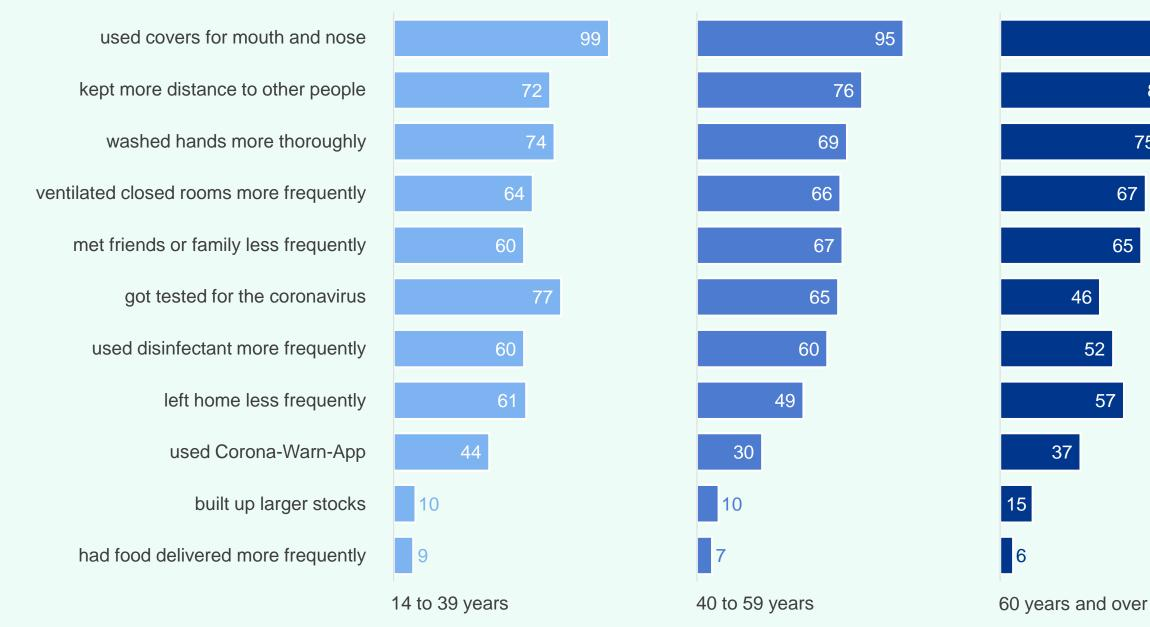
27






Current protective measures of the participants

Which of the following measures have you taken within the past 2 weeks to protect yourself or others from the novel coronavirus? (multiple selection)



BfR-Corona-Monitor | 7–8 December 2021

28

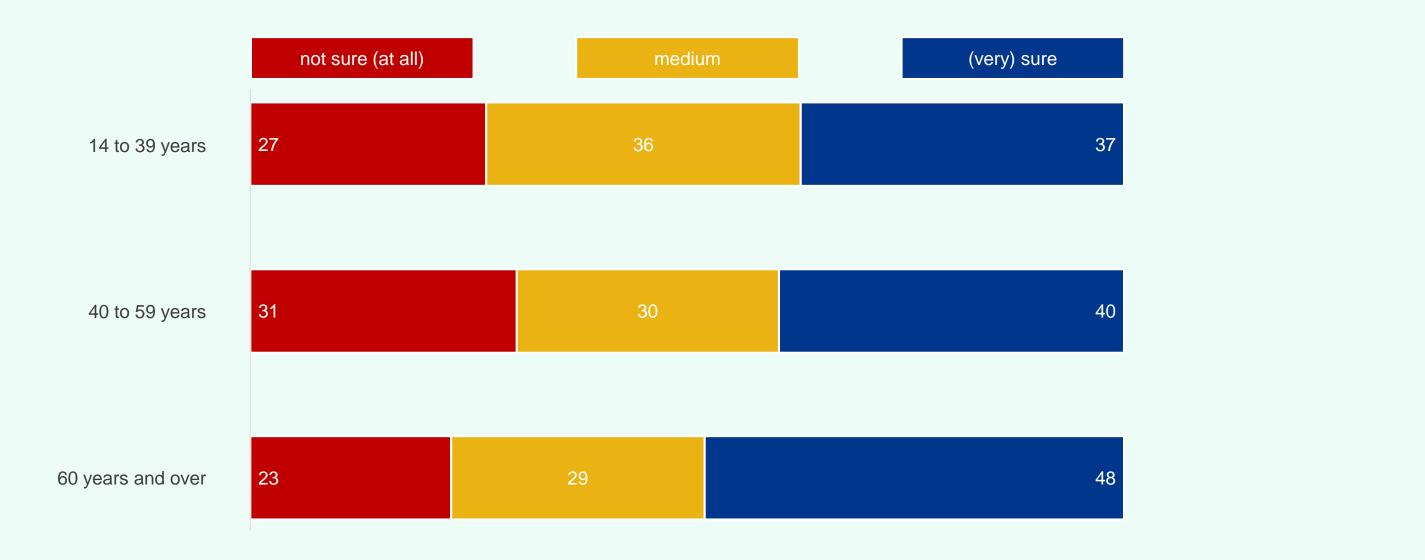


Figures given in percentages Basis: 316–344 participants in corresponding age group



Perceived controllability of the risk of infection

How sure are you that you can protect yourself from an infection with the novel coronavirus? (Response scale: 1 'not sure at all' to 5 'very sure')



BfR-Corona-Monitor | 7–8 December 2021

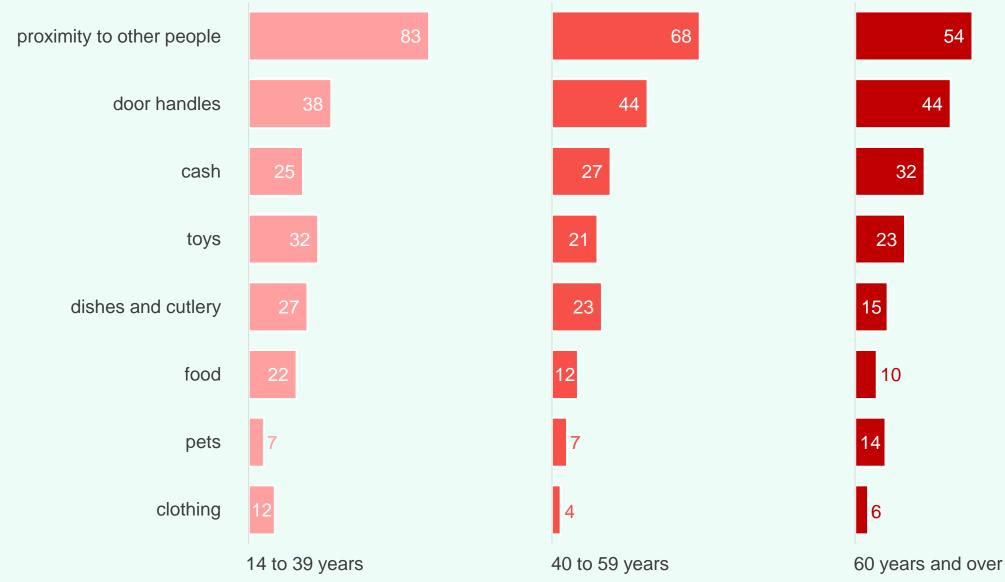
29

Figures given in percentages Basis: 306–342 participants in corresponding age group



Perceived probability of an infection

How high or low do you estimate the probability of being infected with the novel coronavirus via the following paths? (Response scale: 1 'very low' to 5 'very high') – Shown: response category '(very) high' (values 4 + 5)



BfR-Corona-Monitor | 7–8 December 2021

30

Figures given in percentages Basis: 278–344 participants in corresponding age group



Dates and sample sizes of the survey

24 Mar	510 participants	18–19 Aug	1.033 participants	16–17 Mar	1.012 participants	12–13 Oct
31 Mar	500 participants	01–02 Sep	1.013 participants	30–31 Mar	1.008 participants	26–27 Oct
07 Apr	510 participants	15–16 Sep	1.026 participants	13–14 Apr	1.007 participants	09–10 Nov
14 Apr	515 participants	29–30 Sep	1.012 participants	27–28 Apr	1.024 participants	23–24 Nov
21 Apr	505 participants	13–14 Oct	1.015 participants	11–12 May	1.023 participants	07–08 Dec
28 Apr	503 participants	27–28 Oct	1.006 participants	25–26 May	1.006 participants	
05 May	504 participants	10–11 Nov	1.009 participants	08–09 Jun	1.010 participants	
12 May	510 participants	24–25 Nov	1.018 participants	22–23 Jun	1.005 participants	
19 May	509 participants	08–09 Dec	1.004 participants	06–08 Jul	1.002 participants	
26 May	510 participants	17–18 Dec	1.010 participants	20–21 Jul	1.012 participants	
09–10 Jun	1.015 participants	05–06 Jan	1.017 participants	03–04 Aug	1.007 participants	
23–24 Jun	1.037 participants	19–20 Jan	1.018 participants	17–18 Aug	1.010 participants	
07–08 Jul	1.011 participants	02–03 Feb	1.004 participants	31 Aug – 01 Sep	1.004 participants	
21–22 Jul	1.037 participants	16–17 Feb	997 participants	14–15 Sep	1.007 participants	
04–06 Aug	1.024 participants	02–03 Mar	1.014 participants	28–29 Sep	1.022 participants	

BfR-Corona-Monitor | 7–8 December 2021

31

1.002 participants ct

- 1.003 participants ct
- 1.003 participants VC
- 1.007 participants VC
- 995 participants ec



How were the data collected?

Statistical population:	German-speaking population ages 14 years and over in private housel Federal Republic of Germany
Sampling:	Samples drawn at random from land line and mobile telephone numbe include telephone numbers not listed in directories (in line with standar Association of German Market Research Institutes – ADM)
Data weighting:	Data was weighted according to gender, education, age, employment, German federal state to guarantee representativeness
Method:	Telephone interview (CATI omnibus survey, Dual Frame)
Presentation of results:	All figures given in percentages, rounding differences are possible, only were included (response option 'don't know' was excluded from all ana
Conducted by:	Kantar GmbH

BfR-Corona-Monitor | 7–8 December 2021

32

holds in the

ers which can also rds set by the

size of city and

ly valid responses alyses)



About the BfR

Do nanoparticles promote the occurrence of allergies? Does apple juice contain too much aluminium? The German Federal Institute for Risk Assessment, or BfR for short, is responsible for answering questions on all aspects of the health assessment of foods and feeds, consumer products and chemicals. Through its work, it makes a decisive contribution towards ensuring that food, products and the use of chemicals have become safer in Germany.

The Institute's main tasks comprise the assessment of existing health risks and identification of new ones, the development of recommendations to limit risks and the transparent communication of this process. This work results in the scientific advice given to political decision makers. To help with the strategic alignment of its risk communication, the BfR conducts its own research in the field of risk perception. The Institute is independent in its scientific assessments, research and communication. The BfR belongs to the portfolio of the Federal Ministry of Food and Agriculture (BMEL).



More information at: www.bfr.bund.de/en

COVID-19/coronavirus: > A-Z Index > C > COVID-19/corona

BfR-Corona-Monitor | 7–8 December 2021

33

Imprint BfR-Corona-Monitor | 7–8 December 2021

Publisher: German Federal Institute for Risk Assessment (BfR) Max-Dohrn-Straße 8–10 10589 Berlin bfr@bfr.bund.de www.bfr.bund.de/en

Photo: mathisworks/GettyImages

Use of the results published here is possible with mention of the source 'BfR-Corona-Monitor | 7–8 December 2021'. This text version is a translation of the original German text, which is the only legally binding version.

German Federal Institute for Risk Assessment

Max-Dohrn-Straße 8–10 10589 Berlin GERMANY

Phone +40 30 18412-0 Fax +49 30 18412-99099 bfr@bfr.bund.de www.bfr.bund.de/en



Bundesinstitut für Risikobewertung