



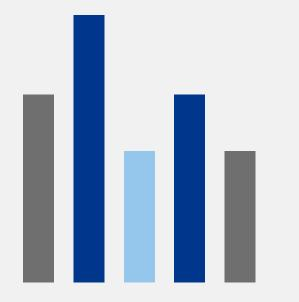
Bundesinstitut für Risikobewertung

# BfR Corona **MONITOR**

# 17-18 August 2021



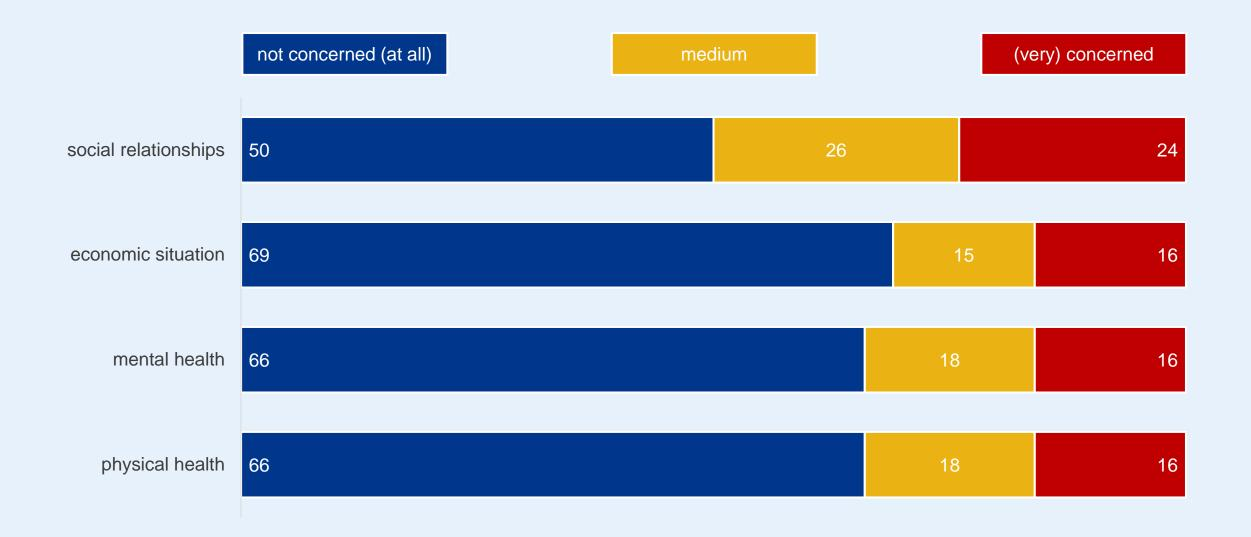
# **Current week**





# **Concern about the impact of the novel coronavirus**

To what extent are you personally concerned or not concerned about the impact of the novel coronavirus in the following areas of life? (Response scale: 1 'not concerned at all' to 5 'very concerned')



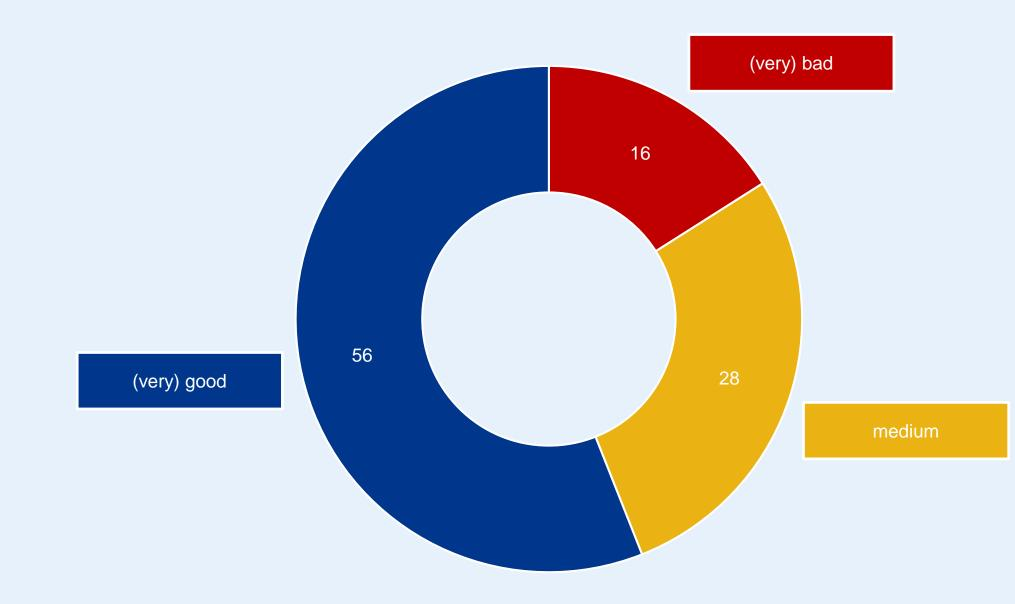
# BfR-Corona-Monitor | 17–18 August 2021

Figures given in percentages Basis: 1.001–1.008 participants



# Perceived informedness about what is happening

How well or badly do you feel informed about what is happening with the novel coronavirus? (Response scale: 1 'very bad' to 5 'very good')



#### BfR-Corona-Monitor | 17–18 August 2021

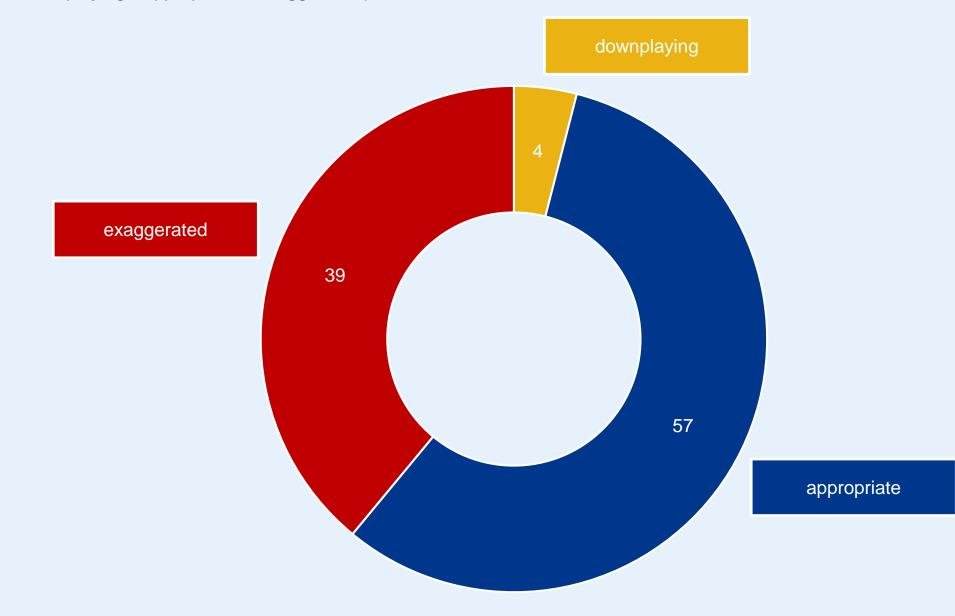
4

Figures given in percentages Basis: 997 participants



# **Evaluation of media coverage**

How do you evaluate the overall media coverage of the novel coronavirus? (Response options: 'downplaying', 'appropriate', 'exaggerated')



#### BfR-Corona-Monitor | 17–18 August 2021

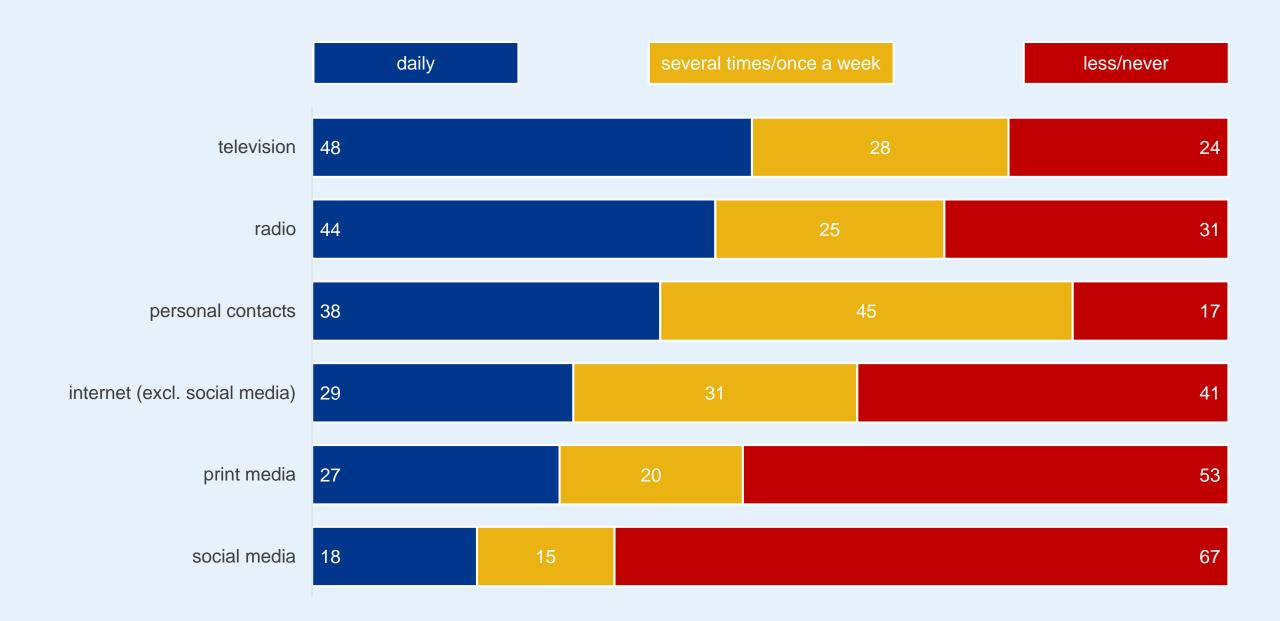
5

Figures given in percentages Basis: 989 participants



# **Used channels of information**

How often do you use the following information channels to inform yourself about what is happening with the novel coronavirus? (Response options: 'daily', 'several times a week', 'once a week', 'less than once a week', 'never')



# BfR-Corona-Monitor | 17–18 August 2021

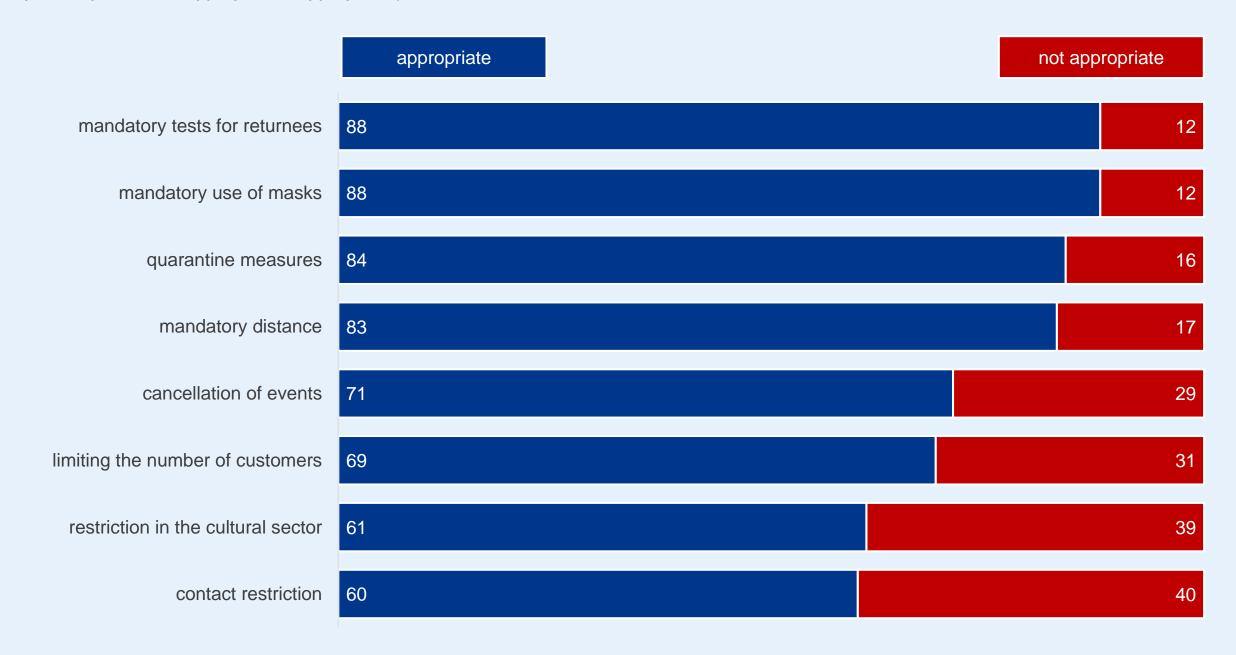
6

Figures given in percentages Basis: 1.004–1.010 participants



# **Appropriateness of the measures for containment**

How do you evaluate the following measures to contain the spread of the novel coronavirus? (Response options: 'not appropriate', 'appropriate')



# BfR-Corona-Monitor | 17–18 August 2021

7

Figures given in percentages Basis: 972–1.006 participants

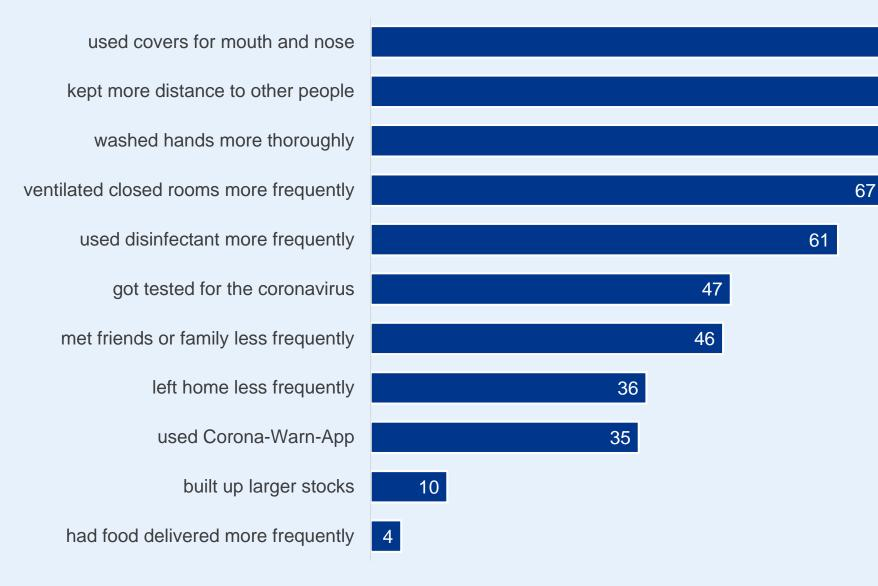


75

72

# **Current protective measures of the participants**

Which of the following measures have you taken within the past 2 weeks to protect yourself or others from the novel coronavirus? (multiple selection)



#### BfR-Corona-Monitor | 17–18 August 2021

8

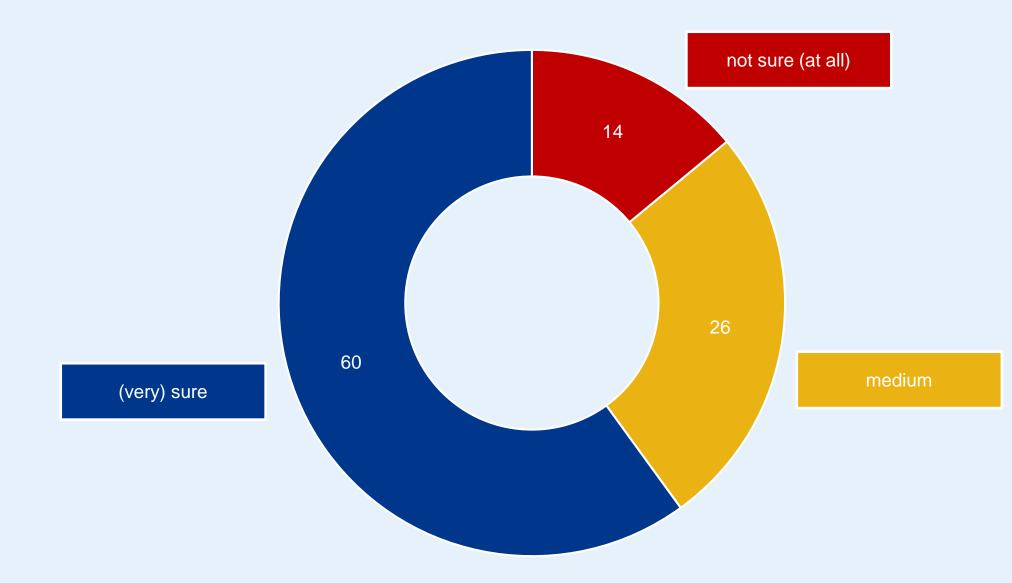


Figures given in percentages Basis: 998 participants



# Perceived controllability of the risk of infection

How sure are you that you can protect yourself from an infection with the novel coronavirus? (Response scale: 1 'not sure at all' to 5 'very sure')



#### BfR-Corona-Monitor | 17–18 August 2021

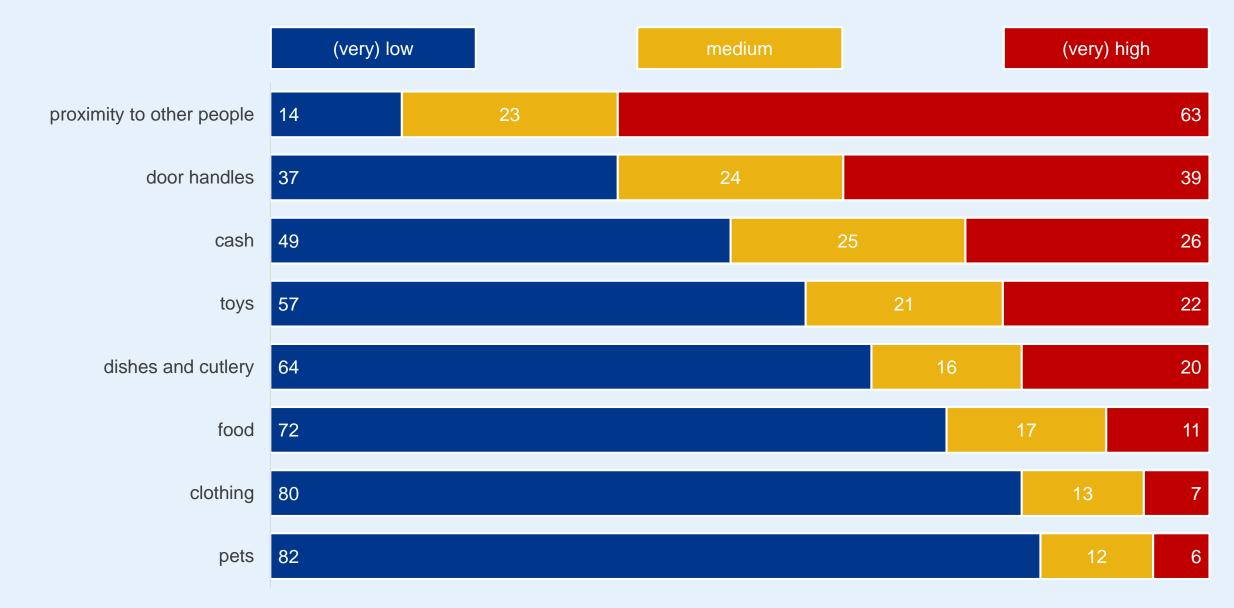
9

Figures given in percentages Basis: 978 participants



# Perceived probability of an infection

How high or low do you estimate the probability of being infected with the novel coronavirus via the following paths? (Response scale: 1 'very low' to 5 'very high')



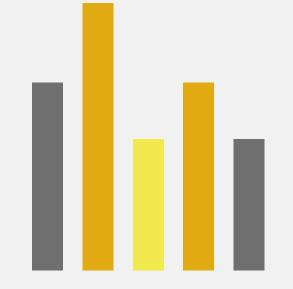
# BfR-Corona-Monitor | 17–18 August 2021

10

Figures given in percentages Basis: 939–998 participants



# **Over time**

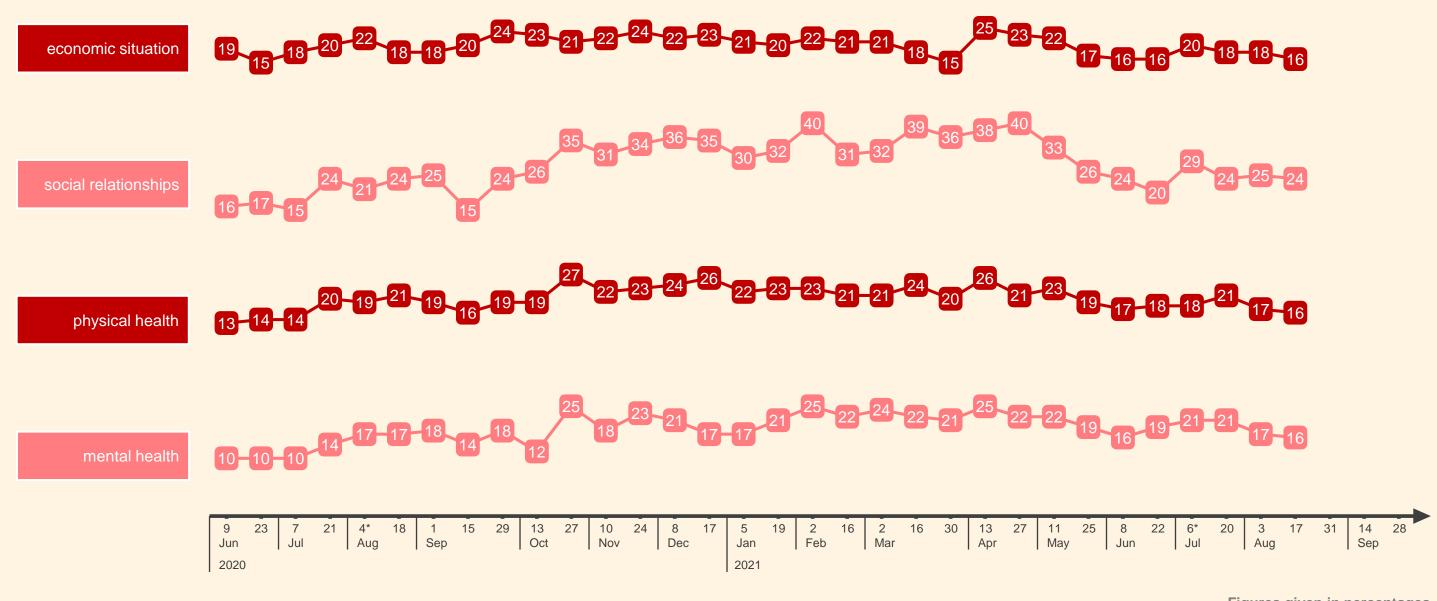


# BfR-Corona-Monitor | 17–18 August 2021



# **Concern about the impact of the novel coronavirus**

To what extent are you personally concerned or not concerned about the impact of the novel coronavirus in the following areas of life? (Response scale: 1 'not concerned at all' to 5 'very concerned') – Shown: response category '(very) concerned' (values 4 + 5)



Part of the questionnaire since 9 June 2020; survey on two (\* three) consecutive days; the first day of each survey is indicated

### BfR-Corona-Monitor | 17–18 August 2021

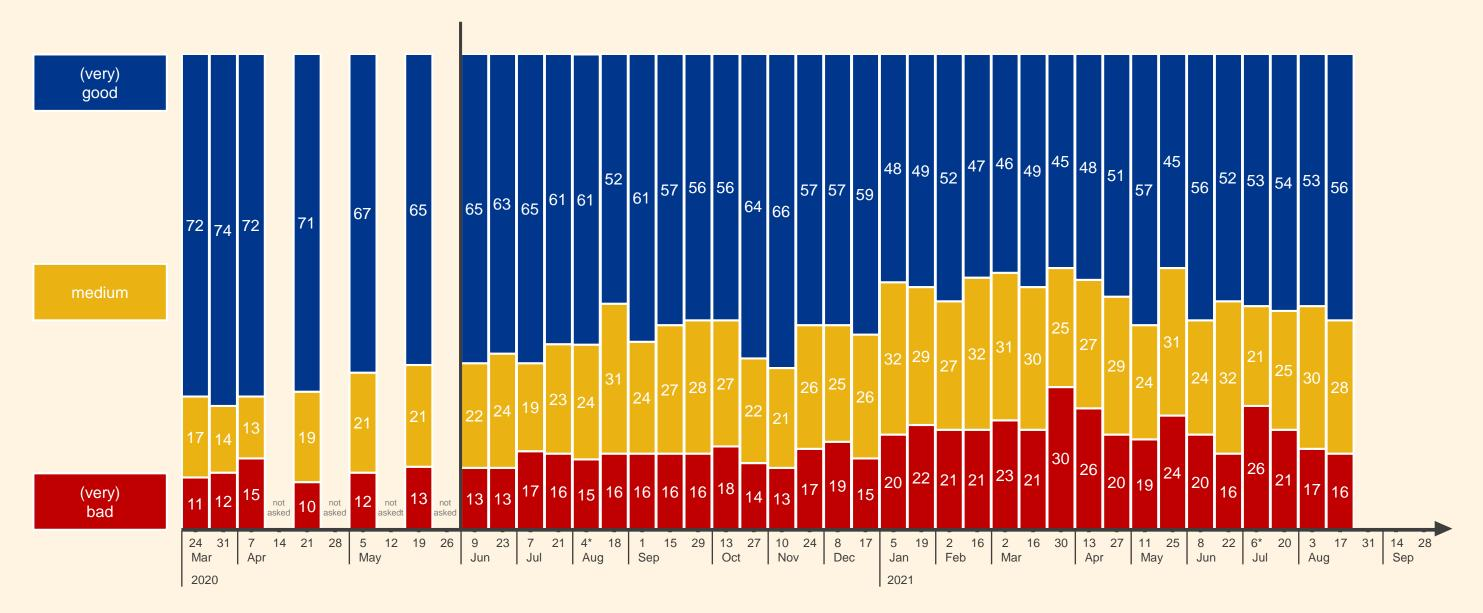
12

Figures given in percentages Basis: 980–1.035 participants



# Perceived informedness about what is happening

How well or badly do you feel informed about what is happening with the novel coronavirus? (Response scale: 1 'very bad' to 5 'very good')



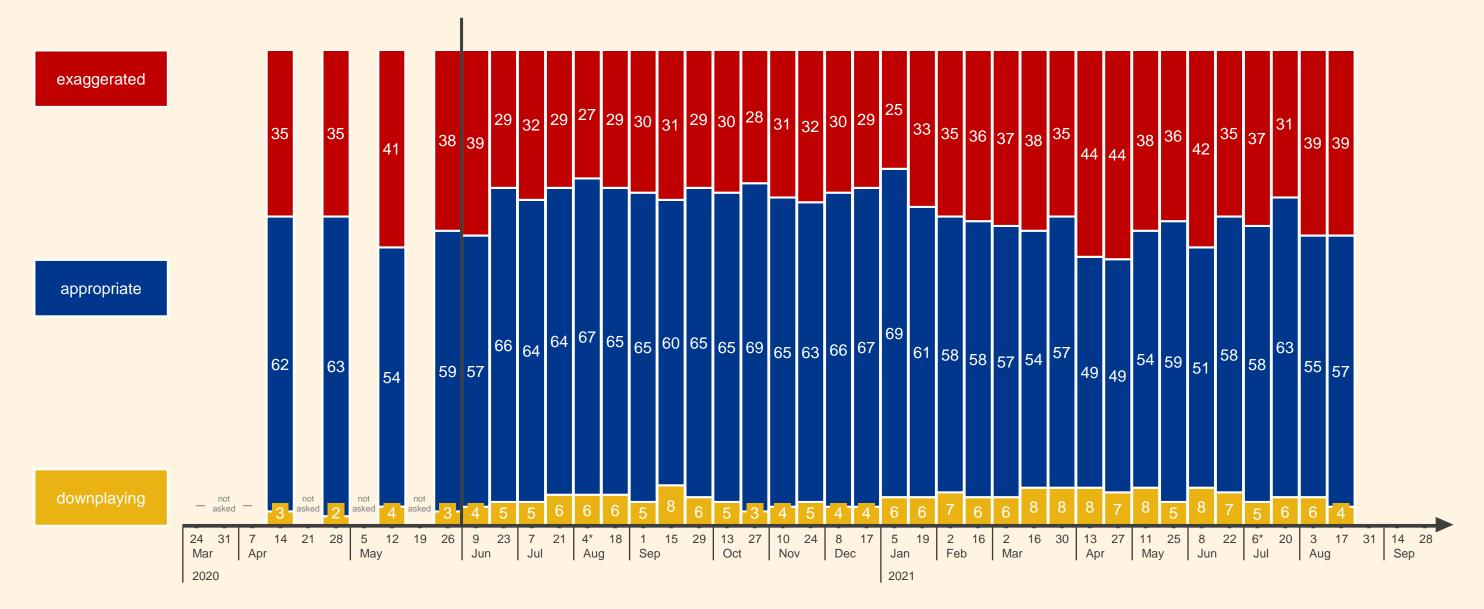
#### BfR-Corona-Monitor | 17–18 August 2021

**Figures given in percentages** Basis Mar-May: 499-510 participants Basis from Jun: 988–1.032 participants



# **Evaluation of media coverage**

How do you evaluate the overall media coverage of the novel coronavirus? (Response options: 'downplaying', 'appropriate', 'exaggerated')



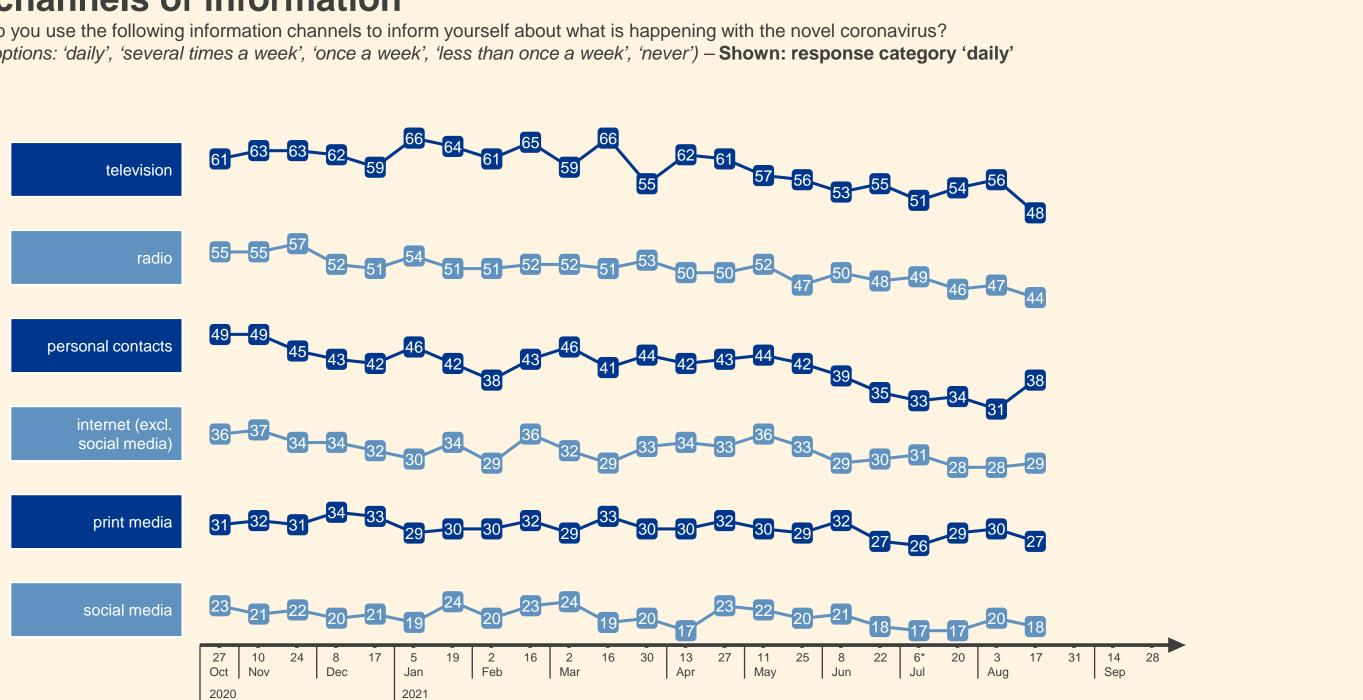
#### BfR-Corona-Monitor | 17–18 August 2021

Figures given in percentages Basis Mar-May: 480-502 participants Basis from Jun: 954–1.019 participants



# **Used channels of information**

How often do you use the following information channels to inform yourself about what is happening with the novel coronavirus? (Response options: 'daily', 'several times a week', 'once a week', 'less than once a week', 'never') – Shown: response category 'daily'



Part of the questionnaire since 27 October 2020; survey on two (\* three) consecutive days; the first day of each survey is indicated

# BfR-Corona-Monitor | 17–18 August 2021

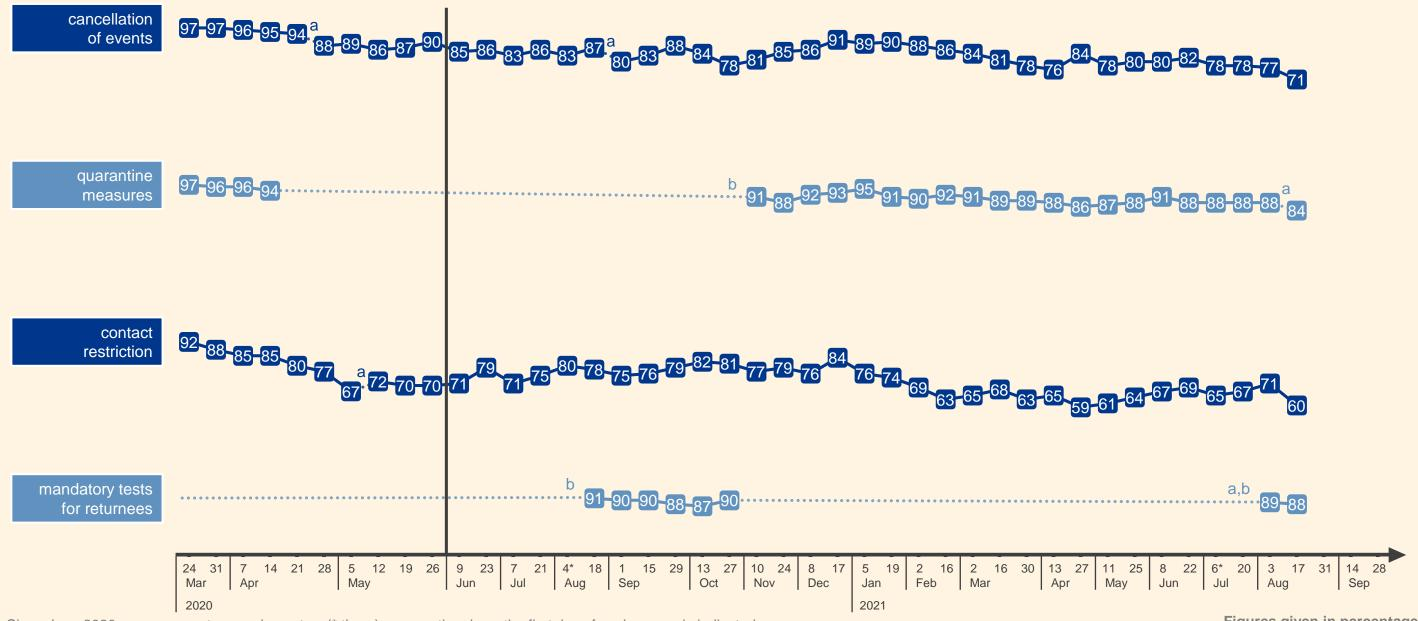
15

Figures given in percentages Basis: 983–1.024 participants



# Appropriateness of the measures for containment I

How do you evaluate the following measures to contain the spread of the novel coronavirus? (Response options: 'not appropriate', 'appropriate') – Shown: response category 'appropriate'



Since June 2020 survey every two weeks on two (\* three) consecutive days; the first day of each survey is indicated

<sup>a</sup> Wording was adapted to the current situation at the time

<sup>b</sup> Measure was added to the questionnaire (again) at the time indicated

## BfR-Corona-Monitor | 17–18 August 2021

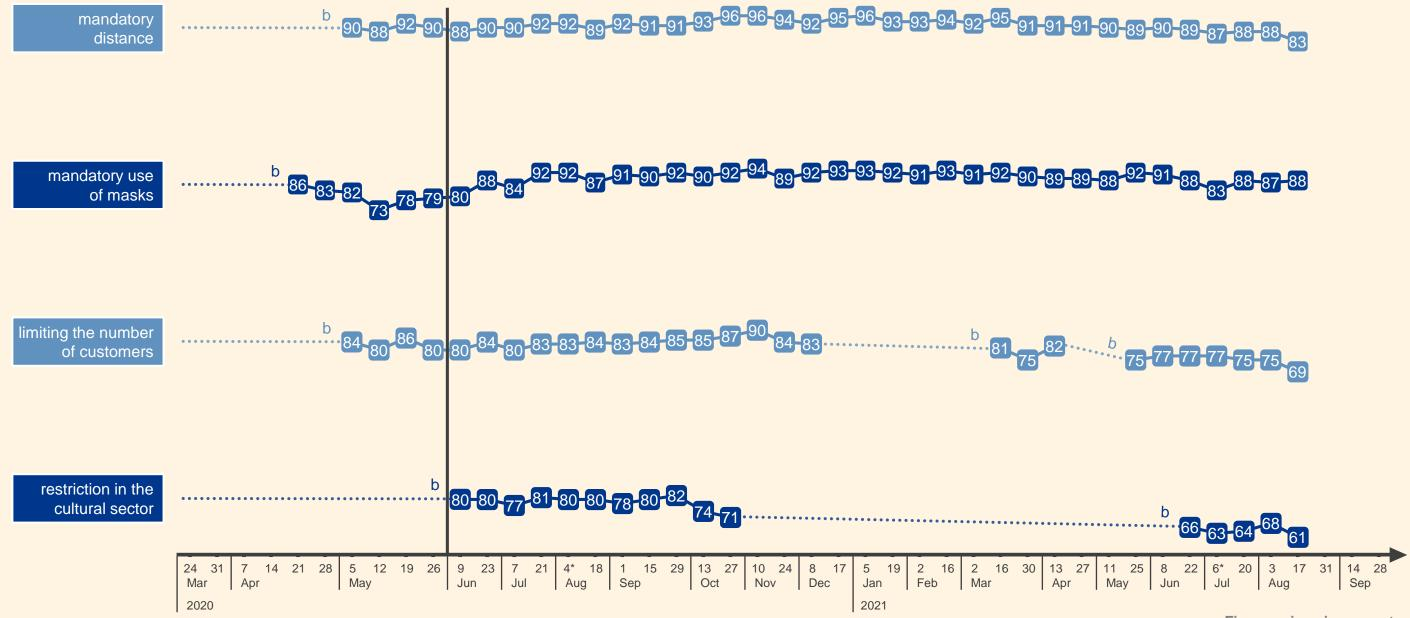
16

Figures given in percentages Basis Mar–May: 474–512 participants Basis from Jun: 916–1.031 participants



# Appropriateness of the measures for containment II

How do you evaluate the following measures to contain the spread of the novel coronavirus? (Response options: 'not appropriate', 'appropriate') – Shown: response category 'appropriate'



Since June 2020 survey every two weeks on two (\* three) consecutive days; the first day of each survey is indicated

<sup>a</sup> Wording was adapted to the current situation at the time

<sup>b</sup> Measure was added to the questionnaire (again) at the time indicated

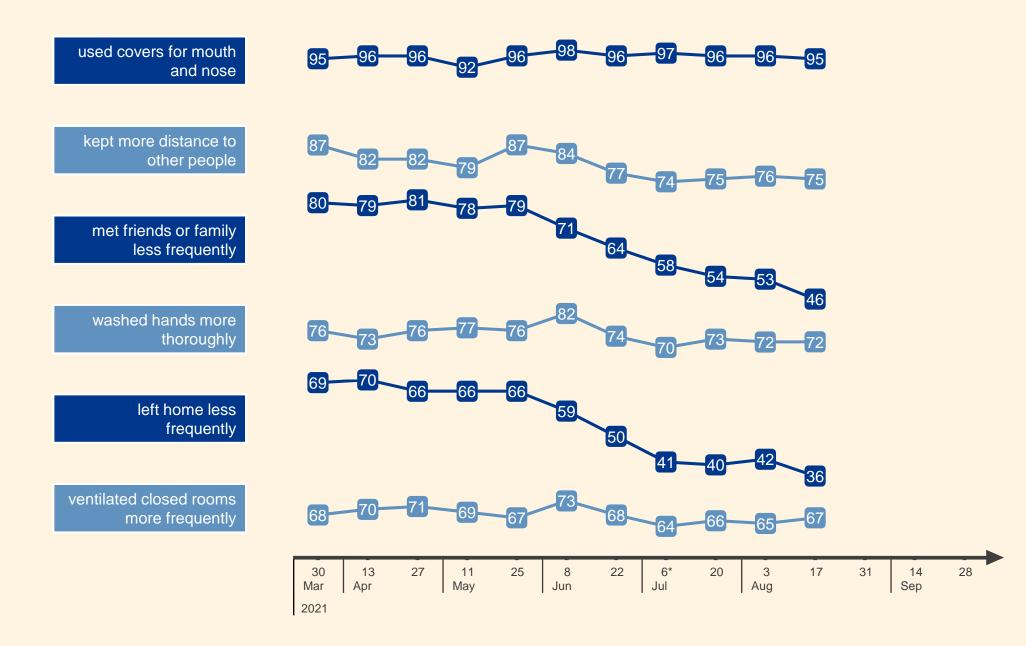
#### BfR-Corona-Monitor | 17–18 August 2021

Figures given in percentages Basis Mar–May: 474–512 participants Basis from Jun: 916–1.031 participants



# Current protective measures of the participants I

Which of the following measures have you taken within the past 2 weeks to protect yourself or others from the novel coronavirus? (multiple selection)



#### BfR-Corona-Monitor | 17–18 August 2021

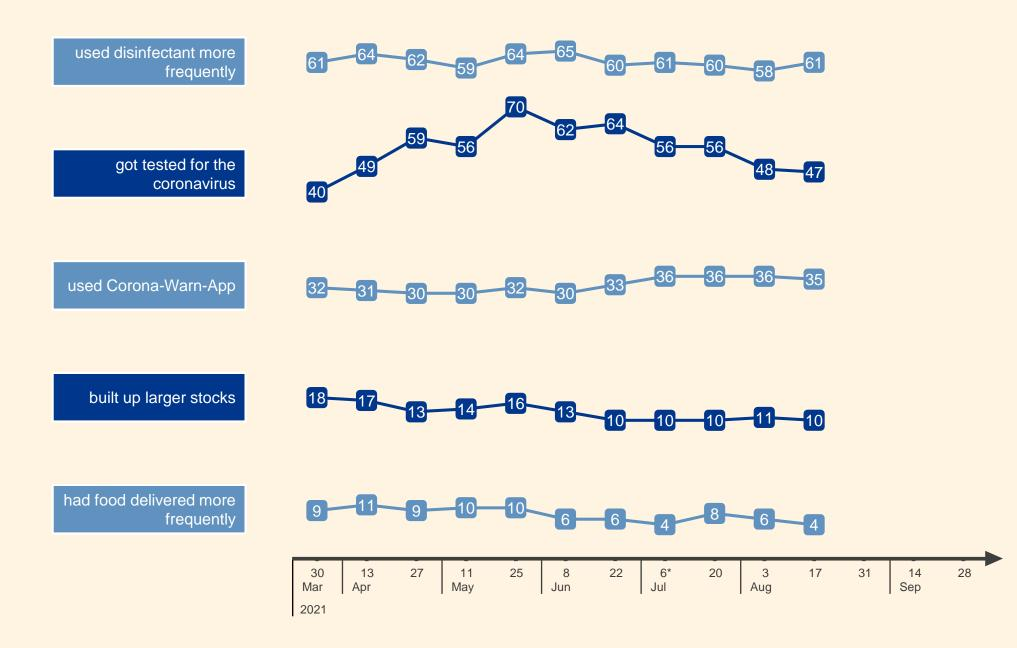
18

Figures given in percentages Basis: 983–1.016 participants



# **Current protective measures of the participants II**

Which of the following measures have you taken within the past 2 weeks to protect yourself or others from the novel coronavirus? (multiple selection)



Part of the questionnaire since 30 March 2021; survey on two (\* three) consecutive days; the first day of each survey is indicated

#### BfR-Corona-Monitor | 17–18 August 2021

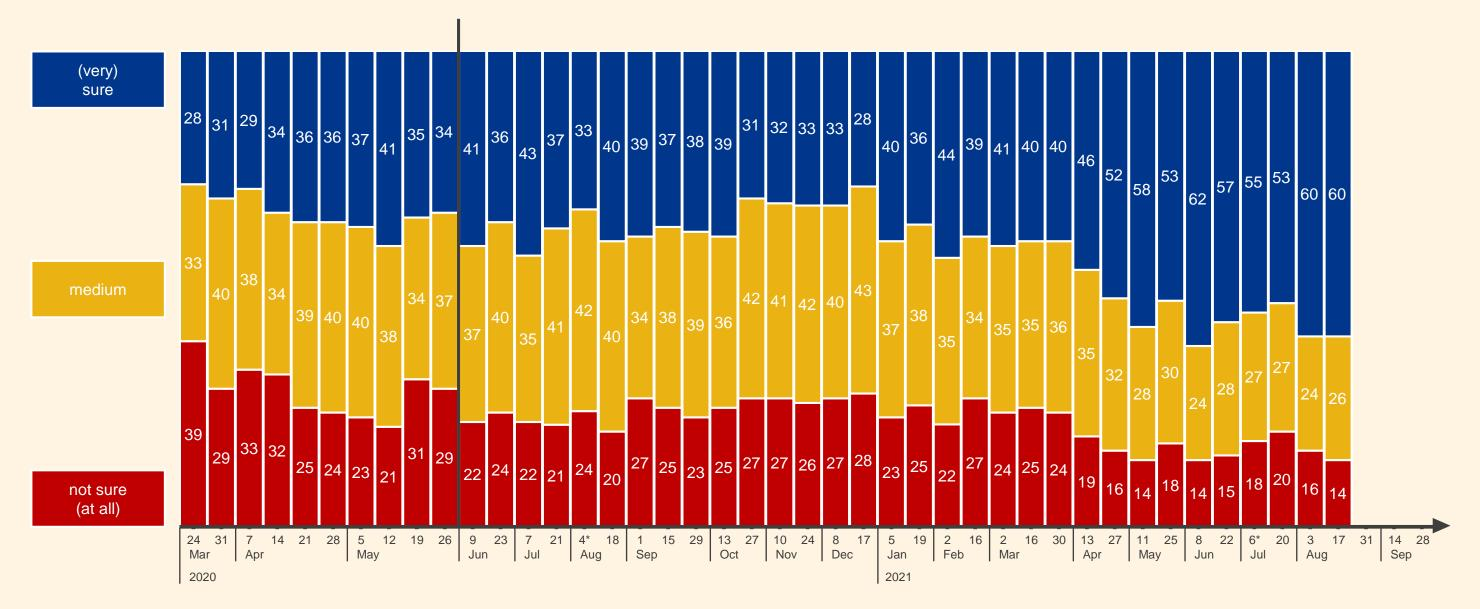
19

Figures given in percentages Basis: 983–1.016 participants



# Perceived controllability of the risk of infection

How sure are you that you can protect yourself from an infection with the novel coronavirus? (Response scale: 1 'not sure at all' to 5 'very sure')



#### BfR-Corona-Monitor | 17–18 August 2021

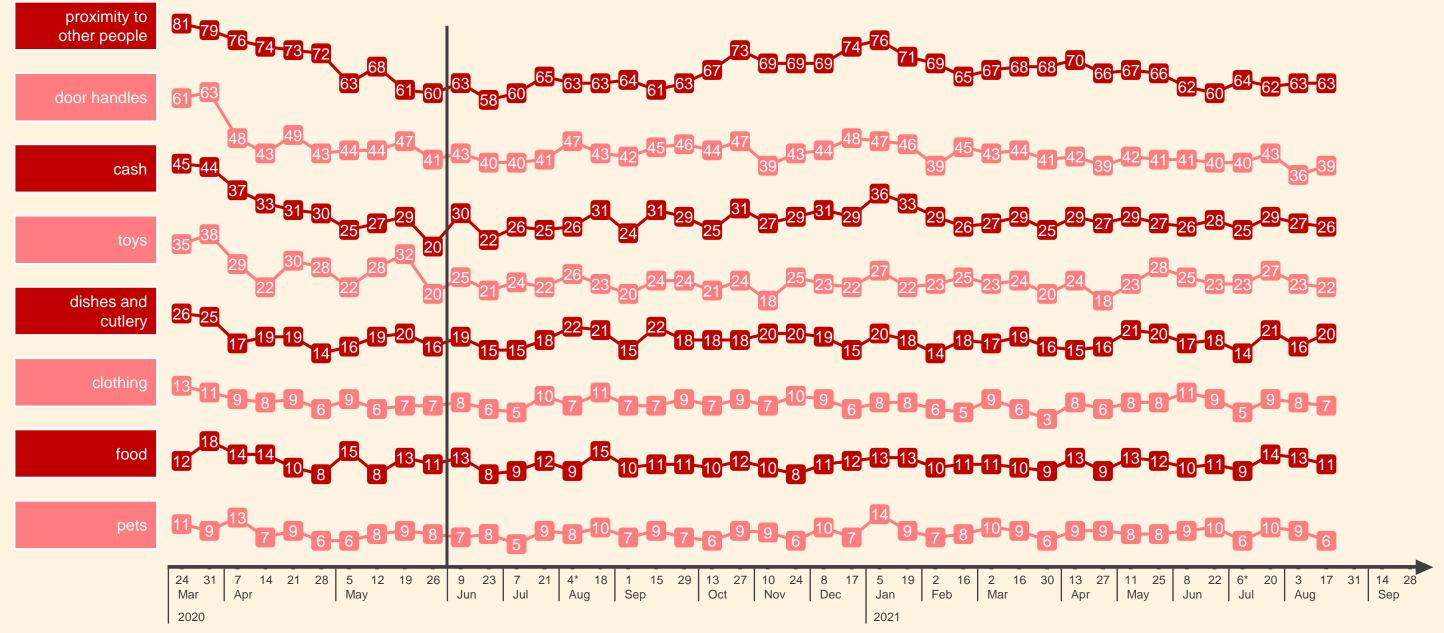
20

Figures given in percentages Basis Mar-May: 492-514 participants Basis from Jun: 973–1.017 participants



# Perceived probability of an infection

How high or low do you estimate the probability of being infected with the novel coronavirus via the following paths? (Response scale: 1 'very low' to 5 'very high') – Shown: response category '(very) high' (values 4 + 5)



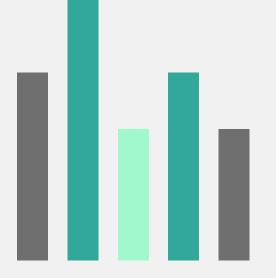
#### BfR-Corona-Monitor | 17–18 August 2021

21

Figures given in percentages Basis Mar-May: 470-511 participants Basis from Jun: 895–1.030 participants



# Age groups

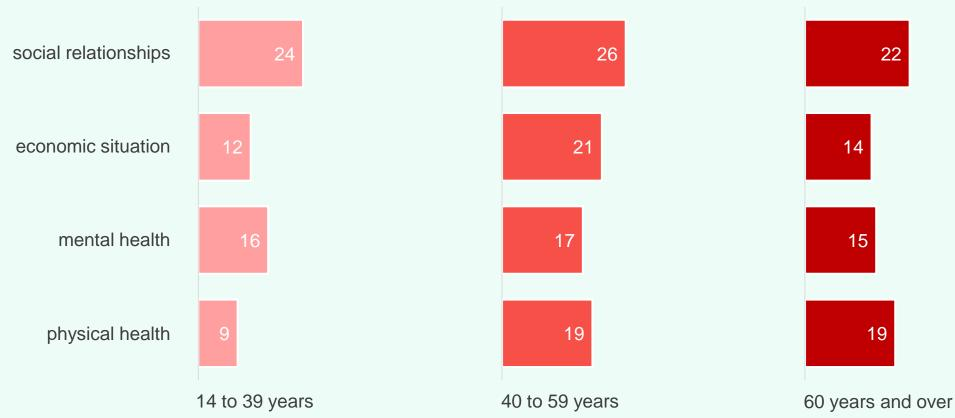


### BfR-Corona-Monitor | 17–18 August 2021



# **Concern about the impact of the novel coronavirus**

To what extent are you personally concerned or not concerned about the impact of the novel coronavirus in the following areas of life? (Response scale: 1 'not concerned at all' to 5 'very concerned') – Shown: response category '(very) concerned' (values 4 + 5)



#### BfR-Corona-Monitor | 17–18 August 2021

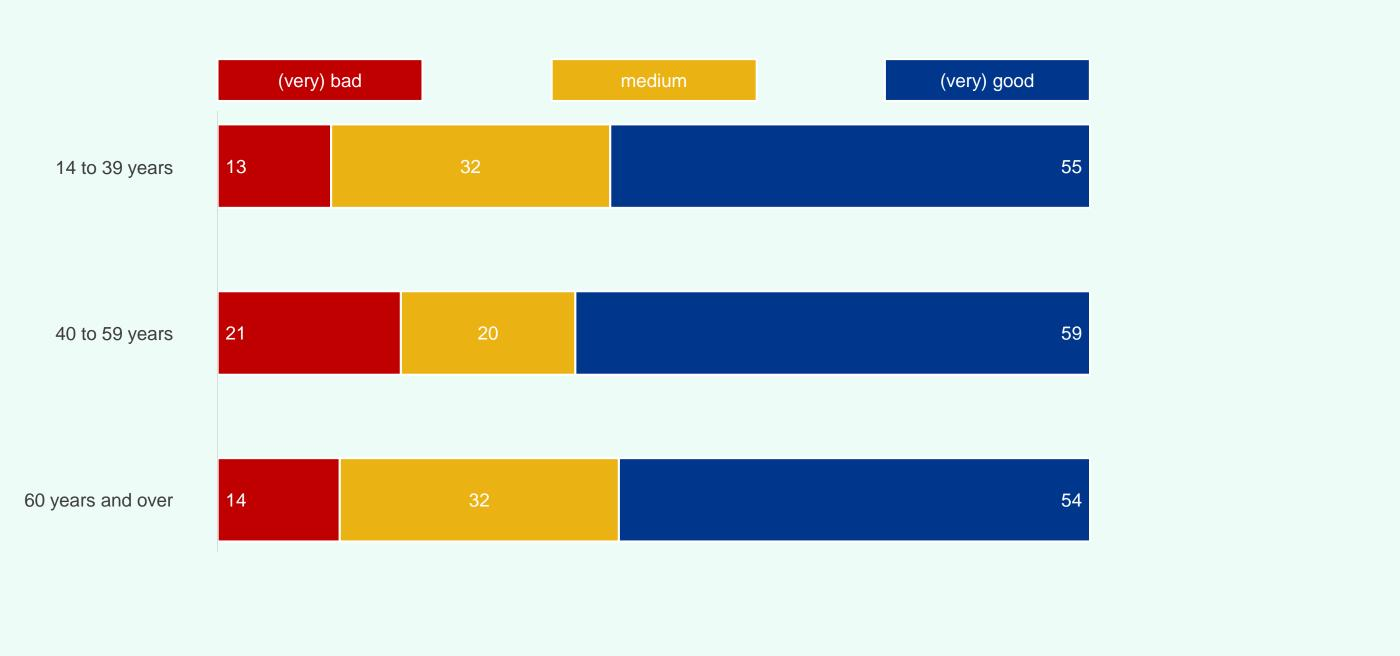
23

Figures given in percentages Basis: 306–349 participants in corresponding age group



# Perceived informedness about what is happening

How well or badly do you feel informed about what is happening with the novel coronavirus? (Response scale: 1 'very bad' to 5 'very good')



## BfR-Corona-Monitor | 17–18 August 2021

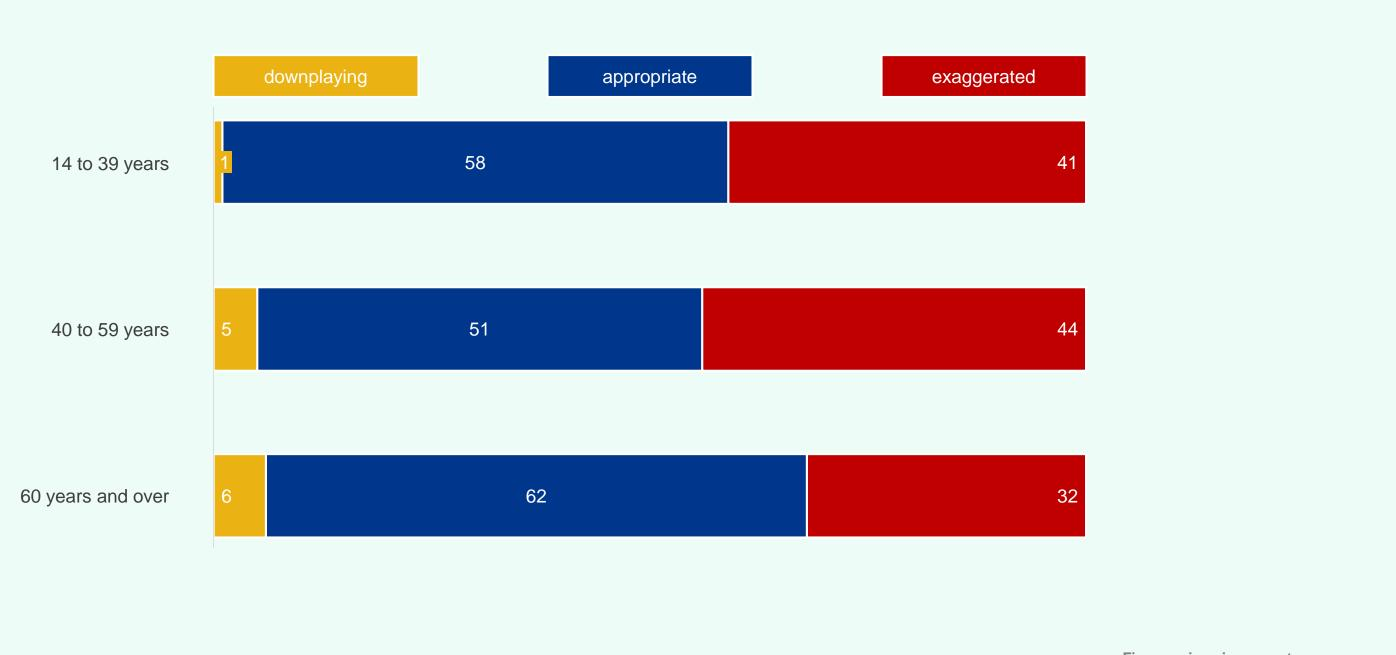
24

Figures given in percentages Basis: 305–349 participants in corresponding age group



# **Evaluation of media coverage**

How do you evaluate the overall media coverage of the novel coronavirus? (Response options: 'downplaying', 'appropriate', 'exaggerated')



## BfR-Corona-Monitor | 17–18 August 2021

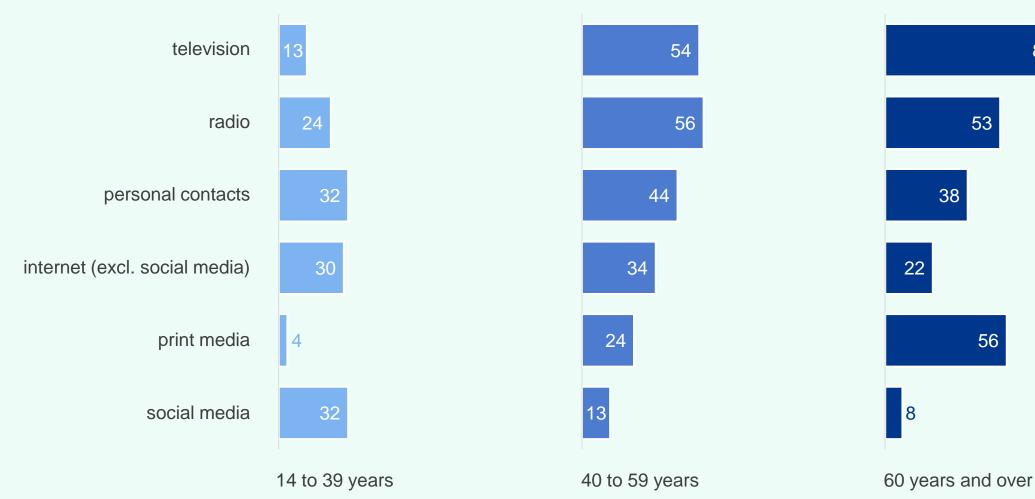
25

Figures given in percentages Basis: 309–347 participants in corresponding age group



# **Used channels of information**

How often do you use the following information channels to inform yourself about what is happening with the novel coronavirus? (Response options: 'daily', 'several times a week', 'once a week', 'less than once a week', 'never') - Shown: response category 'daily'



### BfR-Corona-Monitor | 17–18 August 2021

26

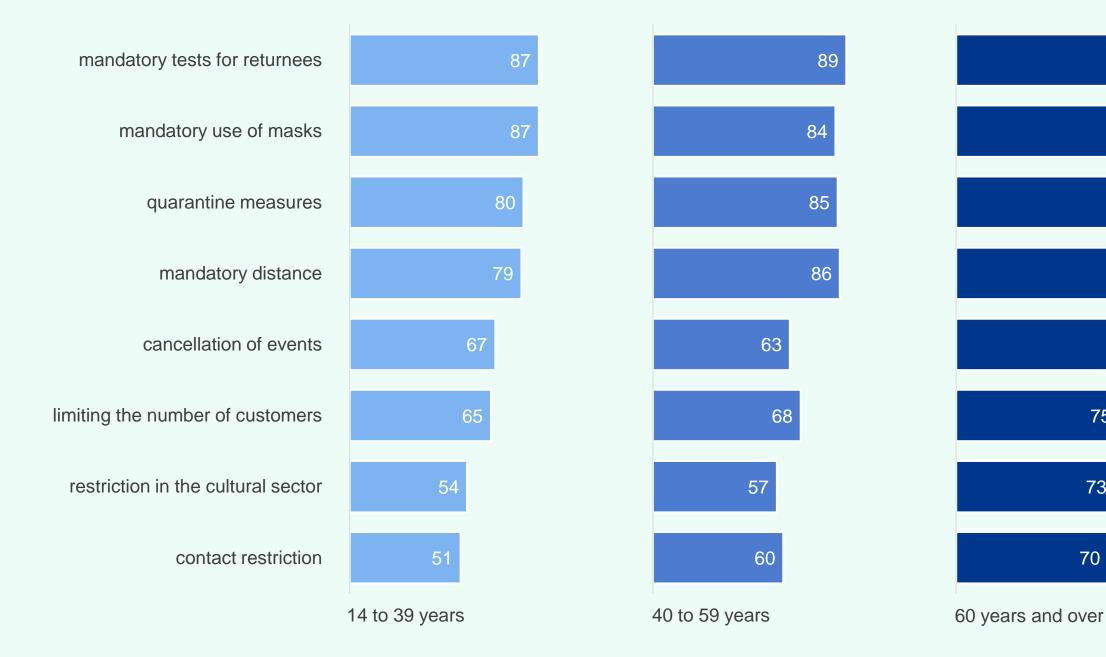
81

Figures given in percentages Basis: 308–349 participants in corresponding age group




# **Appropriateness of the measures for containment**

How do you evaluate the following measures to contain the spread of the novel coronavirus? (Response options: 'not appropriate', 'appropriate') – Shown: response category 'appropriate'



# BfR-Corona-Monitor | 17–18 August 2021

27

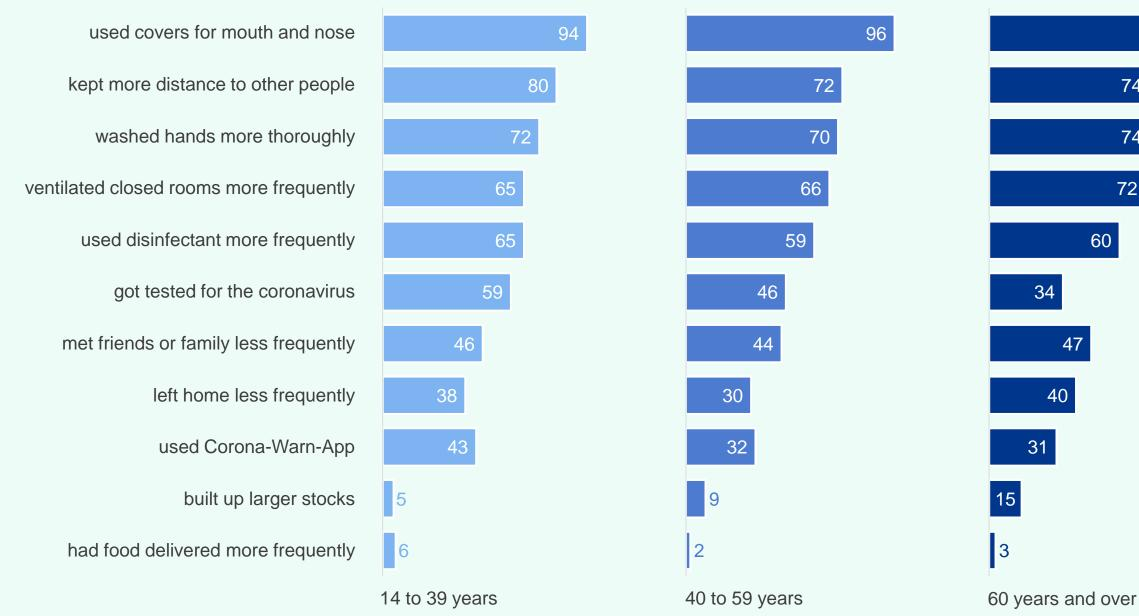


Figures given in percentages Basis: 293–349 participants in corresponding age group




# **Current protective measures of the participants**

Which of the following measures have you taken within the past 2 weeks to protect yourself or others from the novel coronavirus? (multiple selection)



# BfR-Corona-Monitor | 17–18 August 2021

28



Figures given in percentages Basis: 309–345 participants in corresponding age group



# Perceived controllability of the risk of infection

How sure are you that you can protect yourself from an infection with the novel coronavirus? (Response scale: 1 'not sure at all' to 5 'very sure')



#### BfR-Corona-Monitor | 17–18 August 2021

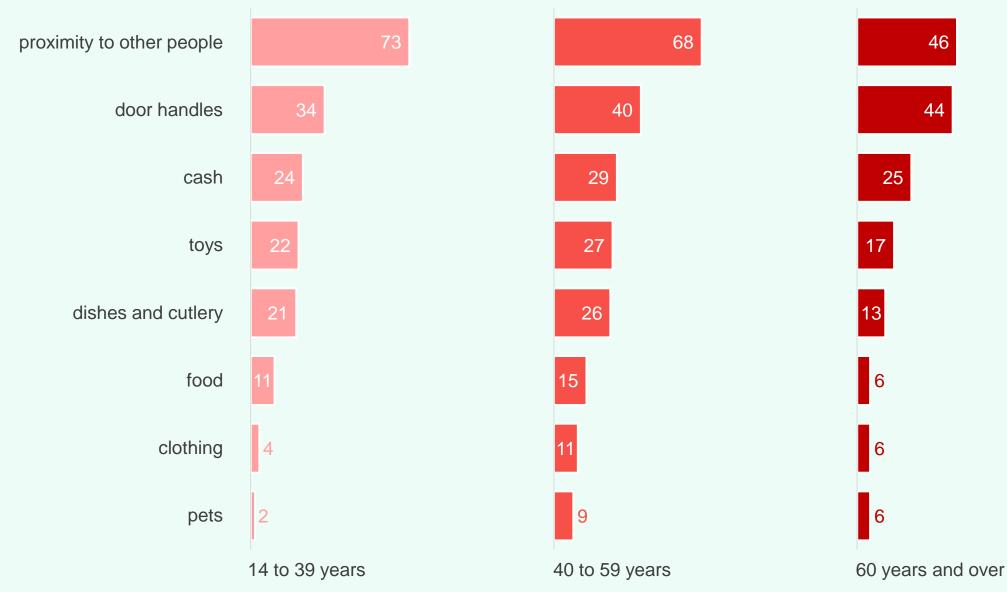
29

Figures given in percentages Basis: 302–341 participants in corresponding age group



# Perceived probability of an infection

How high or low do you estimate the probability of being infected with the novel coronavirus via the following paths? (Response scale: 1 'very low' to 5 'very high') – Shown: response category '(very) high' (values 4 + 5)



#### BfR-Corona-Monitor | 17–18 August 2021

30

Figures given in percentages Basis: 267–349 participants in corresponding age group



#### Dates and sample sizes of the survey

24 Mar	510 participants	18–19 Aug	1.033 participants	16–17 Mar
31 Mar	500 participants	01–02 Sep	1.013 participants	30–31 Mar
07 Apr	510 participants	15–16 Sep	1.026 participants	13–14 Apr
14 Apr	515 participants	29–30 Sep	1.012 participants	27–28 Apr
21 Apr	505 participants	13–14 Oct	1.015 participants	11–12 May
28 Apr	503 participants	27–28 Oct	1.006 participants	25–26 May
05 May	504 participants	10–11 Nov	1.009 participants	08–09 Jun
12 May	510 participants	24–25 Nov	1.018 participants	22–23 Jun
19 May	509 participants	08–09 Dec	1.004 participants	06–08 Jul
26 May	510 participants	17–18 Dec	1.010 participants	20–21 Jul
09–10 Jun	1.015 participants	05–06 Jan	1.017 participants	03–04 Aug
23–24 Jun	1.037 participants	19–20 Jan	1.018 participants	17–18 Aug
07–08 Jul	1.011 participants	02–03 Feb	1.004 participants	
21–22 Jul	1.037 participants	16–17 Feb	997 participants	
04–06 Aug	1.024 participants	02–03 Mar	1.014 participants	

# BfR-Corona-Monitor | 17–18 August 2021

31

- 1.012 participants
- 1.008 participants
- 1.007 participants
- 1.024 participants
- 1.023 participants
- 1.006 participants
- 1.010 participants
- 1.005 participants
- 1.002 participants
- 1.012 participants
- 1.007 participants
- 1.010 participants



#### How were the data collected?

Statistical population:	German-speaking population ages 14 years and over in private housel Federal Republic of Germany
Sampling:	Samples drawn at random from land line and mobile telephone numbe include telephone numbers not listed in directories (in line with standar Association of German Market Research Institutes – ADM)
Data weighting:	Data was weighted according to gender, education, age, employment, German federal state to guarantee representativeness
Method:	Telephone interview (CATI omnibus survey, Dual Frame)
Presentation of results:	All figures given in percentages, rounding differences are possible, only were included (response option 'don't know' was excluded from all ana
Conducted by:	Kantar GmbH

#### BfR-Corona-Monitor | 17–18 August 2021

holds in the

ers which can also rds set by the

size of city and

ly valid responses alyses)



#### About the BfR

Do nanoparticles promote the occurrence of allergies? Does apple juice contain too much aluminium? The German Federal Institute for Risk Assessment, or BfR for short, is responsible for answering questions on all aspects of the health assessment of foods and feeds, consumer products and chemicals. Through its work, it makes a decisive contribution towards ensuring that food, products and the use of chemicals have become safer in Germany.

The Institute's main tasks comprise the assessment of existing health risks and identification of new ones, the development of recommendations to limit risks and the transparent communication of this process. This work results in the scientific advice given to political decision makers. To help with the strategic alignment of its risk communication, the BfR conducts its own research in the field of risk perception. The Institute is independent in its scientific assessments, research and communication. The BfR belongs to the portfolio of the Federal Ministry of Food and Agriculture (BMEL).



More information at: www.bfr.bund.de/en

COVID-19/coronavirus: > A-Z Index > C > COVID-19/corona

### BfR-Corona-Monitor | 17–18 August 2021

#### Imprint BfR-Corona-Monitor | 17–18 August 2021 (corrected version from 8 September 2021)

Publisher: German Federal Institute for Risk Assessment (BfR) Max-Dohrn-Straße 8–10 10589 Berlin bfr@bfr.bund.de www.bfr.bund.de/en

Photo: mathisworks/GettyImages

Use of the results published here is possible with mention of the source 'BfR-Corona-Monitor | 17–18 August 2021'. This text version is a translation of the original German text, which is the only legally binding version.

#### **German Federal Institute for Risk Assessment**

Max-Dohrn-Straße 8–10 10589 Berlin GERMANY

Phone +40 30 18412-0 Fax +49 30 18412-99099 bfr@bfr.bund.de www.bfr.bund.de/en



Bundesinstitut für Risikobewertung