



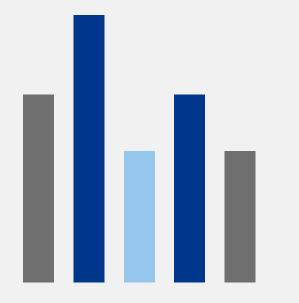
Bundesinstitut für Risikobewertung

BfR Corona **MONITOR**

20–21 July 2021



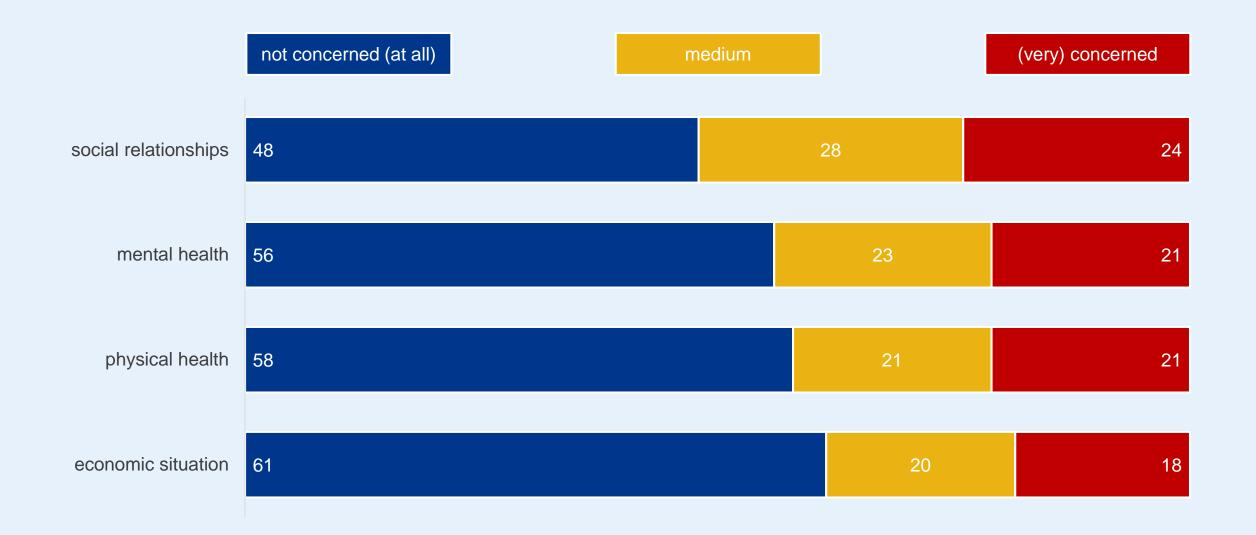
Current week





Concern about the impact of the novel coronavirus

To what extent are you personally concerned or not concerned about the impact of the novel coronavirus in the following areas of life? (Response scale: 1 'not concerned at all' to 5 'very concerned')



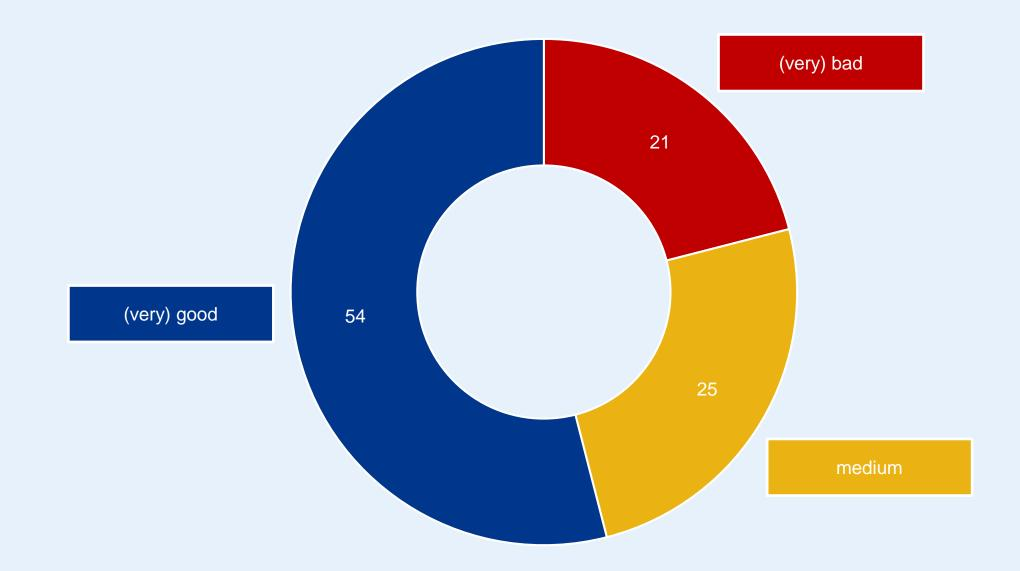
BfR-Corona-Monitor | 20–21 July 2021

Figures given in percentages Basis: 988–1.006 participants



Perceived informedness about what is happening

How well or badly do you feel informed about what is happening with the novel coronavirus? (Response scale: 1 'very bad' to 5 'very good')



BfR-Corona-Monitor | 20–21 July 2021

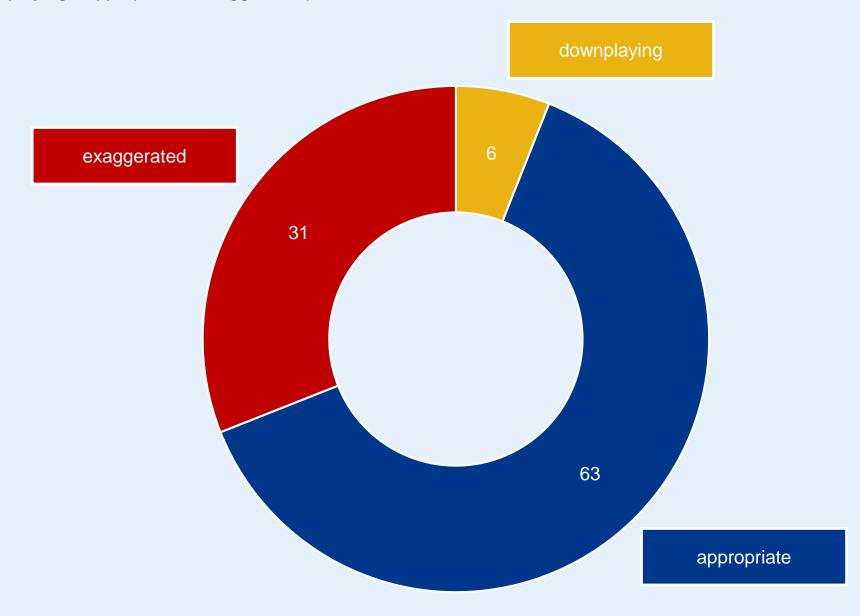
4

Figures given in percentages Basis: 1.001 participants



Evaluation of media coverage

How do you evaluate the overall media coverage of the novel coronavirus? (Response options: 'downplaying', 'appropriate', 'exaggerated')



BfR-Corona-Monitor | 20–21 July 2021

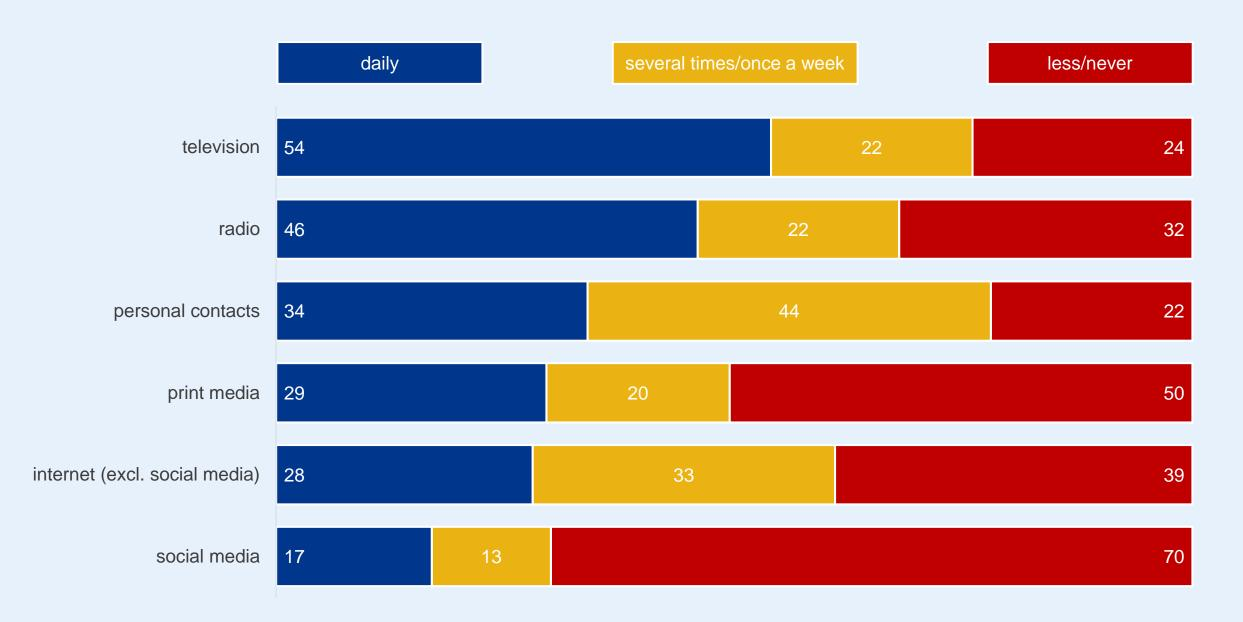
5

Figures given in percentages Basis: 978 participants



Used channels of information

How often do you use the following information channels to inform yourself about what is happening with the novel coronavirus? (Response options: 'daily', 'several times a week', 'once a week', 'less than once a week', 'never')



BfR-Corona-Monitor | 20–21 July 2021

6

Figures given in percentages Basis: 1.005–1.012 participants



Appropriateness of the measures for containment

How do you evaluate the following measures to contain the spread of the novel coronavirus? (Response options: 'not appropriate', 'appropriate')



BfR-Corona-Monitor | 20–21 July 2021

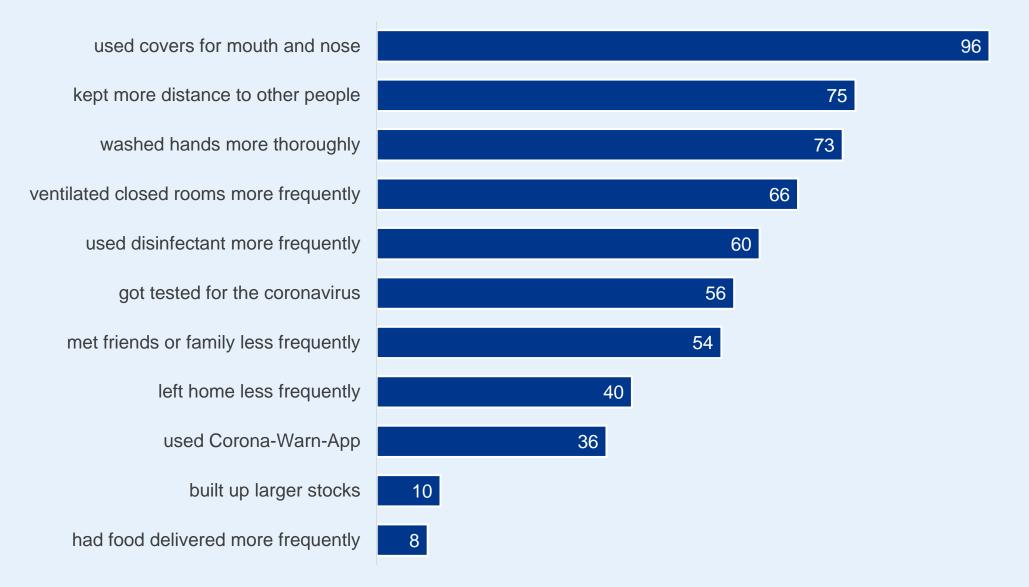
7

Figures given in percentages Basis: 967–1.007 participants



Current protective measures of the participants

Which of the following measures have you taken within the past 2 weeks to protect yourself or others from the novel coronavirus? (multiple selection)



BfR-Corona-Monitor | 20–21 July 2021

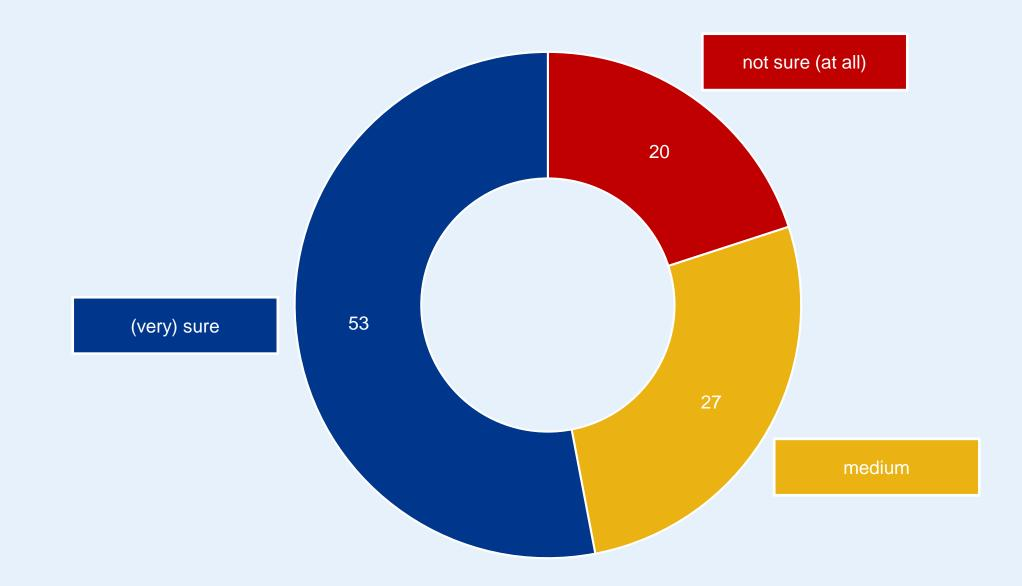
8

Figures given in percentages Basis: 1.004 participants



Perceived controllability of the risk of infection

How sure are you that you can protect yourself from an infection with the novel coronavirus? (Response scale: 1 'not sure at all' to 5 'very sure')



BfR-Corona-Monitor | 20–21 July 2021

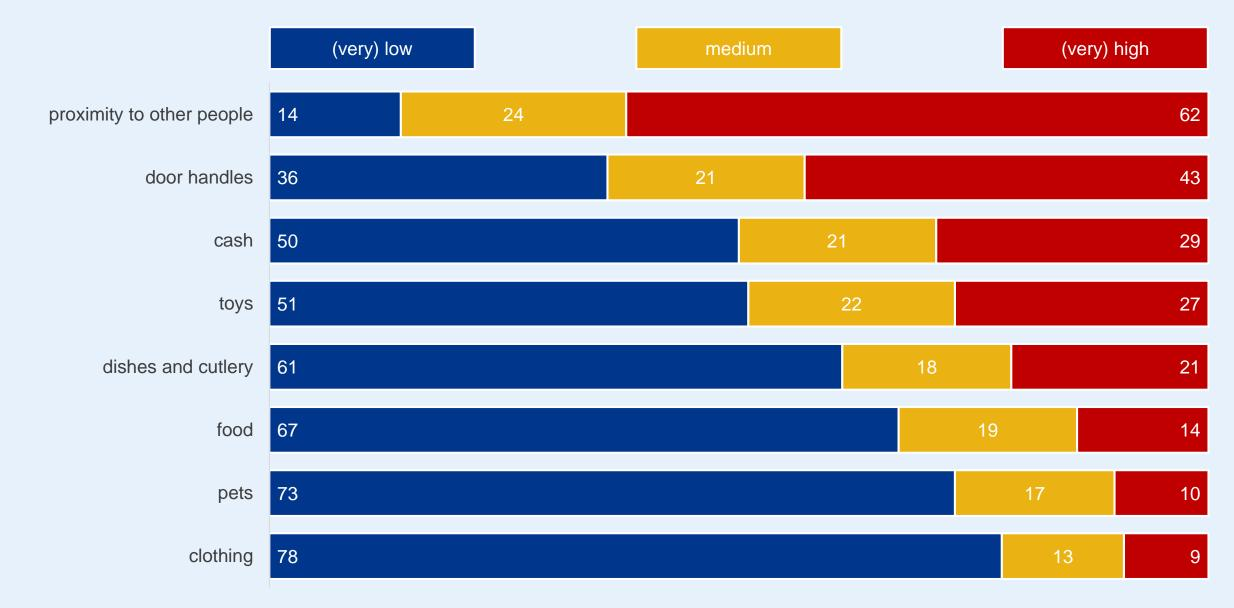
9

Figures given in percentages Basis: 986 participants



Perceived probability of an infection

How high or low do you estimate the probability of being infected with the novel coronavirus via the following paths? (Response scale: 1 'very low' to 5 'very high')



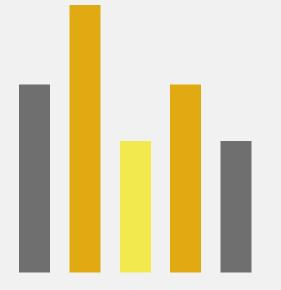
BfR-Corona-Monitor | 20–21 July 2021

10

Figures given in percentages Basis: 942–996 participants



Over time

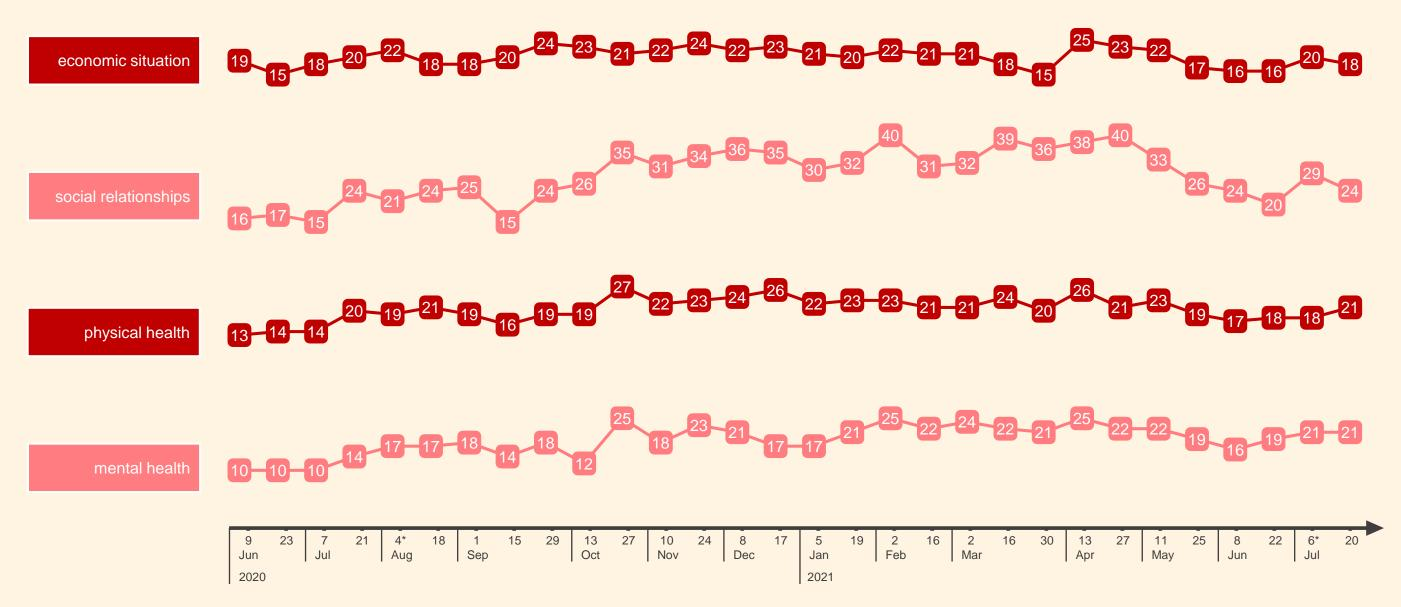


BfR-Corona-Monitor | 20–21 July 2021



Concern about the impact of the novel coronavirus

To what extent are you personally concerned or not concerned about the impact of the novel coronavirus in the following areas of life? (Response scale: 1 'not concerned at all' to 5 'very concerned') – Shown: response category '(very) concerned' (values 4 + 5)



BfR-Corona-Monitor | 20–21 July 2021

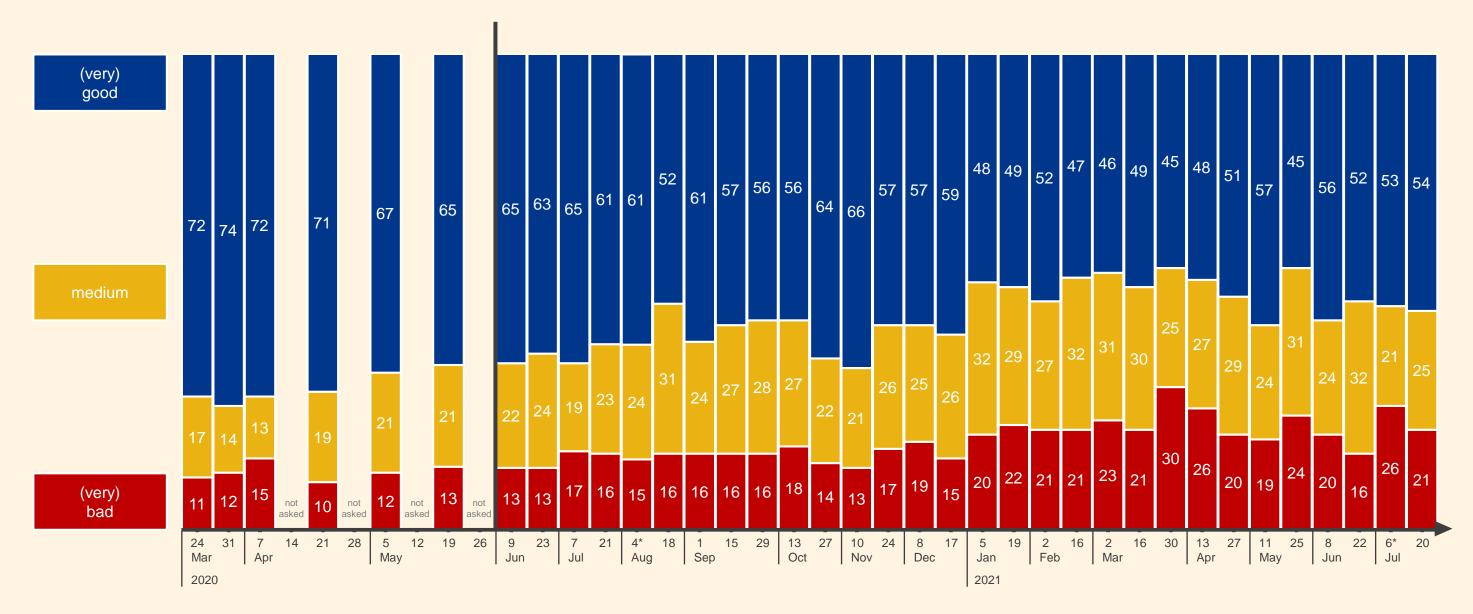
12

Figures given in percentages Basis: 980–1.035 participants



Perceived informedness about what is happening

How well or badly do you feel informed about what is happening with the novel coronavirus? (Response scale: 1 'very bad' to 5 'very good')



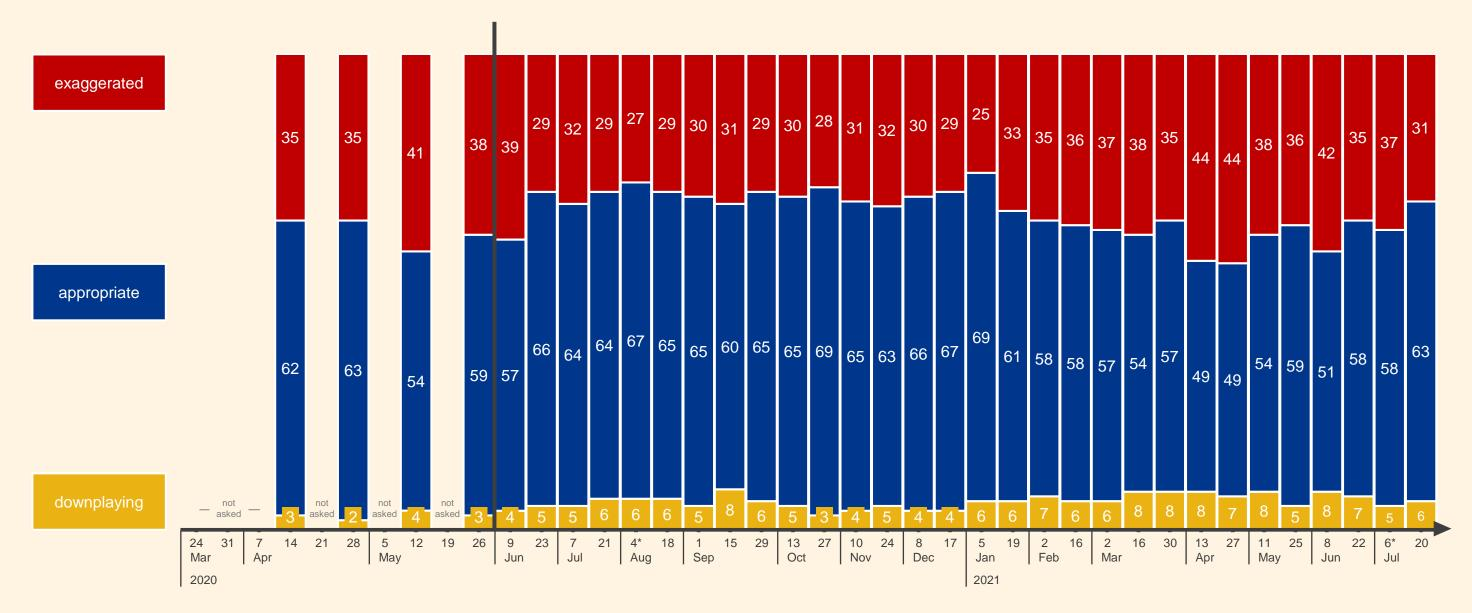
BfR-Corona-Monitor | 20–21 July 2021

Figures given in percentages Basis Mar-May: 499-510 participants Basis from Jun: 988–1.032 participants



Evaluation of media coverage

How do you evaluate the overall media coverage of the novel coronavirus? (Response options: 'downplaying', 'appropriate', 'exaggerated')



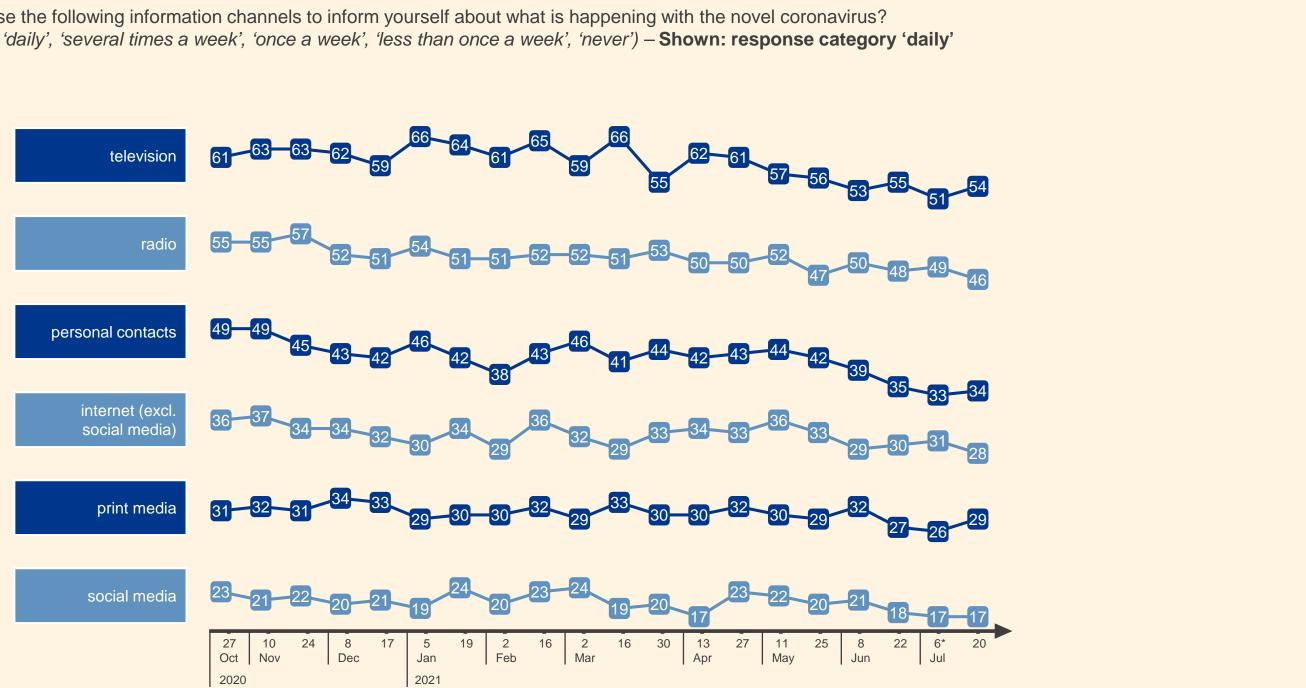
BfR-Corona-Monitor | 20–21 July 2021

Figures given in percentages Basis Mar-May: 480-502 participants Basis from Jun: 954–1.019 participants



Used channels of information

How often do you use the following information channels to inform yourself about what is happening with the novel coronavirus? (Response options: 'daily', 'several times a week', 'once a week', 'less than once a week', 'never') – Shown: response category 'daily'



Part of the questionnaire since 27 October 2020; survey on two (* three) consecutive days; the first day of each survey is indicated

BfR-Corona-Monitor | 20–21 July 2021

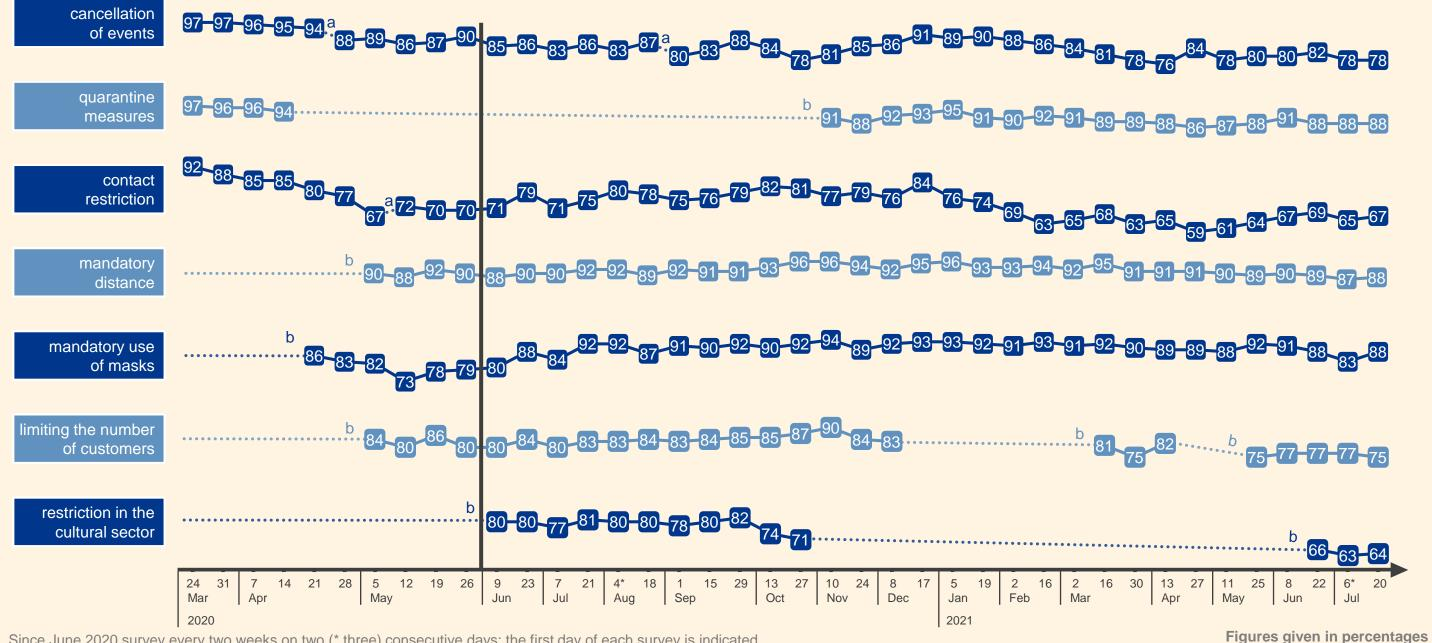


Figures given in percentages Basis: 983–1.024 participants



Appropriateness of the measures for containment

How do you evaluate the following measures to contain the spread of the novel coronavirus? (Response options: 'not appropriate', 'appropriate') – Shown: response category 'appropriate'



Since June 2020 survey every two weeks on two (* three) consecutive days; the first day of each survey is indicated

^a Wording was adapted to the current situation at the time

^b Measure was added to the questionnaire (again) at the time indicated

BfR-Corona-Monitor | 20–21 July 2021

16

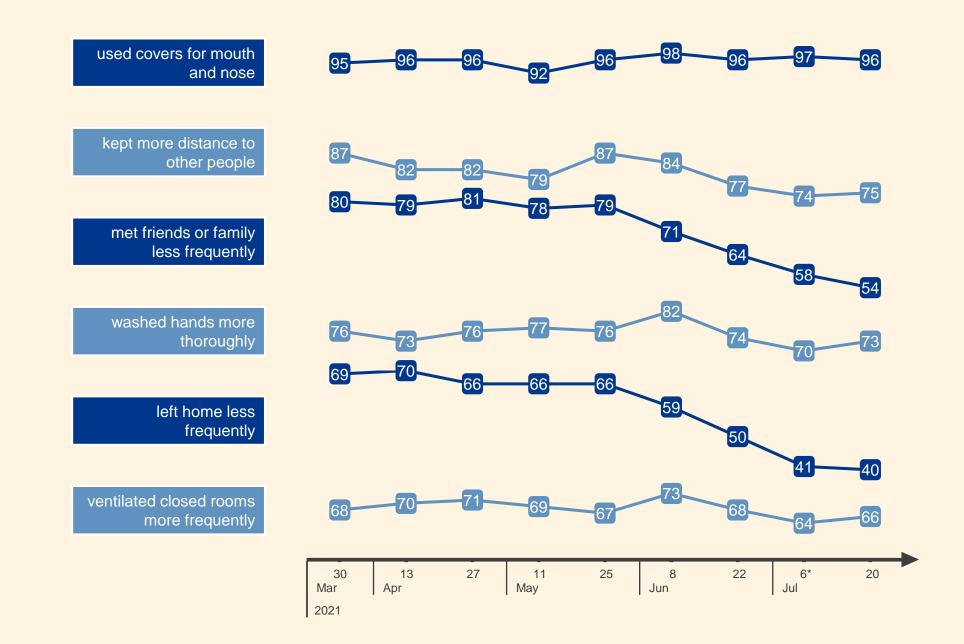
Basis Mar–May: 474–512 participants Basis from Jun: 916–1.031 participants





Current protective measures of the participants I

Which of the following measures have you taken within the past 2 weeks to protect yourself or others from the novel coronavirus? (multiple selection)



Part of the questionnaire since 30 March 2021; survey on two (* three) consecutive days; the first day of each survey is indicated

BfR-Corona-Monitor | 20–21 July 2021

17

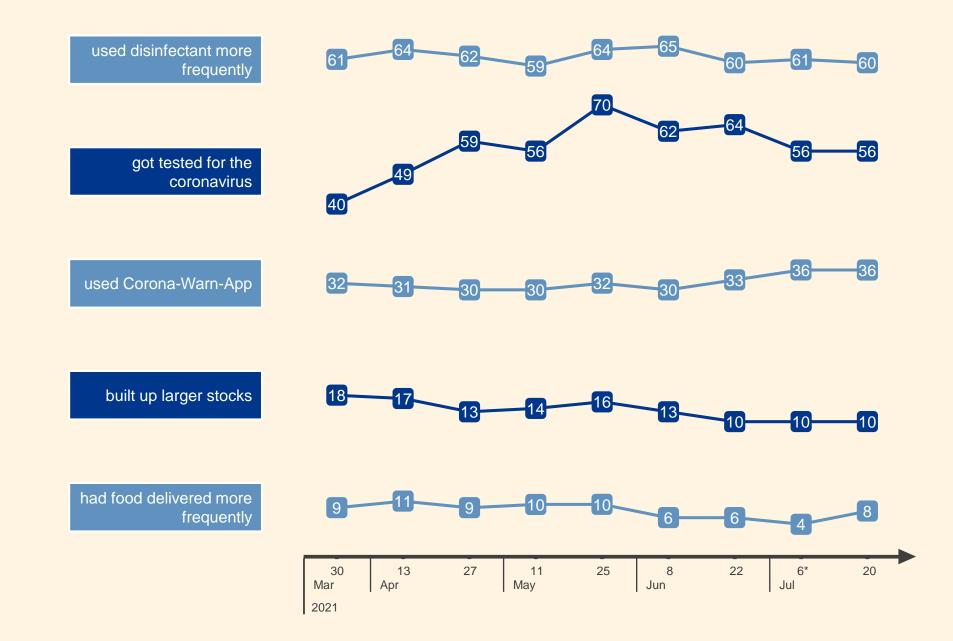
Figures given in percentages Basis: 983–1.016 participants





Current protective measures of the participants II

Which of the following measures have you taken within the past 2 weeks to protect yourself or others from the novel coronavirus? (multiple selection)



BfR-Corona-Monitor | 20–21 July 2021

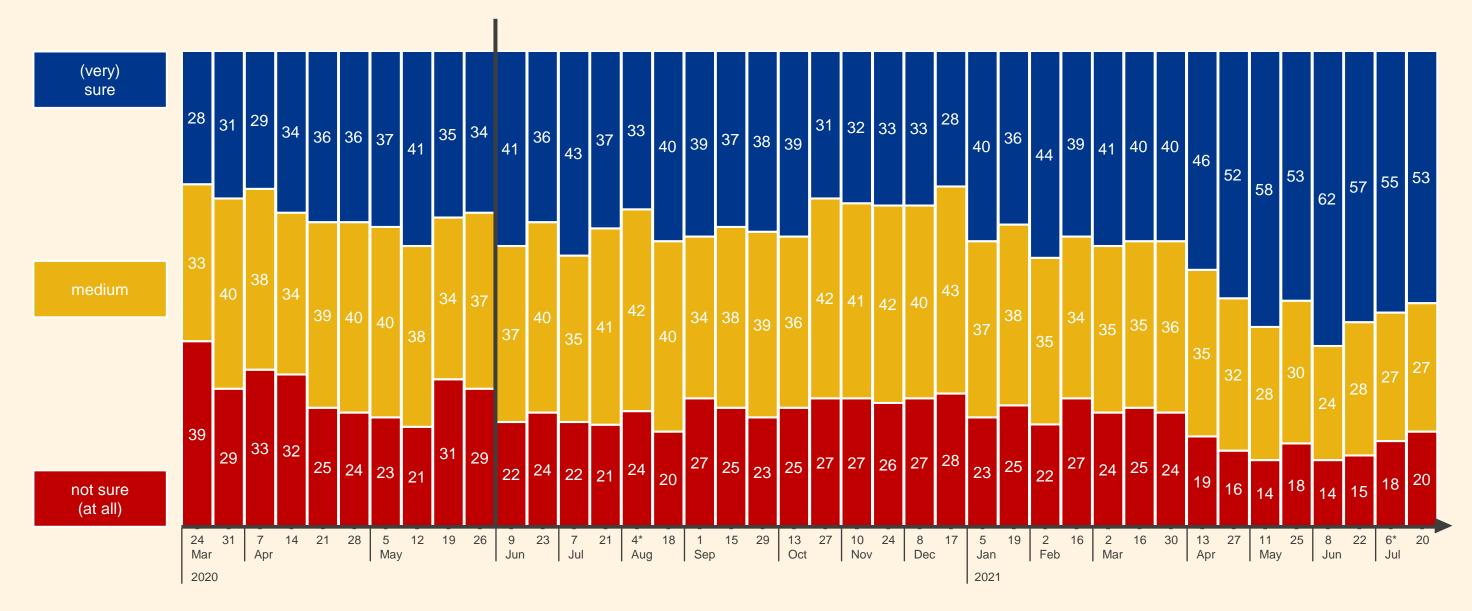
18

Figures given in percentages Basis: 983–1.016 participants



Perceived controllability of the risk of infection

How sure are you that you can protect yourself from an infection with the novel coronavirus? (Response scale: 1 'not sure at all' to 5 'very sure')



BfR-Corona-Monitor | 20–21 July 2021

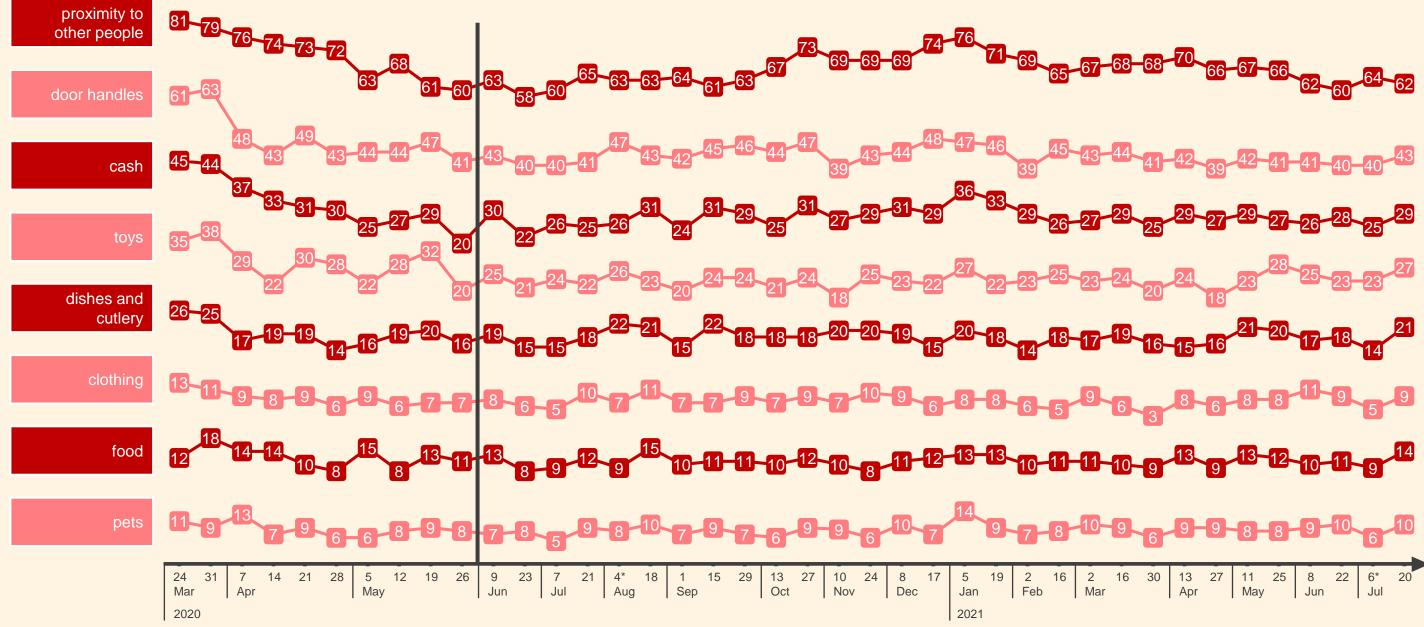
Figures given in percentages Basis Mar-May: 492-514 participants Basis from Jun: 973–1.017 participants

19



Perceived probability of an infection

How high or low do you estimate the probability of being infected with the novel coronavirus via the following paths? (Response scale: 1 'very low' to 5 'very high') – Shown: response category '(very) high' (values 4 + 5)



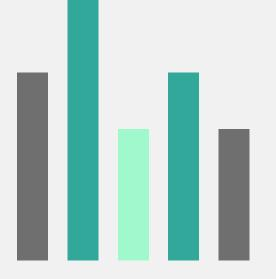
BfR-Corona-Monitor | 20–21 July 2021

20

Figures given in percentages Basis Mar-May: 470-511 participants Basis from Jun: 895–1.030 participants



Age groups

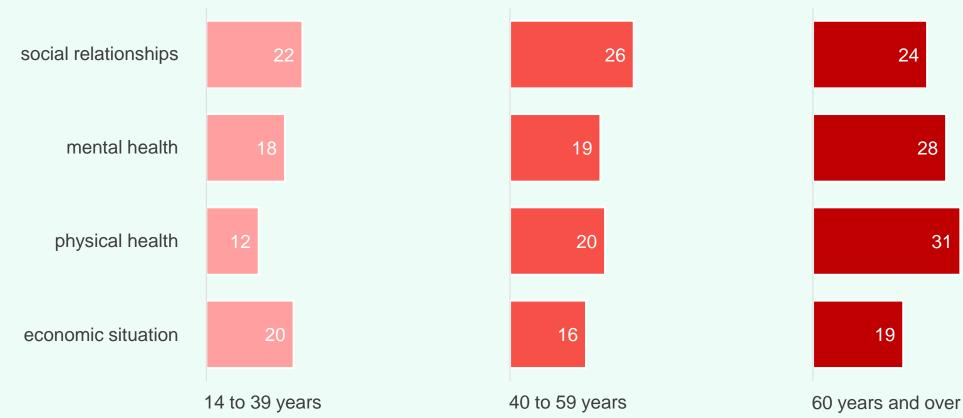


BfR-Corona-Monitor | 20–21 July 2021



Concern about the impact of the novel coronavirus

To what extent are you personally concerned or not concerned about the impact of the novel coronavirus in the following areas of life? (Response scale: 1 'not concerned at all' to 5 'very concerned') – Shown: response category '(very) concerned' (values 4 + 5)



BfR-Corona-Monitor | 20–21 July 2021

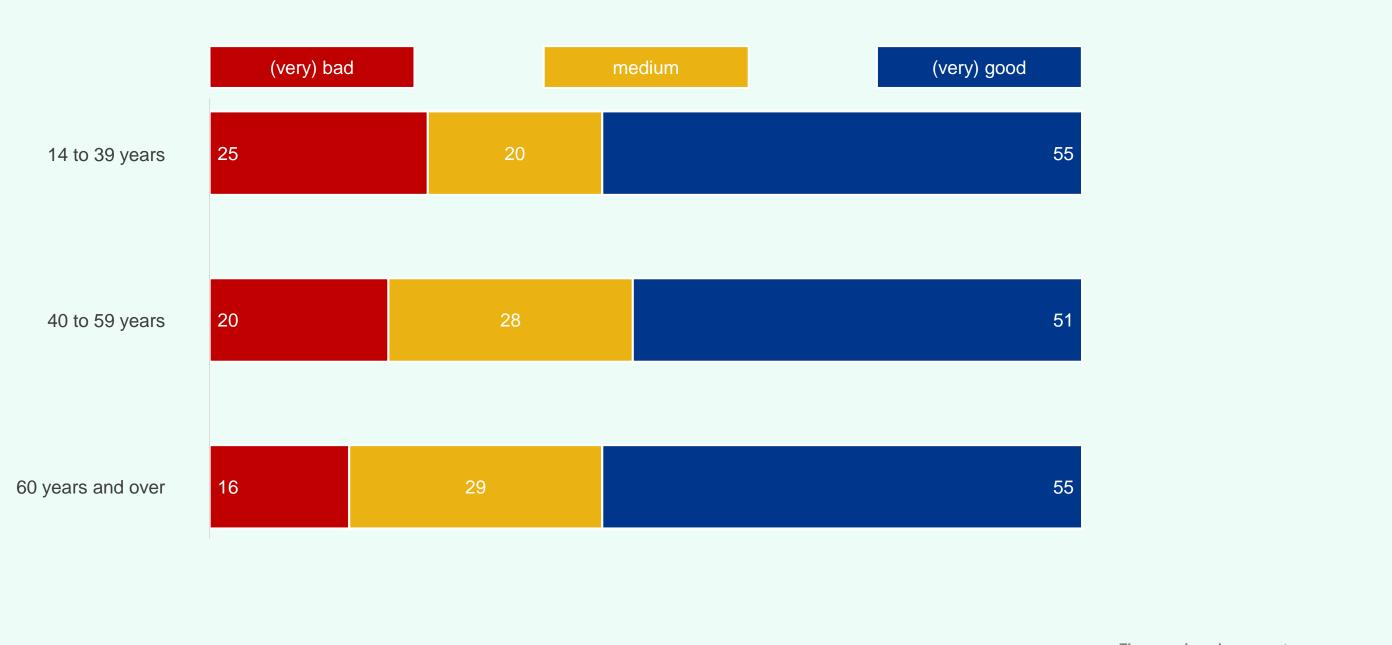
22

Figures given in percentages Basis: 300–352 participants in corresponding age group



Perceived informedness about what is happening

How well or badly do you feel informed about what is happening with the novel coronavirus? (Response scale: 1 'very bad' to 5 'very good')



BfR-Corona-Monitor | 20–21 July 2021

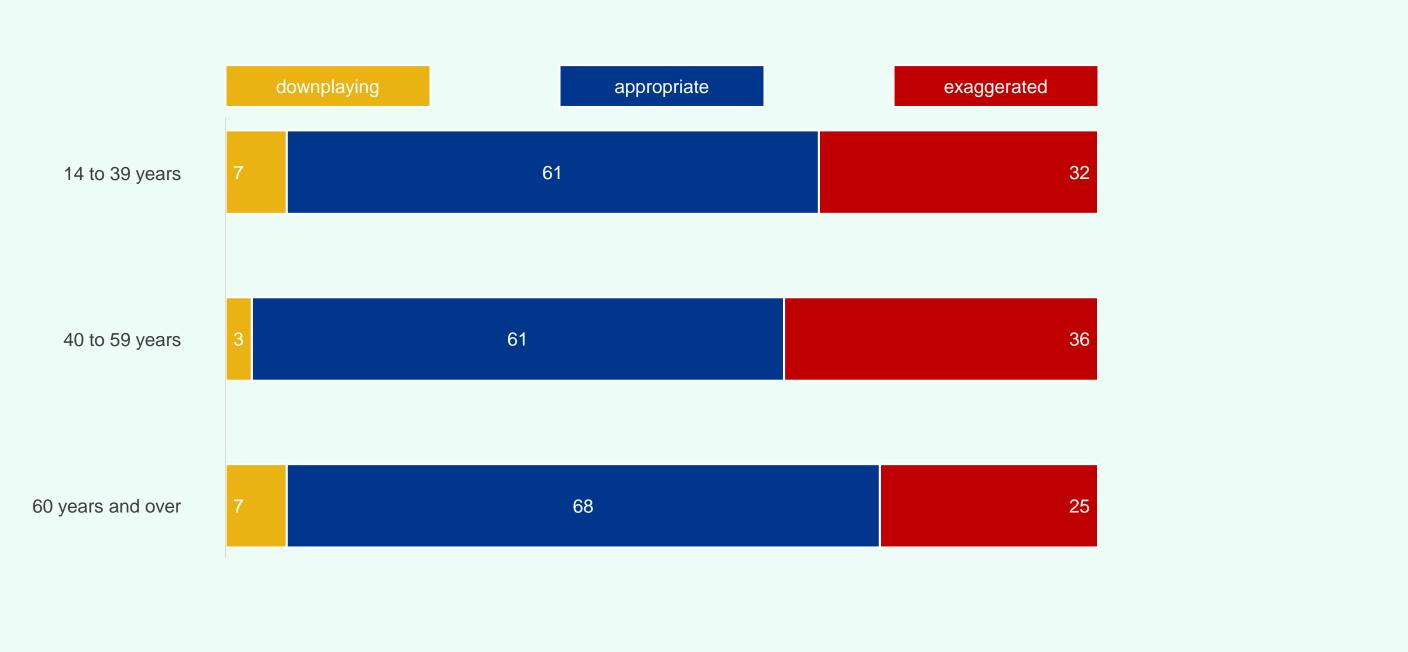
23

Figures given in percentages Basis: 310–347 participants in corresponding age group



Evaluation of media coverage

How do you evaluate the overall media coverage of the novel coronavirus? (Response options: 'downplaying', 'appropriate', 'exaggerated')



BfR-Corona-Monitor | 20–21 July 2021

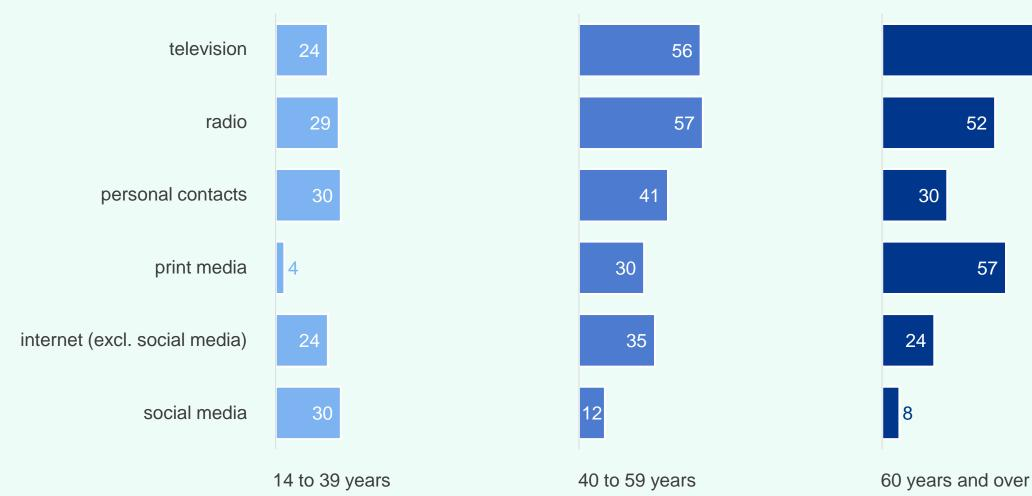
24

Figures given in percentages Basis: 300–339 participants in corresponding age group



Used channels of information

How often do you use the following information channels to inform yourself about what is happening with the novel coronavirus? (Response options: 'daily', 'several times a week', 'once a week', 'less than once a week', 'never') – Shown: response category 'daily'



BfR-Corona-Monitor | 20–21 July 2021

25

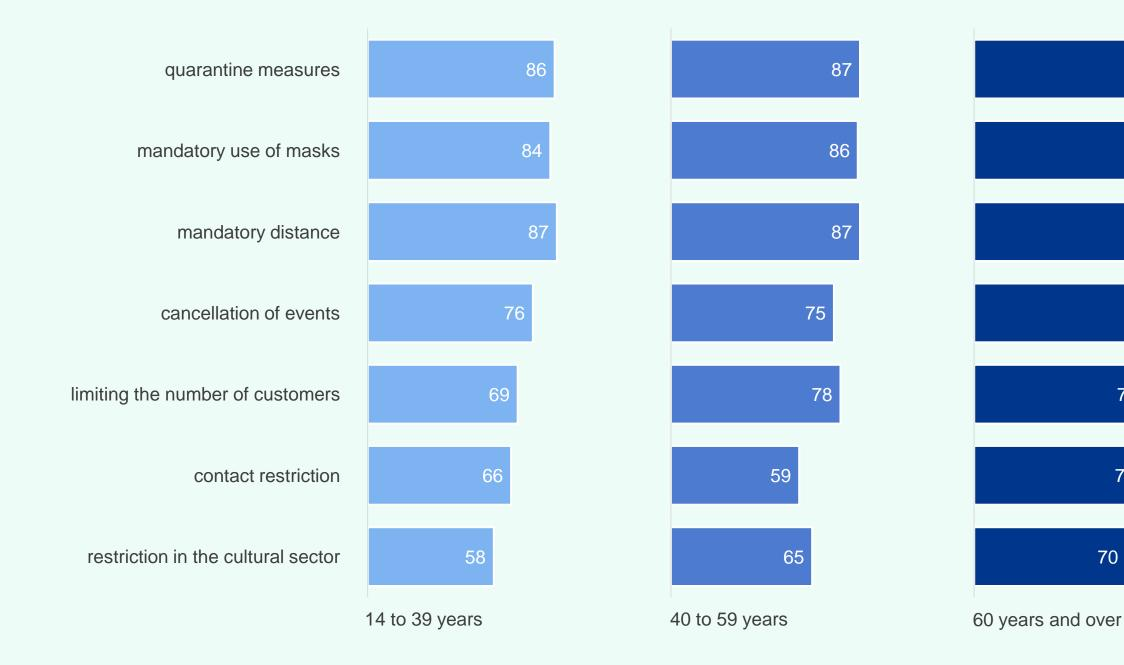


Figures given in percentages Basis: 309–352 participants in corresponding age group




Appropriateness of the measures for containment

How do you evaluate the following measures to contain the spread of the novel coronavirus? (Response options: 'not appropriate', 'appropriate') – Shown: response category 'appropriate'



BfR-Corona-Monitor | 20–21 July 2021

26

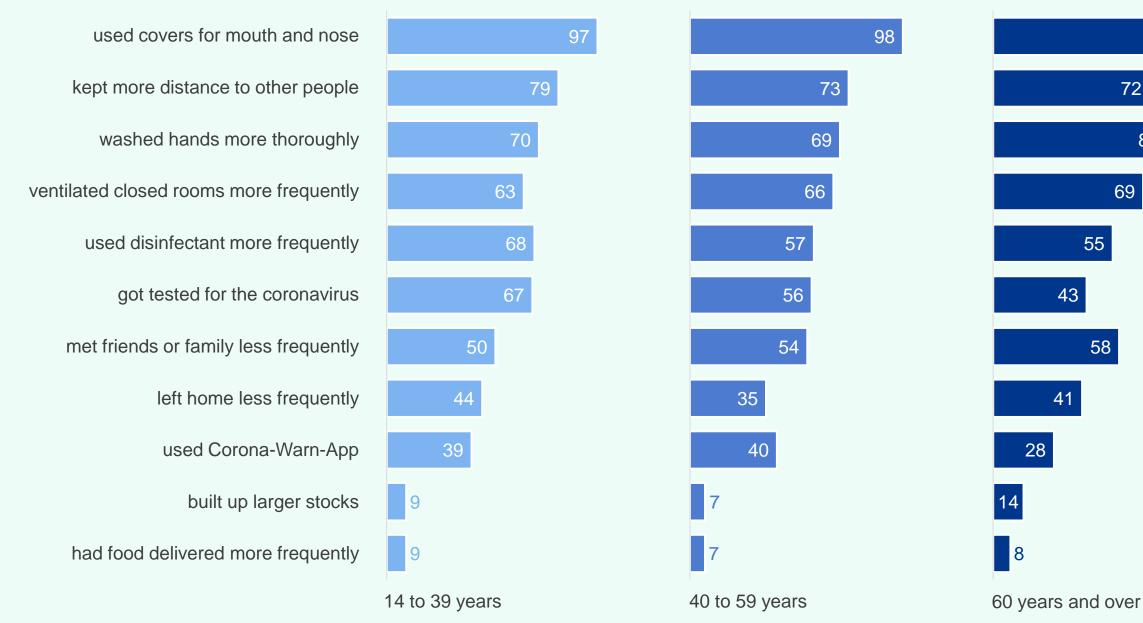


Figures given in percentages Basis: 295–352 participants in corresponding age group




Current protective measures of the participants

Which of the following measures have you taken within the past 2 weeks to protect yourself or others from the novel coronavirus? (multiple selection)



BfR-Corona-Monitor | 20–21 July 2021

27



Figures given in percentages Basis: 312–352 participants in corresponding age group



Perceived controllability of the risk of infection

How sure are you that you can protect yourself from an infection with the novel coronavirus? (Response scale: 1 'not sure at all' to 5 'very sure')



BfR-Corona-Monitor | 20–21 July 2021

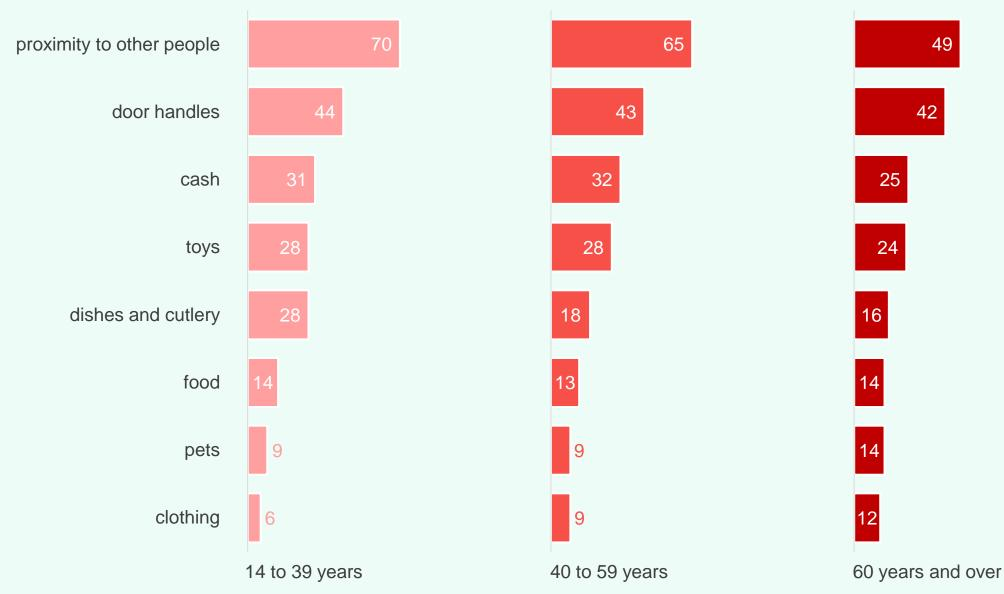
28

Figures given in percentages Basis: 299–350 participants in corresponding age group



Perceived probability of an infection

How high or low do you estimate the probability of being infected with the novel coronavirus via the following paths? (Response scale: 1 'very low' to 5 'very high') – Shown: response category '(very) high' (values 4 + 5)



BfR-Corona-Monitor | 20–21 July 2021

29

Figures given in percentages Basis: 268–351 participants in corresponding age group



Dates and sample sizes of the survey

Survey phase 1 (March – May 2020)

| 24 Mar | 510 participants | 28 Apr | 503 participants |
|--------|------------------|--------|------------------|
| 31 Mar | 500 participants | 05 May | 504 participants |
| 07 Apr | 510 participants | 12 May | 510 participants |
| 14 Apr | 515 participants | 19 May | 509 participants |
| 21 Apr | 505 participants | 26 May | 510 participants |
| | | | |

Survey phase 2 (June – October 2020)

| 09–10 Jun | 1.015 participants | 18–19 Aug | 1.033 participants |
|-----------|--------------------|-----------|--------------------|
| 23–24 Jun | 1.037 participants | 01–02 Sep | 1.013 participants |
| 07–08 Jul | 1.011 participants | 15–16 Sep | 1.026 participants |
| 21–22 Jul | 1.037 participants | 29–30 Sep | 1.012 participants |
| 04–06 Aug | 1.024 participants | 13–14 Oct | 1.015 participants |

Survey phase 3 (October 2020 – March 2021)

| 27-28 Oct | 1.006 participants | 05–06 Jan | 1.017 participants |
|-----------|--------------------|-----------|--------------------|
| 10–11 Nov | 1.009 participants | 19–20 Jan | 1.018 participants |
| 24–25 Nov | 1.018 participants | 02–03 Feb | 1.004 participants |
| 08–09 Dec | 1.004 participants | 16–17 Feb | 997 participants |
| 17–18 Dec | 1.010 participants | 02–03 Mar | 1.014 participants |

Survey phase 4 (from March 2021)

| 16–17 Mar | 1.012 participants | 25–26 May | 1.006 participants |
|-----------|--------------------|------------|--------------------|
| 30–31 Mar | 1.008 participants | 08–09 June | 1.010 participants |
| 13–14 Apr | 1.007 participants | 22–23 June | 1.005 participants |
| 27–28 Apr | 1.024 participants | 06–08 July | 1.002 participants |
| 11–12 May | 1.023 participants | 20–21 July | 1.012 participants |

BfR-Corona-Monitor | 20–21 July 2021

30



How were the data collected?

| Statistical population: | German-speaking population ages 14 years and over in private househed Federal Republic of Germany |
|--------------------------|--|
| Sampling: | Samples drawn at random from land line and mobile telephone numbers include telephone numbers not listed in directories (in line with standard Association of German Market Research Institutes – ADM) |
| Data weighting: | Data was weighted according to gender, education, age, employment, s German federal state to guarantee representativeness |
| Method: | Telephone interview (CATI omnibus survey, Dual Frame) |
| Presentation of results: | All figures given in percentages, rounding differences are possible, only were included (response option 'don't know' was excluded from all analy |
| Conducted by: | Kantar GmbH |

BfR-Corona-Monitor | 20–21 July 2021

31

holds in the

ers which can also rds set by the

size of city and

ly valid responses alyses)



About the BfR

Do nanoparticles promote the occurrence of allergies? Does apple juice contain too much aluminium? The German Federal Institute for Risk Assessment, or BfR for short, is responsible for answering questions on all aspects of the health assessment of foods and feeds, consumer products and chemicals. Through its work, it makes a decisive contribution towards ensuring that food, products and the use of chemicals have become safer in Germany.

The Institute's main tasks comprise the assessment of existing health risks and identification of new ones, the development of recommendations to limit risks and the transparent communication of this process. This work results in the scientific advice given to political decision makers. To help with the strategic alignment of its risk communication, the BfR conducts its own research in the field of risk perception. The Institute is independent in its scientific assessments, research and communication. The BfR belongs to the portfolio of the Federal Ministry of Food and Agriculture (BMEL).



More information at: www.bfr.bund.de/en

COVID-19/coronavirus: > A-Z Index > C > COVID-19/corona

BfR-Corona-Monitor | 20–21 July 2021

Imprint BfR-Corona-Monitor | 20–21 July 2021

Publisher: German Federal Institute for Risk Assessment (BfR) Max-Dohrn-Straße 8–10 10589 Berlin bfr@bfr.bund.de www.bfr.bund.de/en

Photo: mathisworks/GettyImages

Use of the results published here is possible with mention of the source 'BfR-Corona-Monitor | 20–21 July 2021'. This text version is a translation of the original German text, which is the only legally binding version.

German Federal Institute for Risk Assessment

Max-Dohrn-Straße 8–10 10589 Berlin GERMANY

Phone +40 30 18412-0 Fax +49 30 18412-99099 bfr@bfr.bund.de www.bfr.bund.de/en



Bundesinstitut für Risikobewertung